# Pecyn Cyhoeddus



Neuadd Cyngor Ceredigion, Penmorfa, Aberaeron, Ceredigion SA46 0PA <u>ceredigion.gov.uk</u>

Dydd Iau, 25 Tachwedd 2021

Lisa Evans

## **Annwyl Syr / Fadam**

Ysgrifennaf i'ch hysbysu y cynhelir Cyfarfod o Pwyllgor Cydlynu Trosolwg a Chraffu, o bell trwy fideo-gynhadledda, Dydd Mercher, 1 Rhagfyr 2021 am 10.00 am i drafod y materion canlynol:

- 1. Ymddiheuriadau
- 2. Datgelu buddiant personol (gan gynnwys datganiadau chwipio)
  Atgoffir aelodau am eu cyfrifoldeb personol yn datgan unrhyw fudd
  personol a budd sydd yn rhagfarnu yn gysylltiedig â materion a
  gynhwysir yn yr agenda hwn yn unol â darpariaethau Deddf
  Llywodraeth Leol 2000, Cyfansoddiad y Cyngor a Chod Ymddygiad
  Aelodau. Yn ogystal, mae'n rhaid i Aelodau ddatgan unrhyw chwip
  plaid gwaharddedig a roddwyd ar Aelod yng nghyswllt y cyfarfod yn
  ôl Mesur Llywodraeth Leol (Cymru) 2011.
- 3. Diweddariad ar weithredu elfen Dyletswydd economaiddgymdeithasol (DEG) Deddf Cydraddoldeb 2010 yn y broses o wneud penderfyniadau strategol.. (Tudalennau 3 - 6)
- 4. Adroddiad ar Gofnod o Benderfyniadau'r Grwp Rheoli Aur Covid-19 (Tudalennau 7 20)
- 5. Adroddiad Diogelu Grwp Gweithredol Lleol ar y Cyd CYSUR/CWMPAS Chwarter 1 2021/22 (Tudalennau 21 66)
- 6. Adroddiad Blynyddol Trosolwg a Chraffu 2020/2021 (Tudalennau 67 102)
- 7. Hunanwerthuso'r trefniadau craffu (Tudalennau 103 110)
- 8. Cyfarfod Bwrdd Gwasanaethau Cyhoeddus (PSB) Ceredigion a gynhaliwyd ar 17 Medi 2021 a'r Asesiad o Lesiant Lleol Drafft (Tudalennau 111 410)
- 9. Diweddariad gan Gadeiryddion y Pwyllgorau Trosolwg a Chraffu ac ystyried y Blaenraglenni Gwaith drafft (Tudalennau 411 426)

- 10. Cadarnhau Cofnodion Cyfarfod Pwyllgor Trosolwg a Chraffu Cydlynu a gynhaliwyd ar 15 Medi 2021 ac ystyried unrhyw faterion yn codi o'r Cofnodion hynny (Tudalennau 427 432)
- 11. Unrhyw fater arall y penderfyna'r Cadeirydd ei fod er sylw brys y Pwyllgor

Atgoffir yr Aelodau y dylent lofnodi'r Gofrestr Bresenoldeb

Darperir Gwasanaeth Cyfieithu ar y Pryd yn y cyfarfod hwn ac mae croeso i'r sawl a fydd yn bresennol ddefnyddio'r Gymraeg neu'r Saesneg yn y cyfarfod.

Yn gywir

**Miss Lowri Edwards** 

Swyddog Arweiniol Corfforaethol: Gwasanaethau Democrataidd

At: Gadeirydd ac Aelodau Pwyllgor Cydlynu Trosolwg a Chraffu Weddill Aelodau'r Cyngor er gwybodaeth yn unig.

# **Cyngor Sir CEREDIGION County Council**

ADRODDIAD I'R: Pwyllgor Cydlynu Trosolwg a Chraffu

DYDDIAD: 1/12/21

LLEOLIAD: Cynhadledd Fideo

TEITL: Diweddariad ar weithredu elfen Dyletswydd economaidd-

gymdeithasol (DEG) Deddf Cydraddoldeb 2010 yn y broses

o wneud penderfyniadau strategol.

PWRPAS YR ADRODDIAD Diweddaru'r Pwyllgor Cydlynu Trosolwg a Chraffu ar y

datblygiadau hyd yma o weithredu Dyletswydd Economaidd-

Gymdeithasol.

RHESWM PAHAM Y BU I GRAFFU OFYN AM Y WYBODAETH Hysbysu o'r datblygiadau ers dechrau ar broses DEG ar 1/4/21.

### **CEFNDIR:**

- Mae Adran 45 Deddf Cymru 2017 yn dirprwyo pŵer i Weinidogion Cymru i ddechrau ar Ddyletswydd economaidd-gymdeithasol o ran Llywodraeth Cymru.
- Mae hyn yn golygu gweithredu Rhan 1 Adran 1 Deddf Cydraddoldeb 2010.
- Mae'n ofynnol yn ôl Rhan 1 Adran 1 Deddf 2010 i gyrff cyhoeddus penodol pan fyddant yn gwneud penderfyniadau strategol megis 'penderfynu ar flaenoriaethau a gosod amcanion' ystyried sut y gall eu penderfyniadau gynorthwyo i leihau anghysondebau sy'n gysylltiedig ag anfantais economaidd-gymdeithasol.
- Yn gyffredinol mae'n dyletswydd sy'n ymwneud â gofyniad i ymgymryd ag asesiad effaith tlodi.
- Bu i ofynion DEG gychwyn ar 1/4/21.

### Y SEFYLLFA GYFREDOL:

Bu i'r Dyletswydd Economaidd-Gymdeithasol gychwyn ar 1/4/21. Bydd yn angenrheidiol i sicrhau ein bod yn ystyried effaith ar dlodi pan gwneir penderfyniadau strategol er mwyn cydymffurfio â Deddf Cydraddoldeb 2010.

Cwblhawyd y tasgau isod er mwyn codi ymwybyddiaeth a gweithredu DEG yn ein proses o wneud penderfyniadau strategol.

- Mae ein templed a chanllawiau Asesiad Effaith Integredig (AEI) wedi ei ddiwygio i gynnwys Dyletswydd economaidd-gymdeithasol.
- Bellach mae ar y templed AEI dri chwestiwn ar Ddyletswydd economaidd-gymdeithasol.
- Pa dystiolaeth sydd gennych am anfantais economaidd-gymdeithasol ac anghydraddoldebau y canlyniad mewn perthynas â'r cynnig? Disgrifiwch paham fydd ganddo effaith bositif / negyddol neu effaith ddibwys.
- Pa dystiolaeth sydd gennych i gefnogi'r farn yma?
- Pa gamau gallwch eu cymryd i liniaru unrhyw effaith negyddol neu gyfrannu'n well i effaith bositif?
- Mae canllawiau a templed AEI wedi ei ddiweddaru ar Cerinet.
- Caiff pob adroddiad Cabinet ei wirio gan y Swyddog Ymgysylltu a Chydraddoldeb yn ogystal â'r AEI a thrwy hynny a yw'r AEI o safon dderbyniol. Darperir adborth i'r Swyddogion Arweiniol Corfforaethol drwy'r Swyddog Arweiniol Corfforaethol Polisi, Perfformiad ac Amddiffyn y Cyhoedd. Bydd hyn yn cynnwys asesu cynnwys y DEG ac unrhyw AEI. Yn y pen draw bydd y penderfyniad terfynol a'r cyfrifoldeb am AEI o dan y Swyddog Arweiniol Corfforaethol perthnasol.
- Hysbyswyd y Gweithgor Cydraddoldeb Corfforaethol a'u cynnwys yn y gwaith o gychwyn ar y DEG a diwygio ein prosesau AEI.
- Cafwyd cyflwyniad ar DEG gan Weithgor Rheolwyr Corfforaethol ar 28/5/21.
- Cynhaliwyd gweithgor Aelodau ar yr DEG ar 13/10/21.
- Mae ein hyfforddiant Cydraddoldeb a Chydraddoldeb E-ddysgu wedi ei ddiwygio i gynnwys yr DEG.
- Mae gwaith ar y gweill i ddarparu data anfantais economaidd-gymdeithasol er mwyn bod yn sail i gwblhau'r AEI.
- Caiff datblygiadau ar y Dyletswydd economaidd-gymdeithasol eu cynnwys yn Adroddiad Monitro Blynyddol y Cynllun Cydraddoldeb Strategol 2021-22 a chaiff ei gyhoeddi ar ein gwefan corfforaethol.

Oes Asesiad Effaith Integredig Na, adroddiad yw hwn i wedi ei gwblhau? Os nad oes, ddarparu diweddariad ar y

esboniwch pam

gwaith o weithredu DEG. Gwnaed AEI ar gyfer integreiddio'r DEG i'r broses Asesiad Effaith

Integredia.

Crynodeb:

**Hirdymor:** Bydd gweithredu'r DEG o gymorth wrth fynd

i'r afael â thlodi a sicrhau gwell dyfodol yn yr

**LLESIANT** hirdymor.

CENEDLAETHAU'R Integreiddio: DYFODOL

Integreiddiwyd y DEG i'n broses strategol o wneud penderfyniadau drwy ein Offer

Asesiad Effaith Integredig

**Cydweithio:** Mae sgôp i gydweithio gyda phartneriaid er

enghraifft drwy'r Bwrdd Gwasanaethau

Lleol.

**Cynnwys:** Mae cynnwys ac ymgysylltu wedi ei sefydlu

fel rhan o'r broses AEI

**Atal:** Bydd clustnodi effaith ar dlodi o gymorth

wrth nodi camau sy'n leihau neu'n atal

anfantais economaidd-gymdeithasol.

### ARGYMHELLIAD

Dylai Aelodau'r Pwyllgor Craffu gael eu diweddaru ar y gwaith o weithredu DEG.

### RHESWM DROS YR ARGYMHELLIAD:

Diweddaru'r Pwyllgor Craffu ar y datblygiadau o ran gweithredu Dyletswyddau economaiddgymdeithasol. Cychwynnwyd ar y DEG ar 1/4/21 a chaiff y datblygiadau o ran y flwyddyn lawn gyntaf ei hadrodd yn Adroddiad Monitro Blynyddol y cynllun cydraddoldeb strategol 2021-22.

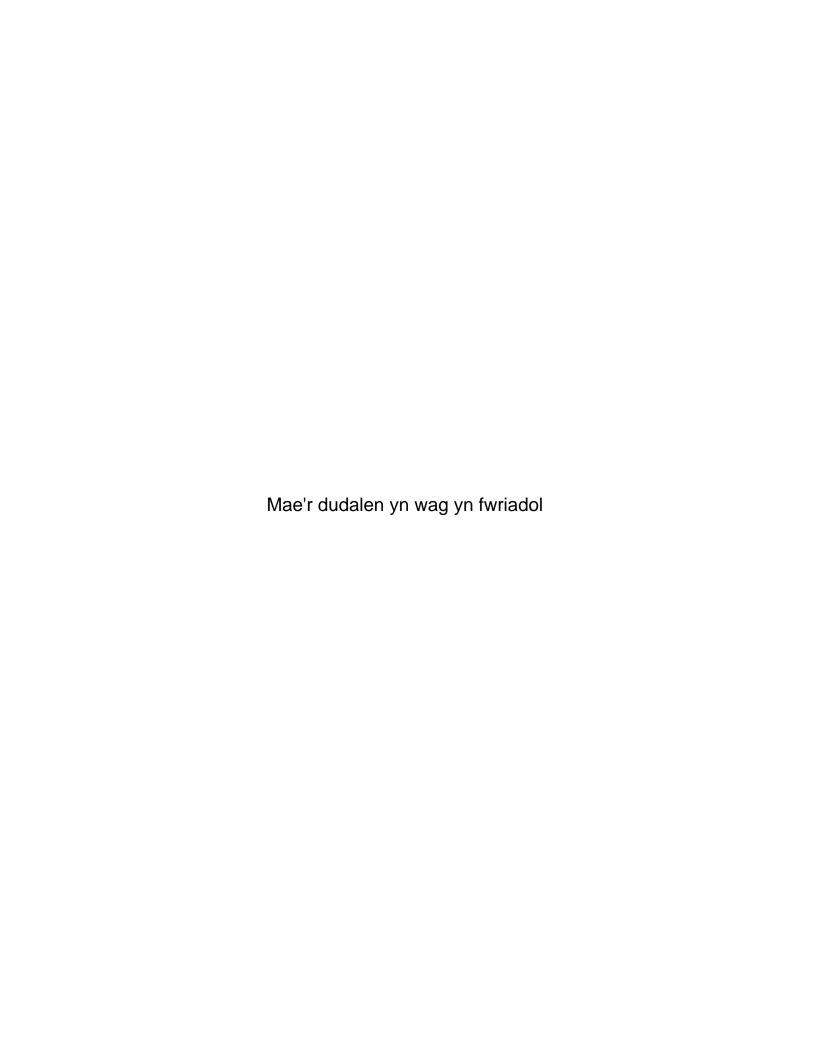
Enw Cyswllt: Michael Smith

**Swydd:** Swyddog Ymgysylltu a Chydraddoldeb.

**Dyddiad yr Adroddiad:** 5/11/21

**Acronymau:** Dyletswydd economaidd-gymdeithasol (DEG)

Asesiad Effaith Integredig



# Eitem Agenda 4

# **Cyngor Sir CEREDIGION**

ADRODDIAD I'R: Pwyllgor Cydlynu Trosolwg a Chraffu

DYDDIAD: 1 Rhagfyr 2021

LLEOLIAD: ZOOM

**TEITL:** Adroddiad ar Gofnod o Benderfyniadau'r Grŵp Rheoli

Aur Covid-19

DIBEN YR ADRODDIAD: Darparu gwybodaeth am benderfyniadau'r Grŵp Arweiniol

Covid-19 ('y Grŵp Rheoli Aur') ar gyfer y cyfarfodydd a

gynhaliwyd rhwng 4 Mai 2021 a 31 Awst 2021

Y RHESWM PAM FOD Y PWYLLGOR CRAFFU WEDI GOFYN AM YR WYBODAETH: Ni ofynnwyd am y wybodaeth

### **CEFNDIR:**

Ar 25 Mawrth 2020, rhoddodd yr Arweinydd bwerau dirprwyedig dros dro i Brif Weithredwr y Cyngor a'r Grŵp Rheoli Aur Arweiniol i wneud penderfyniadau yn ymwneud â dogfen ymateb COVID-19 y Cyngor.

(ar gael ar: <a href="https://www.ceredigion.gov.uk/preswyliwr/coronafeirws-covid-19/llywodraethiant/">https://www.ceredigion.gov.uk/preswyliwr/coronafeirws-covid-19/llywodraethiant/</a>). Mae'r pwerau hynny bellach wedi dod i ben.

Cyhoeddwyd y Cofnod o Benderfyniadau am y tro cyntaf ar wefan y Cyngor ar 5 Tachwedd 2020 (ar gyfer penderfyniadau a wnaed hyd at 30 Medi 2020).

Cyflwynwyd adroddiadau ar y Cofnod o Benderfyniadau i'r Pwyllgor Cydlynu Trosolwg a Chraffu ar 20 Ionawr 2021 ac 16 Mehefin 2021.

(gweler yr adroddiadau ar

http://www.ceredigion.gov.uk/cpdl/Democratic Services Meetings Public/Coord%20agenda %20pack%20200121%20FINAL%20Welsh.%20v2pdf.pdf ac ar

https://council.ceredigion.gov.uk/ieListDocuments.aspx?Cld=143&Mld=195&Ver=4&LLL=0)

### Y SEFYLLFA BRESENNOL

Mae'r Cofnod Penderfyniadau ar gyfer penderfyniadau a wnaed yn ystod cyfarfodydd y Grŵp Rheoli Aur rhwng 4 Mai 2021 a 31 Awst 2021 bellach wedi'i baratoi (gweler **Atodiad 1** ynghlwm). Cyhoeddir y Cofnod o Benderfyniadau ar gyfer penderfyniadau hyd at ac yn

cynnwys 31 Awst 2021 ar wefan y Cyngor (ar https://www.ceredigion.gov.uk/preswyliwr/coronafeirws-covid-19/llywodraethiant/).

A oes Asesiad Effaith Integredig wedi'i gwblhau? Na Os na, nodwch pam

**Crynodeb:** Darperir yr adroddiad hwn er gwybodaeth ac nid yw'n cynrychioli unrhyw newid mewn polisi neu strategaeth.

**Hirdymor:** Mae'r Cofnod Penderfyniadau yn gofnod o'r

penderfyniadau a wnaed gan y Grŵp Rheoli Aur gyda'r nod o gydbwyso angen yn y tymor byr â chynllunio yn y tymor hir ar gyfer

y dyfodol yn sgil y pandemig.

LLESIANT CENEDLAETHAU'R DYFODOL: Integreiddio: Mae'r Cofnod Penderfyniadau yn gofnod o'r

penderfyniadau a wnaed gan y Grŵp Rheoli Aur gyda'r nod o gael effaith gadarnhaol ar bobl, yr economi, yr amgylchedd a diwylliant a cheisio cynnig budd i'r tri ohonynt yn sgil y

pandemig.

**Cydweithio:** Mae'r Cofnod Penderfyniadau yn cyfeirio at

y penderfyniadau a wnaed gan y Grŵp Rheoli Aur wrth gydweithio â phartneriaid

eraill i gyflenwi.

**Cynnwys:** Mae'r Cofnod Penderfyniadau yn cyfeirio at

benderfyniadau sy'n cynnwys y rhai sydd â budd ac sy'n ceisio eu barn, ac yn ymgorffori dulliau ymgynghori ac ymgysylltu â

rhanddeiliaid.

**Atal:** Mae'r Cofnod Penderfyniadau yn cyfeirio at

y penderfyniadau a wnaed gan y Grŵp Rheoli Aur lle defnyddir adnoddau i atal neu reoli problemau oherwydd y pandemig

parhaus.

**ARGYMHELLIAD:** Nodi cynnwys Cofnod o Benderfyniadau Cyfarfodydd Grŵp Arweiniol Covid-19 y Grŵp Rheoli Aur (**Atodiad 1**).

Y RHESWM DROS YR ARGYMHELLIAD: Monitro dull llywodraethu trefniadau gwneud penderfyniadau addasedig y Cyngor

Enw Cyswllt: Elin Prysor


Swydd: Swyddog Arweiniol Corfforaethol: Gwasanaethau Cyfreithiol a

Llywodraethu (a Swyddog Monitro)

**Dyddiad yr Adroddiad:** 7 Medi 2021 **Acronymau:** Amherthnasol

**Atodiadau:** Atodiad 1 – Cofnod o Benderfyniadau'r Grŵp Rheoli Aur

(penderfyniadau rhwng 4 Mai 2021 a 31 Awst 2021)



# Atodiad 1

		fyniadau'r Grŵp Rheoli Aur – Penderfyniadau a wnaed mewn nhaliwyd rhwng 4 Mai 2021 a 31 Awst 2021
208	3,	Cymeradwyo i'r trefniadau ar gyfer Cam 1 o Gynllun Addasu Porth Cynnal gael eu rhoi ar waith ar unwaith.
	_	Y gallai'r trefniadau ar gyfer cynlluniau chwarae'r haf, fel y nodir yng Ngham 2 Cynllun Addasu Porth Cynnal, ddechrau, gan baratoi cynigion manylach ar gyfer 20 Mai.
	04.05.21	Gwrthod y cais i ddefnyddio traethau'r Cyngor ar gyfer Clwb Padlfyrddio tan 28 Mai yn unol â cheisiadau blaenorol i ddefnyddio tir y Cyngor ar gyfer gweithgareddau chwaraeon.
209		Cytuno â'r argymhelliad y dylai Stryd y Farchnad, Aberystwyth aros ar gau 24/7 trwy gydol yr haf.
		Cytuno â'r gwelliant arfaethedig (Cam 2b) i Barth Diogel Aberteifi rhwng y Stryd Fawr a Phendre.
	21	Y byddai'r Parthau Diogel ar waith yn ystod yr haf, waeth beth yw Lefel Rhybudd Llywodraeth Cymru, er mwyn rhoi lle i'r nifer uwch o ymwelwyr yn nhrefi Ceredigion gynnal pellter cymdeithasol.
	11.05.21	Cymeradwyo'r cais i gynnal Cloddiad Archeolegol ym Mhendinas ym mis Awst 2021 ar yr amod nad oes cynnydd sylweddol yn nifer yr achosion o Covid-19 bryd hynny.
210		Cytuno ar y cynigion ym mhapur sesiwn holi ac ateb Arolygiaeth Gofal Cymru/lechyd Cyhoeddus Cymru ar ymweld â Chartrefi Gofal i Oedolion, a oedd yn amlinellu dull graddol Ceredigion o wella trefniadau ymweld mewn Cartrefi Gofal mewn ymateb i ganllawiau Llywodraeth Cymru a fyddai'n cael eu cyhoeddi ar 14 Mai 2021.  Cymeradwyo'r cais i waith ddechrau gyda'r archwiliadau
		amgylcheddol ym mhob lleoliad i lywio'r gwaith cynllunio ar gyfer gwell trefniadau ymweld.  Cefnogi cyflwyno ymweliadau yn yr awyr agored yn gynharach, cyn
		7 Mehefin, a'r posibilrwydd o dripiau byr i breswylwyr Cartrefi Gofal.  Ailgyflwyno gwasanaethau torri glaswellt ar gyfer Cartrefi Gofal ar
		unwaith.  Dosbarthu holiadur i deuluoedd preswylwyr i weld beth fyddai eu dewisiadau ar gyfer trefniadau ymweld drwy'r cyfnod ailaddasu er mwyn helpu gyda chynllunio.
		Cynorthwyo Gwasanaeth Tân ac Achub Canolbarth a Gorllewin Cymru gyda'u cais i wneud Ffordd y Gaer, Aberaeron yn hygyrch y ddwy ffordd hyd at faes parcio'r Cyngor er mwyn gallu gadael yr orsaf a mynd at y gefnffordd yn gyflymach.
		Cymeradwyo'r camau ychwanegol sydd wedi'u cynnwys yng Ngham 2 fel yr amlygwyd yn y Cynllun Addasu wrth Symud tuag at Adferiad ar gyfer Ysgolion a Diwylliant.
		Y gellid gweithredu Cam 2 Cynllun Addasu wrth Symud tuag at Adferiad Ysgolion a Diwylliant o 7 Mehefin 2021.
		Y dylid symud y camau gweithredu sy'n ymwneud â Natur ac Ymddygiad i Gam 1 a'u gweithredu o ddydd Llun 17 Mai 2021.
	7	Cymeradwyo Cynllun Addasu wrth Symud tuag at Adferiad y Gwasanaeth Llyfrgelloedd.  Cymeradwyo'r newid i agor Canolfannau Hamdden / Ystafelloedd
	13.05.21	Ffitrwydd / Pwll Nofio Llanbedr Pont Steffan ac Aberaeron yn raddol

		a gontypiod i Lafal Dhybudd 2 yn dad i rym a'r arfraddau iael rarbaua
		o ganlyniad i Lefel Rhybudd 2 yn dod i rym a'r cyfraddau isel parhaus o Covid-19 yn y Sir ac yn Genedlaethol.
		O OOVIGETS YITY OIL AC YIT OELIGUIAGUIOL
244		Conjetáuly egia i hundugaly guraith a georgiu adaeddau adduga a llag
211		Caniatáu'r cais i hwyluso'r gwaith o gasglu adnoddau addysg a lles o
		Theatr Felinfach i'w dosbarthu i bob un o'r lleoliadau nas cynhelir
		ledled y sir.
		Cymeradwyo Cam 1 Cynllun Addasu wrth Symud tuag at Adferiad
		Priffyrdd a Gwasanaethau Amgylcheddol.
		Y dylid symud gwasanaethau Parcio o Gam 3 i Gam 2.
		Cymeradwyo, mewn egwyddor, Cam 2 Cynllun Addasu wrth Symud
		tuag at Adferiad Priffyrdd a Gwasanaethau Amgylcheddol ar y
		ddealltwriaeth ei fod yn cael ei ddwyn gerbron y Grŵp Rheoli Aur
		wythnos cyn ei weithredu er mwyn ei gymeradwyo'n derfynol.  Cymeradwyo Cam 1 Cynllun Addasu wrth Symud tuag at Adferiad y
		Gwasanaethau Cynllunio.
		Y dylai Cam 2 Cynllun Addasu wrth Symud tuag at Adferiad y
		Gwasanaethau Cynllunio ddod yn ôl gerbron y Grŵp Rheoli Aur yr
		wythnos nesaf i'w ystyried.
		Cymeradwyo Cam 1 Cynllun Addasu wrth Symud tuag at Adferiad
		Twf a Menter, ac eithrio'r gweithgareddau gwirfoddol a'r rhaglenni
		gwaith ar gyfer hawliau tramwy cyhoeddus.
		Y dylai Cam 2 Cynllun Addasu wrth Symud tuag at Adferiad Twf a
		Menter ddod yn ôl gerbron y Grŵp Rheoli Aur yr wythnos nesaf i'w
		ystyried.
		Cymeradwyo Cam 1 Cynllun Addasu wrth Symud tuag at Adferiad
		Amgueddfa Ceredigion.
		Y dylai Cam 2 Cynllun Addasu wrth Symud tuag at Adferiad
		Amgueddfa Ceredigion ddod yn ôl gerbron y Grŵp Rheoli Aur yr
		wythnos nesaf i'w ystyried.
		Cymeradwyo, mewn egwyddor, Cynllun Addasu wrth Symud tuag at Adferiad yr Archifdy yn amodol ar y Grŵp Rheoli Aur yn ei
		gymeradwyo yr wythnos nesaf.
		Cymeradwyo'r cais i gynnal gwasanaeth angladd y tu allan i orsaf yr
		RNLI yn Aberystwyth.
		Cymeradwyo cais ffilmio, gan fod y dyddiadau arfaethedig bellach yn
		cyd-fynd â bod yn Haen 2.
		Diystyru Opsiwn 1 - Gwneud dim; ac Opsiwn 3 - Gohirio'r contract
		adeiladu; ar gyfer Canolfan Brechu Torfol Aberteifi.
		Y dylid archwilio Opsiwn 4 – Adleoli'r Canolfan Brechu Torfol –
		ymhellach ac y dylid ystyried pob opsiwn posib ar gyfer cyfleuster yn
		gyntaf cyn cael unrhyw drafodaeth bellach ar Opsiwn 2 - Cadw'r
		Ganolfan Brechu Torfol, parhau â'r Contract Adeiladu ac adeiladu
	21	maes parcio dros dro.
	)5.;	Ymuno â Chyngor Sir Gâr a Chyngor Sir Penfro o ran gofyn am brawf PCR negyddol o fewn 48 awr (yn hytrach na 24 awr) i bobl gael eu
	18.05.21	rhyddhau o'r ysbyty i Gartrefi Gofal.
212	_	Cymeradwyo mapiau'r Parthau Diogel ar gyfer y Borth ac Aberaeron.
- · <b>-</b>		Y dylai'r trefniant i gau ffyrdd ym Mharthau Diogel Aberystwyth ac
		Aberteifi gael ei roi ar waith o 28 Mai 2021 tan 7 Mehefin 2021 ac o
		2 Gorffennaf 2021 tan ddiwedd mis Medi 2021 (ac eithrio ar ddydd
	21	Sul).
	25.05.21	Y dylai'r trefniant i gau ffyrdd ym Mharth Diogel Ceinewydd gael ei roi
	25.0	ar waith o 28 Mai 2021 tan ddiwedd mis Medi 2021.
L		

	ı	
		Cymeradwyo Cam 1 Cynllun Addasu wrth Symud tuag at Adferiad gwasanaeth CERED (Menter laith Ceredigion).  Y gall yr elfennau sydd wedi'u cynnwys yng Ngham 2 Cynllun Addasu wrth Symud tuag at Adferiad Porth Cynnal, nad ydynt yn ddibynnol ar ofod swyddfa, ddechrau o 28 Mai 2021.  Cymeradwyo'r Cynllun Addasu wrth Symud tuag at Adferiad ar gyfer y Gwasanaeth Pobl a Threfniadaeth.  Cymeradwyo'r diwygiad arfaethedig i'r Cynllun Addasu wrth Symud tuag at Adferiad 'Gofal Preswyl – Apwyntiadau Cleifion Allanol i Breswylwyr / Derbyniadau Brys' sy'n ymwneud ag ynysu.  Cymeradwyo'r Cynllun Addasu wrth Symud tuag at Adferiad ar gyfer
		elfennau TGCh a Rheoli Gwybodaeth y gwasanaeth Cyswllt Cwsmeriaid, yn amodol ar yr addasiadau a awgrymir fel y trafodwyd gan y Grŵp Rheoli Aur.  Y gallai uchafswm o 21 aelod o Staff gael mynediad i Ganolfan
		Rheidol ar unrhyw adeg, ac y byddai hyn yn parhau i gael ei reoli gan Reolwr Corfforaethol y Gwasanaethau Eiddo.
		Cymeradwyo Dogfen Penderfyniadau'r Grŵp Rheoli Aur ar gyfer y cyfnod rhwng 2 Mawrth 2021 a 29 Ebrill 2021.
		Cymeradwyo cais ffilmio.
		Nad yw cymeradwyaeth ar gyfer ceisiadau ffilmio angen dod gerbron y Grŵp Rheoli Aur yn ystod Lefel Rhybudd 2 neu Lefel Rhybudd 1.
		Cymeradwyo cais ffilmio.
		Cymeradwyo cais ffilmio.
		Cymeradwyo'r broses arfaethedig a gyflwynwyd ar gyfer gweinyddu Taliadau Cydnabod Gweithwyr Gofal Cymdeithasol i weithwyr Cyngor Sir Ceredigion, gan gydnabod y gallai'r meini prawf a
		bennwyd gan Lywodraeth Cymru fod wedi cynnwys carfan ehangach o staff.
		Cymeradwyo cynnig y Panel i gytuno ar y cais am ryddhad Treth y Cyngor am gyfnod o 5 mis oherwydd yr anallu i ddod o hyd i denant yn ystod cyfyngiadau Covid-19.
213		Cymeradwyo'r Cynllun Addasu wrth Symud tuag at Adferiad ar gyfer Polisi, Perfformiad a Diogelu'r Cyhoedd, yn amodol ar y diwygiad y
		byddai 2 Swyddog dynodedig yn cael mynediad i Neuadd y Sir ddau ddiwrnod yr wythnos i hwyluso'r gwaith o gasglu a chyflenwi offer.
		Y byddai Y Gwndwn yn cael ei gadw fel cyfleuster corfforaethol ar gyfer y misoedd nesaf.
		Cymeradwyo'r Cynllun Addasu wrth Symud tuag at Adferiad ar gyfer Theatr Felinfach, yn amodol ar y diwygiad na fydd Y Gwyndwn yn cael ei ddefnyddio ar gyfer unrhyw weithgareddau.
		Cymeradwyo'r Cynllun Addasu wrth Symud tuag at Adferiad ar gyfer y Gwasanaethau Democrataidd.
		Cymeradwyo'r Cynllun Addasu wrth Symud tuag at Adferiad ar gyfer y Gwasanaeth Cwnsela mewn Ysgolion.
		Y gellid defnyddio Ystafell Afallon, Felinfach ar gyfer hyfforddiant cynefino'r Gwasanaeth Porth ar gyfer 2 weithiwr newydd.
	27.05.21	Y gellid defnyddio Ystafell Afallon, Felinfach ar gyfer gweithdy Rhaglen Gydol Oes a Lles ar gyfer hyd at 6 Swyddog ar 14 ac 18 Mehefin 2021.
	27.	Y gellid cynnal profiad gwaith o gartref.

	1	Collei 4 Cunyddon TOOb diweededin and mwy died i Den ( )
		Gallai 1 Swyddog TGCh dynodedig gael mynediad i Benmorfa i gasglu gliniaduron a mynd â nhw i Ganolfan Rheidol ar gyfer gwaith cynnal a chadw.
214	08.06.21	Y gellid cynnwys Parc Netpool, Aberteifi yng Ngham 2 Cynllun Addasu wrth Symud tuag at Adferiad Porth Cymorth Cynnar er mwyn i'r gymuned ddefnyddio cyfleusterau awyr agored sy'n eiddo i'r
	.8	Cyngor.
215		Cyfeirio'r cais i gydsynio i Reidiau ar gefn Asyn ar Bromenâd Aberystwyth i'r Grŵp Gweithgareddau a Digwyddiadau a sefydlwyd o dan Eitem 8 o'r Agenda.
		Cymeradwyo'r trefniadau y cytunwyd arnynt gan Gyngor Sir Ceredigion a Phrifysgol Aberystwyth i ddefnyddio pwll nofio Prifysgol Aberystwyth tra bod pyllau nofio Plascrug a Llanbedr Pont Steffan ar gau oherwydd problemau mecanyddol, ar yr amod y cynhelir adolygiad treigl o'r trefniadau o ganlyniad i bryderon ynglŷn â'r amrywiolyn Delta.
		Cymeradwyo'r cynnig i sefydlu grŵp pwynt cyswllt i ystyried ceisiadau Gweithgareddau a Digwyddiadau i ddechrau.
		Bod y ceisiadau presennol yn ymwneud â Reidiau ar gefn Asyn ar Bromenâd Aberystwyth, digwyddiad Ras am Fywyd, ac ailagor y Farchnad Ffermwyr yn cael eu cyfeirio at y Grŵp Gweithgareddau a Digwyddiadau fel peilot ac yn dod yn ôl gerbron y Grŵp Rheoli Aur gyda barn.
		Cyfeirio'r cynnig i ailddechrau Marchnad Ffermwyr Aberystwyth ar
		hen safle Gorsaf Fysiau Arriva ar Goedlan y Parc i'r Grŵp
	_	Gweithgareddau a Digwyddiadau a sefydlwyd o dan Eitem 8 o'r Agenda.
	10.06.21	Cymeradwyo'r cynigion a wnaed ynghylch symud ffeiliau o Felinfach, yn ogystal â mynediad i staff i gasglu eiddo personol a chasglu offer Hywel Dda.
216		Gwrthod y cais am raglen reolaidd o gyfarfodydd wyneb yn wyneb ar gyfer gwaith Cynnydd a Datblygu'r Gwasanaeth Porth yng nghyswllt y Grant Cymorth Tai, fodd bynnag, nodwyd y gellid gwneud ceisiadau pellach pe bai esboniad clir ynglŷn â pham fod angen cyfarfod ar gyfer tasg benodol na ellid ei gwneud yn rhithiol.
		Bod y cais am le ychwanegol i'r Gwasanaeth Cofrestru yng Nghanolfan Rheidol (ar gyfer cau Cofrestrau Priodasau Eglwys) yn cael ei ddwyn yn ôl gerbron y Grŵp Rheoli Aur ddechrau mis Gorffennaf 2021 i'w ystyried ymhellach.
	15.06.21	Y gallai'r gwaith comisiynu ar gyfer Archwiliadau Cynnal a Chadw Ataliol Annibynnol ddechrau, ac y byddai'r Grŵp Rheoli Aur yn adolygu ymweliad yr arolygwyr cyn y dyddiad arfaethedig yn sgil y cynnydd yn Amrywiolyn Delta Covid-19.
217		Cymeradwyo Cam 1 Cynllun Addasu wrth Symud tuag at Adferiad y Gwasanaeth Maethu, ar yr amod ei fod yn cael ei ddatblygu'n ofalus gan barhau i adolygu'r darlun cenedlaethol o ran Amrywiolyn Delta
	17.06.21	Covid-19.  Cynnig gwrandawiad rhithiol yn ystod yr wythnosau nesaf, neu aros tan fis Medi/pan nad yw'r Amrywiolyn Delta Covid-19 mor gyffredin ag y mae ar hyn o bryd ar gyfer gwrandawiad wyneb yn wyneb.
218	22.06.21	Nad yw'r Cyngor mewn sefyllfa ar hyn o bryd i gefnogi arosiadau preswyl Ysgolion Cynradd rhwng nawr a diwedd tymor yr haf oherwydd y niferoedd cynyddol o achosion positif. Adolygiad pellach i'w gynnal ym mis Medi 2021.
	10	Trw gymrai ym mis ivieur 2021.

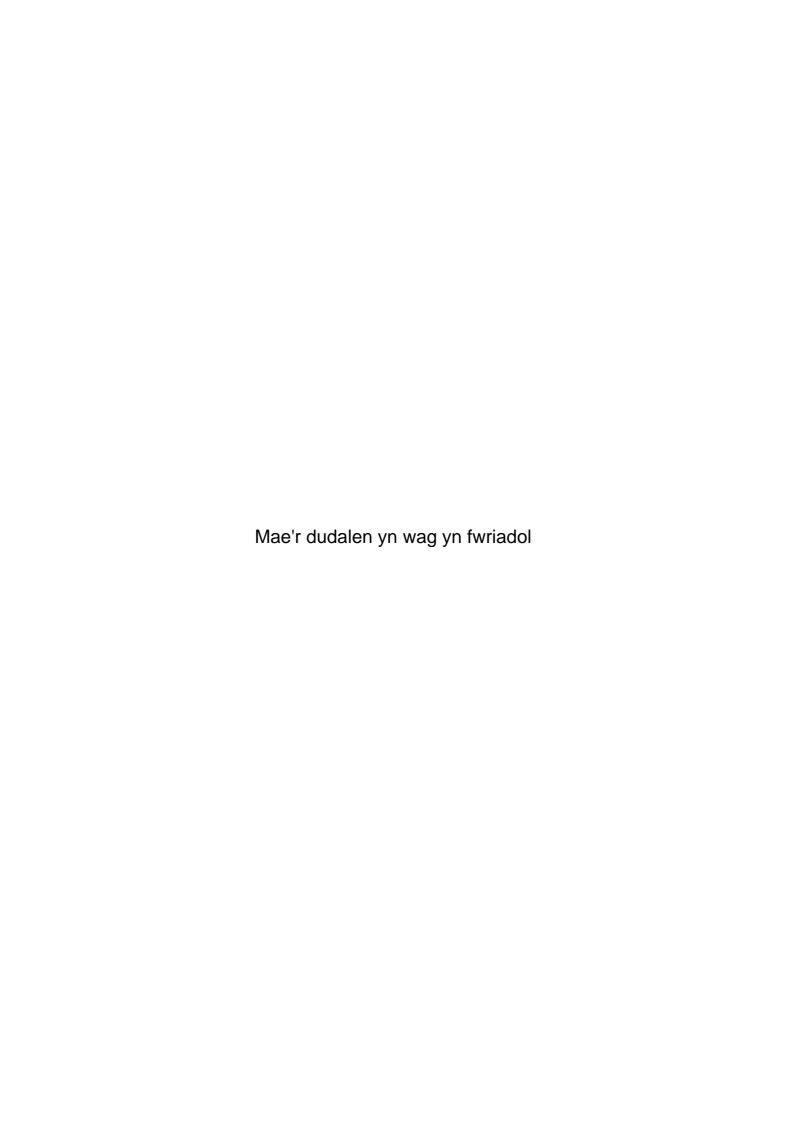
	_	
		Y gall yr ymweliadau a'r arolygiadau a gynhelir gan Swyddogion Safonau Tai a'r Swyddog Safonau Tai ac Effeithlonrwydd Ynni ailddechrau ar sail blaenoriaeth a pha mor hanfodol ydynt, gydag asesiadau risg llawn yn cael eu cynnal a'r Cyfarpar Diogelu Personol priodol yn cael ei wisgo.  Cytuno ar yr ymweliadau trosglwyddo arfaethedig ar gyfer disgyblion Canolfan y Môr a'u rhieni i Ganolfan Felinfach i baratoi ar gyfer eu hadleoli i'r safle ym mis Medi 2021.  Bwrw ymlaen ag Opsiwn 3 ar gyfer digwyddiad beicio 'Tour of Britain'
		ar 8 Medi 2021 (dim gwylwyr yn y man cychwyn yn Aberaeron) am y tro ac adolygu'r sefyllfa ymhen ychydig wythnosau.
219		Caniatáu gwaith atgyweirio a gwaith cynnal a chadw rheolaidd i ailddechrau ar ysgolion ac adeiladau'r Cyngor, ar yr amod bod gweithgareddau wedi'u cynllunio'n briodol a bod camau lliniaru Covid-19 ar waith. Bydd angen rhybudd ymlaen llaw am unrhyw waith sydd wedi'i gynllunio yng Nghanolfan Rheidol.  Caniatáu i Gontractwr y Cyngor gael mynediad i'r Gorsafoedd Trosglwyddo Gwastraff yng Nglanyrafon a Llanbedr Pont Steffan, ar yr amod bod Swyddogion y Contractwr yn cyflwyno prawf Llif Ochrol negyddol cyn eu hymweliad.
	6.21	Y dylai cynrychiolydd o'r Tîm Cyfathrebu eistedd ar y Grŵp Gweithgareddau a Digwyddiadau. Y dylai Rheolwr y Ganolfan Cyfarpar Diogelu Personol (PPE)
	24.06.21	Corfforaethol wneud a gweithredu cyfrifiad ynghylch faint o stoc wrth gefn o PPE y mae'n ofynnol i'r Cyngor ei gynnal.
220		Y gallai penderfyniadau ar geisiadau am Drwydded Perfformiad Plant gael eu gwneud ar lefel Gwasanaeth tra bod mesurau Haen 1 ar waith, ond y byddai'n rhaid i'r swyddogaeth hon ddod yn ôl gerbron y Grŵp Rheoli Aur os daw mesurau Haen 2 yn ôl i rym.  Cymeradwyo'r cais i swyddog dynodedig gael mynediad i Benmorfa un bore yr wythnos i baratoi gweithredoedd i'w sganio er mwyn gallu
	29.06.21	parhau i weithio'n ddi-bapur.  Caniatáu i aelod o'r tîm gwastraff fynychu hyfforddiant HGV yn Abertawe.
221		Dylai'r Staff hynny sydd wedi gweithio yn y Gwasanaeth Profi, Olrhain a Diogelu, ond sydd bellach wedi dychwelyd i'w swyddi arferol, gynorthwyo gyda gwaith Profi, Olrhain a Diogelu eto i helpu yn ystod y drydedd don ddisgwyliedig.
		Darparu safle ysgol i'r Bwrdd lechyd yn rhad ac am ddim, ond bydd angen i'r Bwrdd lechyd dalu costau cyfleustodau.
		Tacluso y tu allan i safle'r Ysgol uchod, fodd bynnag, bydd angen i'r Bwrdd Iechyd roi gwybod i'r Cyngor pa ofynion eraill y mae angen eu rhoi ar waith cyn ei defnyddio fel Canolfan Brechu Torfol.
		Cytunwyd bod angen cytundeb ysgrifenedig ffurfiol rhwng y Cyngor a'r Bwrdd Iechyd i ddefnyddio Ysgol fel Canolfan Brechu Torfol.
	_	Eu bod o blaid adolygu ac ailysgrifennu canllawiau lleol y Cyngor ynghylch rhyddhau cleifion o'r ysbyty, a oedd wedi profi'n bositif am Covid-19, i leoliadau Cartrefi Gofal, gyda'r nod o sicrhau bod y Canllawiau yn cyd-fynd â chanllawiau diweddaraf lechyd Cyhoeddus Cymru.
	01.07.21	Cyn i'r model newydd a grybwyllwyd uchod gael ei roi ar waith, dylid gwahodd cynrychiolydd o lechyd Cyhoeddus Cymru i'r fforwm Darparwyr Cartrefi Gofal i roi sicrwydd i'r Staff bod y penderfyniad

	ı	T
		wedi'i wneud yn seiliedig ar dystiolaeth a ddarparwyd i aelodau'r Tîm Rheoli Digwyddiadau ac yn cael ei gefnogi gan ymchwil sylweddol.
		Cytuno ar y dyddiad cychwyn arfaethedig diwygiedig, sef 2 Awst 2021, ar gyfer Cam 2 Cynllun Addasu wrth Symud tuag at Adferiad Amgueddfa Ceredigion.
		Cytuno ar y dyddiad cychwyn arfaethedig diwygiedig ym mis Medi ar gyfer Cam 2 y Cynllun Addasu wrth Symud tuag at Adferiad ar gyfer CERED.
		Cytuno ar y cynnig i symud 3 gweithdy clwb drama o Gam 1 a holl weithgareddau Cam 2 i Gam 3 yn y Cynllun Addasu wrth Symud tuag at Adferiad ar gyfer Theatr Felinfach.
		Cymeradwyo rhaglen arfaethedig o weithgareddau yn ystod gwyliau haf ysgolion ar gyfer plant sy'n derbyn addysg gartref, ar yr amod na ddylent amharu ar ddarpariaeth y cytunwyd arno eisoes ar gyfer disgyblion ag Anghenion Addysgol Arbennig (AAA).
		Cymeradwyo'r cynnig ar gyfer y rhaglen haf wedi'i thargedu ar gyfer plant, pobl ifanc a theuluoedd sy'n agored i niwed yn ystod gwyliau haf 2021.
222	_	Cytuno ar y cynnig i ailgyflwyno'r Ganolfan Drochi Ganolog yn dilyn gwyliau hanner tymor cyntaf yr ysgolion ar ddechrau'r flwyddyn academaidd newydd ym mis Medi 2021.
	06.07.21	Cefnogi Treialon Cŵn Defaid Rhyngwladol Ceredigion ymhellach yn unol â'r trefniadau y cytunwyd arnynt rhwng Swyddogion y Cyngor a threfnwyr y digwyddiad.
223		Y dylai'r Cyngor symud oddi wrth adrodd i'r Wasg bob tro y ceir canlyniad prawf PCR positif mewn Ysgolion, ac yn lle hynny aros am ymholiad gan y Wasg ac ymateb yn unol â hynny.
		Gweithredu'r cynigion yn y papur sy'n amlinellu gweithrediadau Ysgolion ym mis Medi 2021, i gynorthwyo gyda chysondeb wrth drosglwyddo i fframwaith Llywodraeth Cymru nad yw ei gyhoeddi eto.  Derbyn y cynigion sy'n ymwneud ag ailgyflwyno'r Cynllun Grwpiau Gwirfoddol sy'n cynnal Hawliau Tramwy Cyhoeddus y Sir.
		Cytuno, mewn egwyddor, ar y Cynllun Addasu wrth Symud tuag at Adferiad ar gyfer Gweithgareddau Cartrefi Gofal, gyda dyddiad cychwyn ar gyfer Cam 1 yn ail wythnos mis Awst a 'phan fydd yn ddiogel gwneud hynny' ar gyfer Cam 2 a'r angen i'r Grŵp Rheoli Aur adolygu hyn cyn ei roi ar waith.
		Cymeradwyo'r canllawiau wedi'u hailysgrifennu ynghylch derbyniadau i Gartrefi Gofal, a oedd bellach yn cyd-fynd â chanllawiau diweddaraf lechyd Cyhoeddus Cymru.
		Cymeradwyo'r cynnig i ailysgrifennu Adroddiad Statws Covid-19 i adlewyrchu'r categorïau gwybodaeth y manylir arnynt yn y cynnig.
		Cytuno i ddefnyddio cerbyd staff mewn argyfwng fel cynllun wrth gefn ar gyfer isgyfeirio ar gyfer y defnyddiwr gwasanaeth penodol hwn.
	08.07.21	Cytuno â'r cynigion yn yr Adroddiad sy'n amlinellu trefniadau ar gyfer y rhaglen Haf wedi'i thargedu ar gyfer Plant a Phobl Ifanc, gan ychwanegu y dylid parhau i fonitro sefyllfa Covid-19 yn agos i sicrhau diogelwch y cyfranogwyr.
224	13.0 (7.21	Cefnogi'r penderfyniad a'r rhesymeg wreiddiol i beidio â chaniatáu i rieni fynychu diwrnodau mabolgampau Ysgolion.

225	21	Cefnogi Sioe Haf Cymdeithas Merlod a Chobiau Cymreig Ceredigion sydd i'w chynnal yn Llanllyr, Talsarn yn unol â'r trefniadau y cytunwyd arnynt fel y nodir yn y cais a'r trafodaethau dilynol gydag Uwch Swyddog Diogelu'r Cyhoedd.  Cefnogi cais digwyddiad Sioe Canolbarth Cymru yn unol â'r trefniadau y cytunwyd arnynt fel y nodir yn y cais a'r trafodaethau dilynol gydag Uwch Swyddog Diogelu'r Cyhoedd.  Bod yr ymgyrch TikTok yn cael ei hariannu drwy'r gronfa COVID-19.  Y gall y Tîm Priffyrdd ohirio unrhyw geisiadau am waith stryd nad yw'n waith brys tan ar ôl gwyliau'r haf, gan gynnwys trwyddedau sgaffaldiau a sgipiau.  Cymeradwyo cais digwyddiad Rasio Harnais Llanfair Clydogau.  Y gallai'r Grŵp Ailagor Lleoliadau Cymunedol anfon deunydd cyfathrebu ynghylch eu sesiwn briffio nesaf ar 4 Awst 2021.
	15.07.21	Cymeradwyo'r cais i aelod o'r tîm Cyfleusterau nôl llyfr o ddesg yn Swyddfa Stryd Morgan ar ran aelod o staff o'r Tîm cyfreithiol.
226	20.07.21	Cytuno, mewn egwyddor, y dylai Marchnad Ffermwyr Aberystwyth ailagor yn safle Arriva ar Goedlan y Parc, ar yr amod bod yn rhaid i ddeiliaid pob stondin a'r cwsmeriaid wisgo masg wyneb.  Parhau i ailgyflwyno gwasanaethau dydd yn araf ac yn bwyllog fel y manylir yn y Cynllun Addasu wrth Symud tuag at Adferiad.  Y dylid cael gwared â'r baneri 'sefwch yn eich swigen' ac y dylid gosod baneri 'parchwch y lle yr ydym yn ei garu' yn lle'r baneri 'mwynhewch Geredigion yn ddiogel ac yn gyfrifol'.  Darparu 'MiFi Dongle' i Swyddog Cymorth i Wasanaethau (Diogelu'r Cyhoedd) am gyfnod o 3 wythnos er mwyn gallu dal i fyny ar ôlgroniad o waith, tra bod gwaith recriwtio ar gyfer penodiad mwy hirdymor ar gyfer y rôl yn mynd rhagddo.  Y gallai'r Eisteddfod Genedlaethol gynyddu nifer y tocynnau sydd ar gael i'r 'Eisteddfod Gudd' yng Nghanolfan y Celfyddydau, Aberystwyth i 200/250 ar yr amod bod yr asesiadau risg priodol ar waith.  Cymeradwyo'r trefniadau arfaethedig ar gyfer cyfarfodydd y Grŵp Arweiniol a'r Grŵp Rheoli Aur yn ystod mis Awst.
227	22.07.21	Cymeradwyo i'r gweithgareddau hyfforddi arfaethedig ar gyfer gweithredwyr priffyrdd gael eu cynnal, fel y nodir yn yr adroddiad. Cymeradwyo'r cais i ganiatáu i 3 Aelod o Staff o'r Gwasanaethau Etholiadol gael mynediad i 3 ystafell ar wahân ym Mhenmorfa am ddiwrnod yr wythnos nesaf.
228	29.07.21	Cadarnhau'r penderfyniad i beidio â chaniatáu digwyddiadau yn y bandstand tan fis Medi 2021 oherwydd ymrwymiadau Covid-19 eraill a phwysau ar y gwasanaeth glanhau.  Cadarnhau cefnogaeth i'r Ras am Fywyd a ras 10k Aberystwyth gael eu cynnal, o ystyried y mesurau diogelwch y manylir arnynt yn yr adroddiad a'r gwaith craffu gan y Grŵp Gweithgareddau a Digwyddiadau.  Cytunwyd ar y Cynllun Addasu wrth Symud tuag at Adferiad arfaethedig ar gyfer ymweld â Chartrefi Gofal, ac eithrio caniatáu i breswylwyr adael y cartref gyda'u hymwelwyr dynodedig am gyfnod o amser oherwydd y gyfradd gyfredol fesul 100k o'r boblogaeth yng Ngheredigion.  Cymeradwyo'r Cynllun Addasu wrth Symud tuag at Adferiad ar gyfer y Gwasanaeth Llyfrgelloedd.

	ı	
		Caniatáu i'r Swyddog Sganio Dros Dro gael mynediad i Benmorfa o 9 Awst 2021 ymlaen, ar yr amod bod y Swyddog yn aros ar wahân oddi wrth y Paragyfreithiwr pan fyddant yn yr adeilad ar yr un pryd.
		Cymeradwyo penderfyniad y Panel i ganiatáu cais am ryddhad ardrethi annomestig o dan Adran 49 i fusnes.
		Cymeradwyo'r cais untro a gyflwynwyd gan Swyddog Arweiniol Corfforaethol – Yr Economi ac Adfywio i gael mynediad i Benmorfa a swyddfa Aberteifi.
		Cytuno ar Gam 1 cynigion ailgychwyn y Cynllun Cenedlaethol i Atgyfeirio Cleifion i Wneud Ymarfer Corff, ar yr amod bod yr eitem yn dod yn ôl gerbron y Grŵp Rheoli Aur cyn dechrau Cam 2 ar 6 Medi 2021 fel y gellid asesu unrhyw risgiau ychwanegol yn erbyn y gyfradd fesul 100k o'r boblogaeth ar y pryd. Caniatáu cais i lanhau 3 o Gaeau Pob Tywydd y Cyngor yn drwyadl,
		rhwng 17 ac 19 Awst 2021.  Na fyddai'r trefniadau i gau'r ffyrdd yn y Parth Diogel yn
		Aberystwyth (os byddant dal ar waith) yn cael eu rhoi ar waith ar 8 Medi tan 12:30
		Y dylid darparu <i>marquee</i> i feicwyr y <i>'Tour of Britain'</i> ei ddefnyddio ym Mhenmorfa.
		a) Parhau i dalu premiwm dros dro o £50 yr wythnos y lleoliad ar gyfer lleoliadau Gofal Cymdeithasol i Oedolion y Cyngor yng Ngheredigion a phob Cartref Preswyl y Tu Allan i'r Sir yn unol â Chynllun Llywodraeth Cymru (gan nodi bod terfyn amser ar hwn erbyn hyn, sef 30/09/21).
		b) Parhau i dalu premiwm dros dro o £37 yr wythnos y lleoliad ar gyfer lleoliadau Byw â Chymorth y Cyngor yng Ngheredigion a phob Lleoliad Byw â Chymorth y Tu Allan i'r Sir yn unol â Chynllun Llywodraeth Cymru (gan nodi bod terfyn amser ar hwn erbyn hyn, sef 30/09/21).
		c) Parhau i dalu premiwm dros dro o £1 yr awr i bob darparwr Gofal Cartref yn unol â Chynllun Llywodraeth Cymru (gan nodi bod terfyn amser ar hwn erbyn hyn, sef 30/09/21).
229		d) Parhau i drosglwyddo unrhyw arian premiwm dros dro priodol sy'n gysylltiedig â lleoliadau sy'n cynnwys elfen Bwrdd Iechyd i Ddarparwyr perthnasol, ar yr amod bod hyn yn cael ei ariannu'n llawn gan y Bwrdd Iechyd ac yn unol â Chynlluniau Llywodraeth Cymru, yr Awdurdod Lleol a'r Bwrdd Iechyd Lleol (gan nodi bod terfyn amser ar hwn erbyn hyn, sef 30/09/21).
		e) Parhau i ganiatáu i Gartrefi Preswyl Pobl Hŷn, Cartrefi Preswyl i bobl ag Anableddau Dysgu a Darparwyr Byw â Chymorth yng Ngheredigion hawlio eu costau go iawn mewn perthynas â chostau eithriadol sy'n deillio o COVID-19, yn unol â Chynllun Llywodraeth Cymru (gan nodi bod terfyn amser ar hwn erbyn hyn, sef 30/09/21).
	_	f) Parhau i ganiatáu i Gartrefi Preswyl Pobl Hŷn, Cartrefi Preswyl i bobl ag Anableddau Dysgu a Darparwyr Byw â Chymorth yng Ngheredigion dderbyn cyllid mewn perthynas â llefydd gwag sy'n deillio o COVID-19 yn unol â Chynllun Llywodraeth Cymru (gan nodi bod terfyn amser ar hwn erbyn hyn, sef 31/08/21). [Noder – mae
	23.08.21	hyn bellach yn cael ei dalu'n awtomatig yn hytrach na chael ei hawlio, gan ddefnyddio data sydd eisoes yn cael ei gadw gan y Cyngor].

		Cymeradwyo'r cynigion i gychwyn Cam 3 y Cynllun Addasu wrth Symud tuag at Adferiad ar gyfer Porth Cymorth Cynnar, ar yr amod y dylid adolygu a chynnal trefniadau ymweliadau ansawdd ysgolion Cynnydd o bell.  Gohirio'r penderfyniad ynghylch ailgychwyn sesiynau'r Cynllun Cenedlaethol i Atgyfeirio Cleifion i Wneud Ymarfer Corff tan ail wythnos mis Medi oherwydd y nifer uchel presennol o achosion positif ledled y sir.  Cadarnhau'r Polisi ynghylch y trefniadau ar gyfer Staff sy'n dychwelyd i'r gwaith ar ôl ymweld â gwlad ar y rhestr oren.  Cymeradwyo'r cais i ganiatáu i ddau aelod o'r Uned Cynnal a
		Chadw Trafnidiaeth (TMU) fynychu hyfforddiant HGV a phrawf ymarferol ac i un swyddog aros dros nos yn Abertawe oherwydd y pellter teithio dan sylw.  Cymeradwyo'r cynnig i'r Arolygiadau Cynnal a Chadw Ataliol
		Annibynnol gael eu cynnal.
230		Y dylai'r asesiad risg ar gyfer ysgolion Ceredigion ddechrau ar lefel gymedrol hyd yn oed os yw'r statws asesu ar lefel Genedlaethol neu ranbarthol yn isel.
	31.08.21	Cytuno â'r argymhelliad, yn sgil yr anawsterau i gynnal pellter corfforol mewn ysgolion a'r risgiau a nodwyd, bod gweithwyr beichiog yr Awdurdod Lleol yn parhau i weithio gartref tan 31.10.21 yn y lle cyntaf. Roedd angen darparu cyllid ar gyfer staff cyflenwi o gyllid wrth gefn oni ellir hawlio'r costau o'r gronfa Caledi.
	31.	Gohirio'r penderfyniad ar y Cynllun Addasu wrth Symud tuag at Adferiad ar gyfer Cartrefi Gofal tan ddiwedd mis Hydref oherwydd y gyfradd heintio bresennol a chyfradd yr achosion positif, yn ogystal ag asesu pa effaith y bydd disgyblion yn dychwelyd i'r Ysgol a myfyrwyr yn dychwelyd i'r Brifysgol yn ei chael.  Cadarnhau'r penderfyniad i adleoli'r Uned Profi Covid-19 Symudol i faes parcio Penmorfa.



# **Cyngor Sir CEREDIGION County Council**

ADRODDIAD I'R: Pwyllgor Cydlynu Trosolwg a Chraffu

DYDDIAD: 1 Rhagfyr 2021

**LLEOLIAD:** 

TEITL: Adroddiad Diogelu Grŵp Gweithredol Lleol ar y Cyd

CYSUR/CWMPAS Chwarter 1 2021/22

PWRPAS YR ADRODDIAD: Monitro gweithgarwch ar sail amlasiantaethol o ran y camau a

gymerwyd i ddiogelu plant ac oedolion yng Ngheredigion.

RHESWM Y MAE'R PWYLLGOR CRAFFU WEDI GOFYN AM Y WYBODAETH HON: Sicrhau bod aelodau'n monitro cynnydd yng nghyfarfodydd rheoli chwarterol Grŵp Gweithredol Lleol ar y Cyd

CYSUR/CWMPAS

### **CEFNDIR:**

Amgaeir Adroddiad Diogelu Grŵp Gweithredol Lleol ar y Cyd CYSUR/CWMPAS ar gyfer Chwarter 1 2021/22.

Adroddiadau rheoli amlasiantaethol yw'r rhain ar gyfer diogelu plant ac oedolion yng Ngheredigion yn ystod y cyfnod rhwng 1 Ebrill a 30 Mehefin 2021. Darparant wybodaeth reoli ar y camau a gymerwyd o dan Ganllawiau Diogelu Cymru.

Mae'r Adroddiadau yn cynnwys y wybodaeth a ddarparwyd gan asiantaethau eraill sy'n ymwneud â diogelu llesiant plant ac oedolion yng Ngheredigion.

Mae aelodau Grŵp Gweithredol Lleol ar y Cyd CYSUR/CWMPAS (Ceredigion) yn trafod y wybodaeth reoli hon er mwyn monitro a gwerthuso pa mor effeithiol yw'r trefniadau ar gyfer diogelu plant ac oedolion yng Ngheredigion a'r canlyniadau.

Mae'r cyfarfodydd amlasiantaethol hyn yn rhoi cyfle i nodi a gweithredu ar unrhyw faterion perfformiad a materion eraill o fewn y maes gwaith hwn.

Mae gwybodaeth am berfformiad hefyd yn cael ei darparu i Fwrdd Diogelu Rhanbarthol Canolbarth a Gorllewin Cymru sydd hefyd yn gyfle i ddadansoddi perfformiad, tueddiadau a materion ar draws y Rhanbarth.

### Crynodeb o'r Pwyntiau Allweddol:

### **DIOGELU PLANT**

- ➤ Roedd tipyn o gynnydd yn nifer yr adroddiadau diogelu plant o'i gymharu â'r chwarter blaenorol a arweiniodd at Drafodaethau Strategaeth/Cyfarfodydd Strategaeth Amddiffyn Plant, 99 o adroddiadau yn Chwarter 4 o'i gymharu â 116 yn Chwarter 1. Mae hwn yn gynnydd sylweddol o'r un chwarter y flwyddyn flaenorol pan gafwyd 85 o adroddiadau a aeth ymlaen i drafodaeth strategaeth/cyfarfod strategaeth. Gyda'r cyfyngiadau'n cael eu llacio a'r ysgolion yn ailagor cafwyd twf yn nifer yr adroddiadau a dderbyniwyd ar ôl i lefelau adrodd leihau yn ystod y cyfnod clo.
- Cynhaliwyd 18 o Gynadleddau Cychwynnol Amddiffyn Plant yn ystod y chwarter hwn o'i gymharu â 9 yn y chwarter blaenorol, sef Chwarter 4.
- Cyfanswm y plant a gafodd eu rhoi ar y Gofrestr Amddiffyn Plant yn dilyn Cynadleddau Cychwynnol oedd 18 yn y chwarter hwn, o'i gymharu â 7 yn ystod y chwarter blaenorol.
- Unwaith eto yr heddlu oedd y brif asiantaeth atgyfeirio yn y chwarter hwn wedi'i ddilyn gan staff Addysg ac yna staff y Gwasanaethau Cymdeithasol. Mae hyn yn dilyn yr un patrwm â Chwarter 4.
- Cynhaliwyd 65 o Ymholiadau Adran 47 yn ystod y chwarter hwn o'i gymharu â 45 yn ystod Chwarter 4. Cafodd 50 o'r 65 o Ymholiadau eu cynnal ar y cyd rhwng yr Heddlu a'r Gwasanaethau Cymdeithasol, cafodd 6 eu cynnal gan un asiantaeth, sef y Gwasanaethau Cymdeithasol, a chafodd 9 eu cynnal gan yr Heddlu yn unig.
- Y pryderon mwyaf a arweiniodd at gwblhau ymholiadau amddiffyn plant oedd honiadau o gamdrin/camfanteisio'n rhywiol (25) a cham-drin corfforol (24). Yn Chwarter 4 y prif gategorïau o gam-drin a gafodd eu hadrodd oedd cam-drin corfforol (17) a cham-drin rhywiol (16).
- ➤ Roedd y cynadleddau cychwynnol amddiffyn plant a gynhaliwyd yn ystod y chwarter hwn wedi dyblu o'r chwarter blaenorol. Cynhaliwyd 94.4% o'r cynadleddau cychwynnol o fewn yr amserlenni.
- Cynhaliwyd cyfanswm o 12 o Gynadleddau Adolygu Amddiffyn Plant yn ystod y chwarter hwn. Roedd y rhain ar gyfer cyfanswm o 24 o blant o 12 teulu. O ganlyniad i'r cynadleddau adolygu roedd 7 plentyn wedi parhau ar y gofrestr a chafodd 17 o blant eu dileu o'r Gofrestr Amddiffyn Plant. O'r nifer y plant a gafodd eu dileu o'r gofrestr, roedd 16 o blant yn parhau i fod yn destun Cynllun Plentyn sydd Angen Gofal a Chymorth.
- Mewn 95% o'r cynadleddau a gynhaliwyd roedd o leiaf un aelod o'r teulu sydd â Chyfrifoldeb Rhieni yn bresennol yn y gynhadledd, ac mewn 90% o'r cynadleddau a gynhaliwyd cafodd barn y plentyn ei chynrychioli.
- Y prif ffactorau risg i blant a gafodd eu cofnodi o'r cynadleddau oedd cam-drin domestig, rhieni ddim yn cydweithredu â Chynllun Amddiffyn Plant, rhieni'n gwahanu, ac anawsterau iechyd meddwl rhieni.

Roedd nifer y plant ar y Gofrestr Amddiffyn Plant yn gyson â'r chwarter blaenorol, fodd bynnag cafodd 17 o blant eu datgofrestru a chafodd 18 o blant eraill eu cofrestru yn y Gynhadledd Gychwynnol Amddiffyn Plant.

A gwblhawyd Asesiad Effaith Integredig? Os naddo, esboniwch

Naddo

pam

Crynodeb:

Caiff yr adroddiad hwn ei ddarparu'n barhaus ac mae'n dangos y gwaith parhaus a wneir ar ddiogelu plant yng Ngheredigion.

**Hirdymor:** Cael cydbwysedd rhwng anghenion tymor

byr a chynllunio hirdymor ar gyfer y dyfodol

LLESIANT CENEDLAETHAU'R DYFODOL:

Integreiddio: Effeithio'n gadarnhaol ar bobl, yr economi, yr

amgylchedd a'r diwylliant a cheisio dod â

budd i bob un ohonynt

**Cydweithio:** Cydweithio â phartneriaid eraill i gyrraedd y

nod

**Cynnwys:** Cynnwys y rhai hynny sydd â diddordeb a

cheisio eu safbwyntiau; ymgysylltu ac

ymgynghori â rhanddeiliaid

**Atal:** Defnyddio adnoddau i atal problemau rhag

codi neu waethygu

### ARGYMHELLIAD(ARGYMHELLION):

Nodi cynnwys yr adroddiad a'r lefelau gweithgarwch â'r Awdurdod Lleol

### RHESYMAU DROS YR ARGYMHELLIAD(ARGYMHELLION):

Er mwyn monitro dull llywodraethu gweithgarwch yr Awdurdod Lleol a'i asiantaethau partner.

Enw Cyswllt: Siân Howys

Swydd: Swyddog Arweiniol Corfforaethol: (Plant a Theuluoedd)

Dyddiad yr Adroddiad: 2 Medi 2021

Acronymau:

CP - Amddiffyn Plant

CPR - Cofrestr Amddiffyn Plant

Part 4 – Honiadau a wnaed yn erbyn aelod o staff neu'r rhai sy'n gweithio gyda phlant

e.e. – gofalwyr maeth, gwirfoddolwyr, cylchoedd chwarae at ati CPCC – Cynadleddau Achos Amddiffyn Plant ICPC – Cynadleddau Cychwynnol Amddiffyn Plant

Tudalen 25



# GRŴP GWEITHREDOL LLEOL CYSUR CEREDIGION

**Adroddiad Rheoli Perfformiad** 

**Chwarter: 1** 

1.4.21 - 30.6.21

# Tudalen 2 o 42

CYNNWYS:	TUDALEN
ADRAN 1: Cyflwyniad	3
ADRAN 2: Prif Ddata a Data Cymharol	4
ADRAN 3: Atgyfeiriadau Amddiffyn Plant	5
ADRAN 4: Ymholiadau Adran 47 Amddiffyn Plant	9
ADRAN 5: Cynadleddau Amddiffyn Plant	11
ADRAN 6: Y Gofrestr Amddiffyn Plant	18
ADRAN 7: Cyfarfodydd Strategaeth Amddiffyn mewn Amgylchiadau Arbennig	21
ADRAN 8: Cyfarfodydd Amlasiantaethol ar Gamfanteisio'n Rhywiol ar Blant (MACSE)	22
ADRAN 9: Yr Heddlu – Cynadleddau Amlasiantaethol Asesu Risg (MARAC)	23
ADRAN 10: Gwasanaethau Dysgu	26
ADRAN 11: Bwrdd Iechyd Prifysgol Hywel Dda	31
ADRAN 12: Gwasanaethau Arbenigol Iechyd Meddwl Plant a'r Glasoed (S-CAMHS)	34
ADRAN 13: Diogelu Oedolion	42

### Tudalen 3 o 42

### **ADRAN 1: CYFLWYNIAD**

Dyma'r adroddiad rheoli amlasiantaethol ar gyfer diogelu plant yng Ngheredigion yn ystod y cyfnod rhwng 1 Ebrill a 30 Mehefin 2021. Mae'n darparu gwybodaeth rheoli perfformiad am y camau a gymerwyd i ddiogelu plant.

Mae'n cynnwys adroddiadau gan asiantaethau sy'n bartneriaid ynglŷn â diogelu a hybu llesiant plant yng Ngheredigion.

Mae'r dangosyddion a'r mesurau a ddefnyddir yn cael eu diffinio a'u hadrodd yn lleol, yn rhanbarthol ac yn genedlaethol.

Mae aelodau Grŵp Gweithredol Lleol CYSUR Ceredigion yn trafod y wybodaeth reoli hon yn gyson er mwyn monitro a gwerthuso pa mor effeithiol yw'r trefniadau diogelu plant yng Ngheredigion a'r canlyniadau.

Dylid cyfeirio unrhyw sylwadau neu gwestiynau am yr adroddiad hwn at:

Elizabeth Upcott
Rheolwr Corfforaethol Diogelu,
Elizabeth.Upcott@ceredigion.gov.uk
01545 574212

### Tudalen 4 o 42

# **ADRAN 2: Prif Ddata a Data Cymharol**

Canlyniadau'r Atgyfeiriadau	Ebrill- Meh 2021	Ion- Maw 2021	Hyd- Rhag 2020	Gorff- Medi 2020	Ebrill- Meh 2020
Adroddiadau / Atgyfeiriadau sy'n arwain at Drafodaethau / Cyfarfodydd Strategaeth Amddiffyn Plant	116	99	102	92	85
	T		T	T	
Nifer y Cynadleddau Cychwynnol Amddiffyn Plant (ac eithrio cynadleddau trosglwyddo a chyn geni)	8	3	13	10	5
Nifer y Cynadleddau Cychwynnol Amddiffyn Plant Cyn Geni	1	-	1	2	2
Nifer y Cynadleddau Trosglwyddo Amddiffyn Plant	-	1	-	-	-
Cyfanswm y Cynadleddau Cychwynnol Amddiffyn Plant (gan gynnwys cynadleddau trosglwyddo a chyn geni)	9	4	14	12	7
Cyfanswm y plant a fu'n destun Cynadleddau Cychwynnol / Cyn Geni / Trosglwyddo	18	9	20	23	9
Nifer y plant â'u henwau ar y Gofrestr Amddiffyn Plant (ac eithrio cynadleddau cyn geni a throsglwyddo)	17	4	15	18	7
Nifer y plant â'u henwau i'w rhoi ar y Gofrestr Amddiffyn Plant pan gânt eu geni	1	-	1	2	2
Nifer y plant â'u henwau ar y Gofrestr Amddiffyn Plant ar ôl eu trosglwyddo o Awdurdodau Lleol eraill	-	3	-	-	-
Cyfanswm y plant â'u henwau ar y Gofrestr Amddiffyn Plant ar ôl Cynadleddau Cychwynnol	18	7	16	20	9
Cyfanswm y plant na roddwyd eu henwau ar y Gofrestr Amddiffyn Plant	-	2	4	3	-
Cyfanswm y Cynadleddau Adolygu Amddiffyn Plant	12	18	17	16	19
Cyfanswm y plant a fu'n destun Cynadleddau Adolygu Amddiffyn Plant	24	35	39	26	42
Cyfanswm y plant sy'n dal ar y Gofrestr Amddiffyn Plant	7	11	18	11	24
Cyfanswm y plant y tynnwyd eu henwau oddi ar y Gofrestr Amddiffyn Plant	17	24	21	15	18

# Dadansoddiad:

Roedd cynnydd sylweddol yn nifer yr atgyfeiriadau a arweiniodd at weithredu o dan Ganllawiau Diogelu Cymru yn ystod y chwarter hwn ac yn ystod y chwarter hwn y flwyddyn flaenorol. Canran y plant a drafodwyd mewn cynadleddau adolygu ac a gafodd eu datgofrestru oedd 71%.

### Tudalen 5 o 42

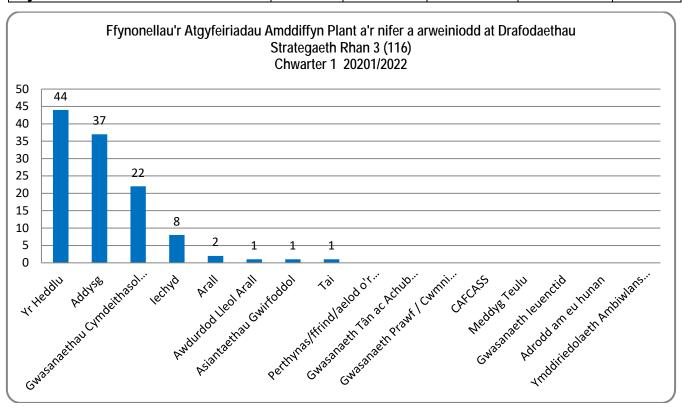
# ADRAN 3: Adroddiadau ac Atgyfeiriadau Amddiffyn Plant

Mae Argymhelliad 39 Ymchwiliad Victoria Climbie yn ei gwneud hi'n ofynnol i staff ar y rheng flaen i drosglwyddo ymholiadau am ddiogelwch a llesiant plant i'r tîm priodol yn ddi-oed ac o fewn yr awr. Yng Ngheredigion mae'r Porth Gofal yn derbyn ac yn cofnodi pob galwad gan y cyhoedd, gweithwyr proffesiynol ac asiantaethau ac yn eu trosglwyddo i'r Tîm Asesu a Chymorth i Blant a Theuluoedd.

Mae'r tabl canlynol yn dangos lefel cydymffurfio â'r argymhelliad:						
Lefel	Wedi'i drosglwyddo i'r Swyddog Tîm ar Ddyletswydd o fewn 1 awr	Wedi'i drosglwyddo i'r Swyddog Tîm ar Ddyletswydd o fewn 2 awr	Wedi'i drosglwyddo i'r Swyddog Tîm ar Ddyletswydd o fewn 2-5 awr	Cyfanswm		
Ebrill						
1	45	7	33	85		
2	36	10	16	62		
3	42	7	6	55		
4	26	10	0	36		
5	4	0	0	4		
Lefel	Wedi'i drosglwyddo i'r Swyddog Tîm ar Ddyletswydd o fewn 1 awr	Wedi'i drosglwyddo i'r Swyddog Tîm ar Ddyletswydd o fewn 2 awr	Wedi'i drosglwyddo i'r Swyddog Tîm ar Ddyletswydd o fewn 2-5 awr	Cyfanswm		
Mai						
1	58	12	32	102		
2	42	22	14	78		
3	91	24	18	133		
4	49	5	5	59		
5	5	0	0	5		
				Cyfanswm		
Mehefin				Cyfanswm		
Mehefin 1	47	14	51	Cyfanswm 112		
	47 40	14 24	51 17	·		
1				112		
1 2	40	24	17	112 81		

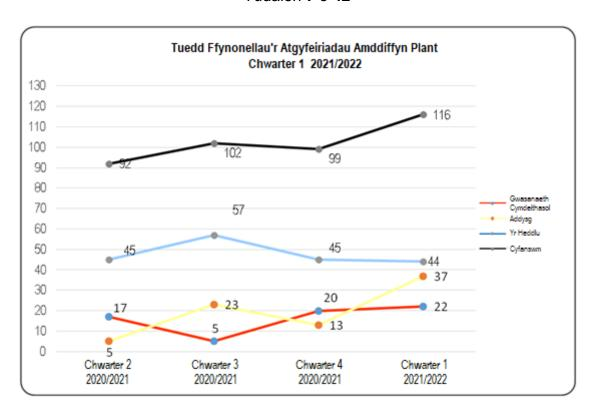
Tudalen 6 o 42

Ffynonellau'r Atgyfeiriadau Amddiffyn Plant a'r nifer a arweiniodd at Drafodaethau Strategaeth							
Cysylltwyd gan	Ebrill	Mai	Mehefin	Cyfanswm	Data cymharol chwarter 4		
Yr Heddlu	11	17	16	44	45		
Addysg	9	13	15	37	13		
Gwasanaethau Cymdeithasol Mewnol	5	11	6	22	20		
lechyd		5	3	8	4		
Arall	1		1	2	3		
Awdurdod Lleol Arall		1		1	5		
Asiantaethau Gwirfoddol		1		1	3		
Tai	1			1	-		
Perthynas/ffrind/aelod o'r gymuned					5		
Gwasanaeth Tân ac Achub Canolbarth a Gorllewin Cymru (MAWWF)					1		
Gwasanaeth Prawf / Cwmni Adsefydlu Cymunedol					-		
CAFCASS					-		
Meddyg Teulu					-		
Gwasanaeth leuenctid					-		
Adrodd am eu hunain					-		
Ymddiriedolaeth Ambiwlans Gorllewin Cymru (WAST)					-		
Cyfanswm	27	48	41	116	99		



Tudalen 31

Tudalen 7 o 42

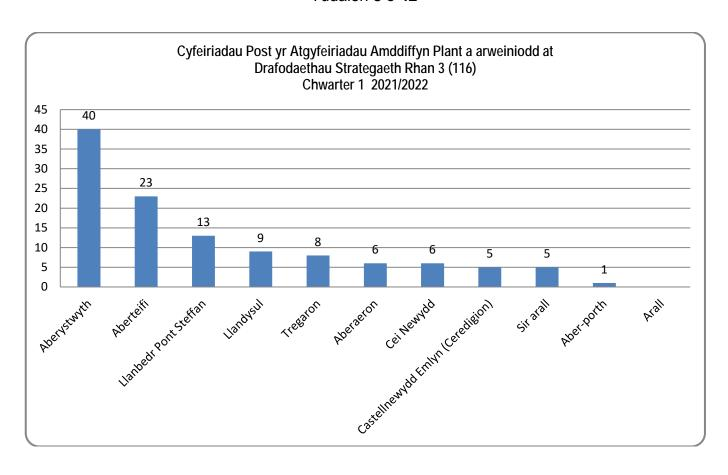


# Dadansoddiad:

Yr Heddlu yw'r ffynhonnell fwyaf o atgyfeiriadau o hyd yn ystod y chwarter hwn, fodd bynnag, cynyddodd y gyfradd ysgolion yn sylweddol ar ôl i'r ysgolion ailagor ar ddechrau'r chwarter hwn.

Cyfeiriadau Post yr Atgyfeiriadau Amddiffyn Plant a arweiniodd at Drafodaethau Strategaeth Rhan 3								
Tref Agosaf yn ôl Cyfeiriad Post	Ebrill	Mai	Mehefin	Cyfans wm	Data cymharol chwarter 4			
Aberystwyth	11	16	13	40	39			
Aberteifi	3	6	14	23	19			
Llanbedr Pont Steffan	2	6	5	13	14			
Llandysul	4	1	4	9	6			
Tregaron	2	5	1	8	-			
Aberaeron	1	4	1	6	7			
Cei Newydd	1	4	1	6	4			
Castellnewydd Emlyn (Ceredigion)	3	2		5	4			
Sir arall		3	2	5	4			
Aber-porth		1		1	2			
Arall				-	-			
Cyfanswm yr Atgyfeiriadau	27	48	41	116	99			

### Tudalen 8 o 42



# **Dadansoddiad:**

Aberystwyth yw'r ardal lle y ceir y nifer fwyaf o atgyfeiriadau yn gyson.

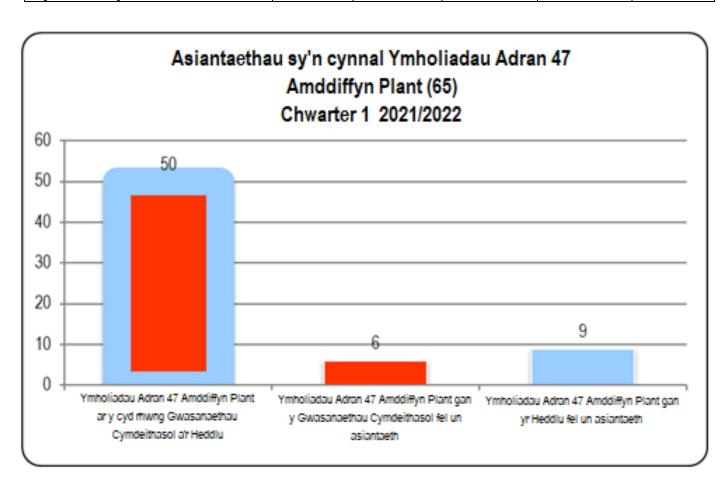
Dadansoddiad yn ôl % o Weithgarwch Diogelu Chwarter 1 2021/2022 (1 Ebrill – 30 Mehefin)							
Cyfanswr	n o 978 – Yr Holl Gysyllt	iadau Cychwynnol yngh	ylch Plant				
Offeryn Asesu a Chymhwystra Cenedlaethol (NAET) a neilltuwyd i'r Timau Plant – Dim gwybodaeth ar gael	Trafodaethau Strategaeth 12%	Ymholiadau Adran 47 - 7%	Cynadleddau Cychwynnol Amddiffyn Plant - 1%				

## Tudalen 9 o 42

ADRAN 4: Ymholiadau Adran 47 Amddiffyn Plant

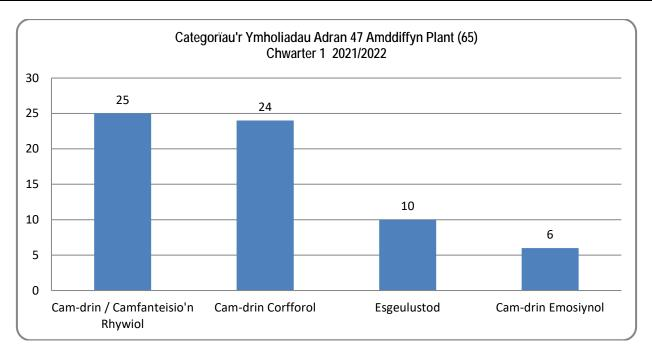
Nifer y Trafodaethau / Cyfarfodydd Strategaeth Amddiffyn Plant Rhan 3						
Ebrill	Mai	Mehefin	Cyfanswm	Data cymharol chwarter 4		
27 (31)	48 (31)	41 (37)	116	99		
Asiantaethau sy'n cynnal Ymholiadau Adran 47 Amddiffyn Plant						
				D - 1 -		

2: (81)	• •	(01)	• • •	0	00		
Asiantaethau sy'n cynnal Ymholiadau Adran 47 Amddiffyn Plant							
	Ebrill	Mai	Mehefin	Cyfanswm	Data cymharol chwarter 4		
Ymholiadau Adran 47 Amddiffyn Plant ar y cyd rhwng y Gwasanaethau Cymdeithasol a'r Heddlu	18	24	8	50	38		
Ymholiadau Adran 47 Amddiffyn Plant gan y Gwasanaethau Cymdeithasol fel un asiantaeth	-	5	1	6	4		
Ymholiadau Adran 47 Amddiffyn Plant gan yr Heddlu fel un asiantaeth	2	2	5	9	3		
Cyfanswm yr Ymholiadau	20	31	14	65	45		



Tudalen 10 o 42

Categorïau'r Ymholiadau Adran 47 Amddiffyn Plant								
Categori	Ebrill	Mai	Mehefin	Cyfanswm	Data cymharol Chwarter 4			
Cam-drin / Camfanteisio'n Rhywiol	4	13	8	25	16			
Cam-drin Corfforol	9	10	5	24	17			
Esgeulustod	1	7	2	10	8			
Cam-drin Emosiynol	4	1	1	6	4			
Cyfanswm yr Ymholiadau	18	31	16	65	45			



Cyfweliadau Fideo							
	Ebrill	Mai	Mehefin	Cyfanswm	Data cymharol Chwarter 4		
Nifer y cyfweliadau fideo â phlant				-	-		

## Dadansoddiad:

Y pryderon mwyaf a arweiniodd at gynnal ymholiadau amddiffyn plant oedd honiadau o gamdrin/camfanteisio'n rhywiol a cham-drin corfforol.

Cynhaliwyd y mwyafrif o'r ymholiadau ar y cyd rhwng yr Heddlu a'r Gwasanaethau Plant.

### Tudalen 11 o 42

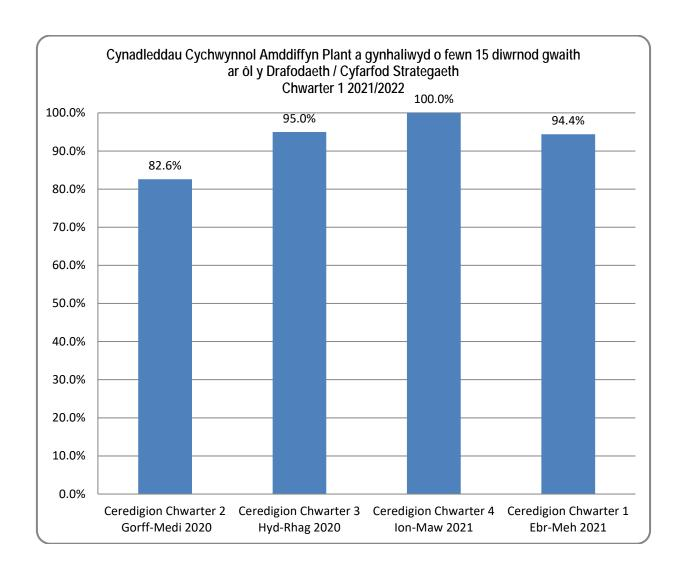
## **ADRAN 5: Cynadleddau Amddiffyn Plant**

Mae'r tabl hwn yn cynnwys ffigurau wedi'u dadansoddi mewn perthynas â Chanlyniadau Cynadleddau Cychwynnol Amddiffyn Plant						
Cyfanswm y Cynadleddau Cychwynnol Amddiffyn Plant	Nifer y plant	Nifer y plant heb eu geni	Nifer y teuluoedd	Nifer y plant ar y Gofrestr Amddiffyn Plant, gan gynnwys rhai heb eu geni a rhai a drosglwyddwyd	Nifer y plant â Chynllun Plentyn sydd Angen Gofal a Chymorth os na chofrestrwyd	
9	17	1	9	18	-	

## Cynadleddau Cychwynnol Amddiffyn Plant a gynhaliwyd o fewn y terfynau amser:

Cofnodwyd bod 94.4% o'r Cynadleddau Cychwynnol Amddiffyn Plant wedi'u cynnal o fewn 15 diwrnod gwaith ar ôl y Drafodaeth/Cyfarfod Strategaeth. Roedd oedi yn achos 1 Gynhadledd Gychwynnol Amddiffyn Plant er mwyn galluogi'r Heddlu i fod yn bresennol.

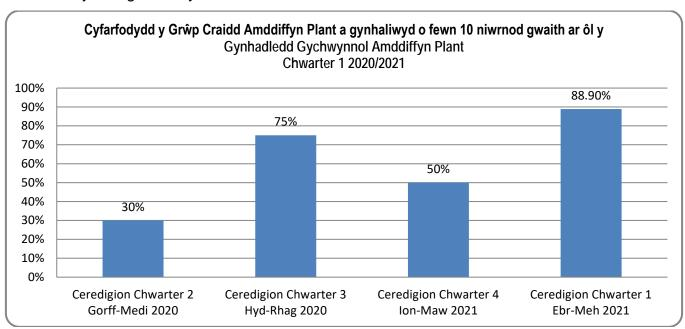
Mae'n bwysig nodi bod yr holl Gynadleddau Cychwynnol ac Adolygu Achos yn cael eu cynnal yn rhithiol trwy Microsoft Teams. Bu modd i rieni a phlant gymryd rhan yn y cyfarfodydd.



### Tudalen 12 o 42

### Cyfarfodydd y Grŵp Craidd Amddiffyn Plant a gynhaliwyd o fewn y terfynau amser:

Cofnodwyd bod 88.9% o Gyfarfodydd y Grŵp Craidd Amddiffyn Plant wedi'u cynnal o fewn 10 niwrnod gwaith ar ôl y Gynhadledd Gychwynnol Amddiffyn Plant. Mae hyn yn cynrychioli 16 allan o 18 o blant. Yn achos 1 person ifanc roedd yn rhaid aildrefnu'r Grŵp Craidd oherwydd bod problemau cysylltu ar ddiwrnod y cyfarfod; yn achos y person ifanc arall cafodd y Grŵp Craidd ei oedi oherwydd argaeledd yr asiantaeth.



Mae'r tabl hwn yn dadansoddi canlyniadau'r Cynadleddau Adolygu Amddiffyn Plant yn								
	ôl niferoedd:							
Cyfanswm y Cynadleddau Adolygu Amddiffyn Plant	Nifer y plant	Nifer y teuluoedd	Nifer y plant sy'n aros ar y Gofrestr Amddiffyn Plant	Nifer y plant a gafodd eu tynnu oddi ar y Gofrestr Amddiffyn Plant	Nifer y plant â Chynllun Plentyn sydd Angen Gofal a Chymorth yn dilyn datgofrestru			
12	24	12	7	17	16			

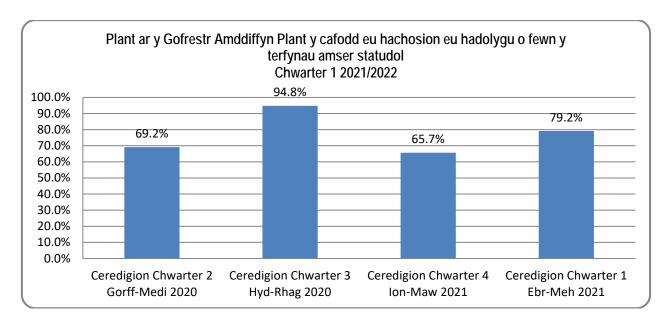
### Canlyniadau'r Adolygiadau:

O'r 17 o blant a ddatgofrestrwyd, derbyniodd 8 ymyrraeth bellach drwy Gynllun Plentyn sydd Angen Gofal a Chymorth; roedd 8 yn destun Gorchymyn Llys ac yn Blant sy'n Derbyn Gofal ac nid oedd angen unrhyw wasanaethau ar 1 person arall.

### Cynadleddau Adolygu Amddiffyn Plant a gynhaliwyd o fewn y terfynau amser:

Cofnodwyd bod 79.2% o'r Cynadleddau Adolygu Amddiffyn Plant wedi'u cynnal o fewn y terfynau amser. Yn achos 1 plentyn ni ddilynwyd amserlen y Gynhadledd oherwydd absenoldeb salwch y Cadeirydd Annibynnol; yn achos 1 plentyn arall roedd hyn oherwydd salwch y Gweithiwr Cymdeithasol. Yn achos 1 grŵp o 2 blentyn, roedd dryswch ynghylch dyddiad y Gynhadledd a gafodd ei haildrefnu ond oedd y tu allan i'r terfyn amser yn anffodus. Roedd y Gynhadledd Adolygu ar gyfer 1 plentyn arall y tu allan i'r terfyn amser hefyd oherwydd argaeledd y teulu a'r gweithwyr proffesiynol. Cafodd yr holl Gynadleddau Adolygu Amddiffyn Plant eu haildrefnu i'w cynnal cyn gynted â phosibl; roedd y cynadleddau adolygu 11 diwrnod yn hwyr ar gyfartaledd a chafodd pob un o'r 5 plentyn a gafodd ei adolygu eu datgofrestru yn y Gynhadledd Adolygu.

### Tudalen 13 o 42



Cyfranogiad rhieni a phlant mewn Cynadleddau Amddiffyn Plant *Data cymharol Chwarter 4 mewn cromfachau									
*Adroddiad y Gweithiwr Cymdeithaso I i rieni 24 awr cyn y Gynhadledd Amddiffyn Plant	*Cadeirydd Amddiffyn Plant wedi cwrdd â'r teulu cyn y Gynhadled d Amddiffyn Plant	*Cadeirydd Amddiffyn Plant wedi cwrdd â'r plentyn cyn y Gynhadled d Amddiffyn Plant	*Aelod o'r teulu yn bresennol yn y Gynhadled d Amddiffyn Plant	*Cyfleu barn plant mewn Cynhadled d Amddiffyn Plant pan nad oeddent yn bresennol (5-18 oed)	*Presenolde b plant yn y Cynhadledd Amddiffyn Plant (11 oed neu'n hŷn)	*Plant y penodwy d Eiriolwr / Tros Gynnal ar eu cyfer			
100% (100%)	95% (100%)	100% (80%)	95%(100%)	90% (91%)	12% (42%)	63% (76%)			

### Cyfranogiad a Phresenoldeb Plant a Theuluoedd mewn Cynadleddau:

### Presenoldeb rhieni, plant ac aelodau'r teulu:

Roedd o leiaf 1 rhiant / taid neu nain â chyfrifoldeb rhieni yn bresennol mewn 20 o Gynadleddau Amddiffyn Plant (95%).

Roedd cyfanswm o 33 o rieni ac aelodau eraill o'r teulu yn bresennol mewn Cynadleddau Amddiffyn Plant.

### Mae barn y plant a'r bobl ifanc wedi cael eu cynrychioli cyn ac yn ystod y Gynhadledd Amddiffyn Plant:

Roedd cyfanswm o 41 o blant o 20 o deuluoedd yn destun Cynadleddau Cychwynnol, Cyn Geni, Trosglwyddo ac Adolygu Amddiffyn Plant yn ystod y chwarter hwn.

Roedd y cynadleddau yn cynnwys 1 (2%) plentyn cyn geni, 1 (2%) plentyn oedd yn iau na 6 mis oed, 1 (2%) plentyn oedd rhwng 6 a 12 mis oed, 7 (17%) plentyn oedd yn hŷn na blwydd oed ac yn iau na 5 oed, 15 (36%) plentyn oedd rhwng 5 a 10 mlwydd oed, a 17 (41%) plentyn oedd rhwng 11 a 18 mlwydd oed.

Mynegwyd barn 12 (80%) plentyn a oedd rhwng 5 ac 11 mlwydd oed yn y Gynhadledd.

### Tudalen 14 o 42

Roedd 2 (12%) berson ifanc yn hŷn nag 11 mlwydd oed wedi mynychu eu Cynhadledd, ac roedd y ddau (100%) o'r bobl ifanc hyn wedi cwrdd â'r Cadeirydd cyn y Gynhadledd; nid oedd y Cadeirydd wedi cwrdd ag unrhyw un o'r bobl ifanc hyn ar ôl y Gynhadledd. Cafodd barn pob un o'r 15 (100%) o bobl ifanc oedd heb fynychu'r Cynadleddau ei chynrychioli yn y Gynhadledd. Derbyniodd 20 (63%) o'r bobl ifanc a oedd yn hŷn na 5 mlwydd oed wasanaethau eiriolwr, cafodd 8 eu hatgyfeirio am wasanaeth, ond ni chafodd gwasanaeth ei dderbyn; roedd angen atgyfeirio 4 person ifanc arall at y gwasanaeth.

### **Dadansoddiad**

Roedd o leiaf 1 aelod o'r teulu yn bresennol yn 95% o'r Cynadleddau.

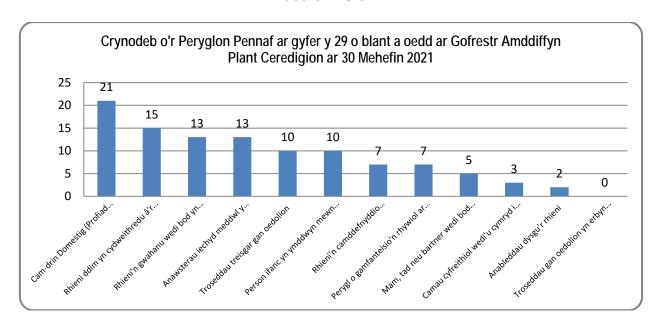
Yn ystod y cyfnod hwn bu gostyngiad yn nifer y plant a drafodwyd mewn Cynadleddau a gafodd gynnig gwasanaeth eiriolwr.

# Crynodeb o'r Peryglon Pennaf/Profiadau Niweidiol yn ystod Plentyndod a nodwyd ac a drafodwyd yn y Cynadleddau Amddiffyn Plant

Mae'r tabl hwn yn seiliedig ar werthusiad y Cadeirydd Annibynnol o'r peryglon pennaf mewn Cynadleddau Cychwynnol Amddiffyn Plant lle rhoddwyd enwau'r plant dan sylw ar y Gofrestr Amddiffyn Plant, a Chynadleddau Adolygu Amddiffyn Plant lle roedd enwau'r plant yn aros ar y gofrestr.

Crynodeb o'r Peryglon Pennaf ar gyfer y 29 o blant a oedd ar Gof Plant Ceredigion ar 30 Mehefin 2021	restr Amddiffyn
Cam-drin Domestig (Profiad Niweidiol yn ystod Plentyndod)	21 (72.4%)
Rhieni ddim yn cydweithredu â'r Cynllun Amddiffyn Plant	15 (51.7%)
Rhieni'n gwahanu wedi bod yn broblem yn y cartref (Profiad Niweidiol yn ystod Plentyndod)	13 (44.8%)
Anawsterau iechyd meddwl y rhieni (Profiad Niweidiol yn ystod Plentyndod)	13 (44.8%)
Troseddau treisgar gan oedolion	10 (34.5%)
Person ifanc yn ymddwyn mewn ffyrdd peryglus / yn camddefnyddio sylweddau	10 (34.5%)
Rhieni'n camddefnyddio sylweddau / alcohol (Profiad Niweidiol yn ystod Plentyndod)	7 (24.1%)
Perygl o gamfanteisio'n rhywiol ar blant	7 (24.1%)
Mam, tad neu bartner wedi bod yn y carchar (Profiad Niweidiol yn ystod Plentyndod)	5 (17.2%)
Camau cyfreithiol wedi'u cymryd i ddiogelu plant hŷn yn y teulu	3 (10.3%)
Anableddau dysgu'r rhieni	2 (6.9%)
Troseddau gan oedolion yn erbyn plant	0 (%)

### Tudalen 15 o 42



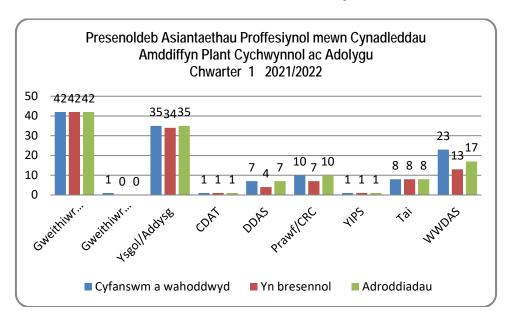
Y Tri Perygl Pennaf Tocsig ar gyfer y 29 o blant a oedd ar Gofrestr Amddiffyn Plant Ceredigion ar 30 Mehefin 2021							
Nifer y plant sydd â Chynllun Amddiffyn Gofal a Chymorth lle mae pob un o'r Tri Pherygl Tocsig yn ymddangos (Cam-drin Domestig, Rhieni'n Camddefnyddio Sylweddau ac lechyd Meddwl y Rhieni)	6	20.7%					
Nifer y plant sydd â Chynllun Amddiffyn Gofal a Chymorth lle mae Rhieni'n Gwahanu a / neu Garchariad yn ymddangos (Profiad Niweidiol yn ystod Plentyndod)	14	48.3%					
Nifer y plant sydd â Chynllun Amddiffyn Gofal a Chymorth lle mae pob un o'r pum Profiad Niweidiol yn ystod Plentyndod yn ymddangos (Cam-drin Domestig, Rhieni'n Camddefnyddio Sylweddau, Iechyd Meddwl y Rhieni, Rhieni'n Gwahanu a Charchariad)	4	13.8%					

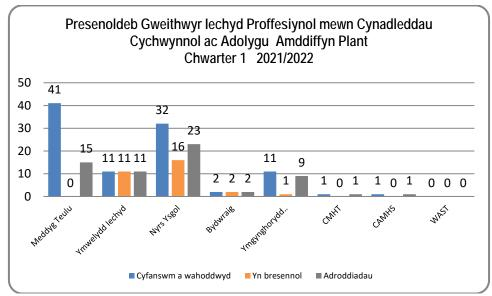
### Dadansoddiad:

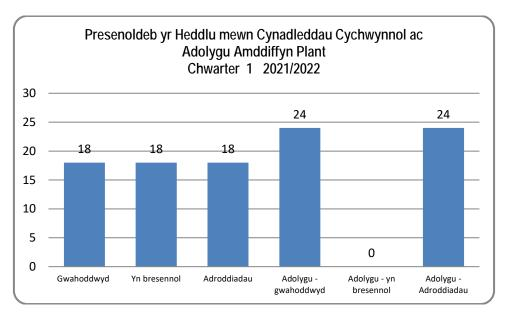
Y prif ffactorau risg a gofnodwyd oedd cam-drin domestig, rhieni ddim yn cydweithredu â'r cynllun, rhieni'n gwahanu, rhieni'n camddefnyddio sylweddau ac anawsterau iechyd meddwl y rhieni.

### Tudalen 16 o 42

### Presenoldeb Asiantaethau mewn Cynadleddau:







### Tudalen 17 o 42

Mae'r siartiau uchod yn dangos yr asiantaethau a fu'n bresennol mewn Cynadleddau Amddiffyn Plant. Ar gyfartaledd estynnwyd gwahoddiad i 6 aelod o staff asiantaethau i bob cynhadledd a bu 4 yn bresennol.

Roedd 5 adroddiad ysgrifenedig ar gyfartaledd ar gael ym mhob Cynhadledd Amddiffyn Plant.

Trefnwyd dyddiad ar gyfer Cynhadledd Adolygu Amddiffyn Plant ym mhob cynhadledd pan oedd ei angen.

Roedd cworwm ymhob un o'r 21 (100%) Cynhadledd Amddiffyn Plant.

Mewn 1 (5%) Cynhadledd Amddiffyn Plant argymhellwyd galw cyfarfod Grŵp Teulu.

Darparodd Gweithwyr Cymdeithasol adroddiadau ysgrifenedig ar gyfer pob un o'r 21 (100%) cynhadledd. Roedd pop un (100%) o'r adroddiadau a gyflwynwyd mewn Cynadleddau Cychwynnol yn cynnwys cronoleg.

Mynegodd 21 (100%) o weithwyr proffesiynol / asiantaethau eu barn am gofrestru a lefel y perygl ymhob cynhadledd.

Roedd 36 (86%) o benderfyniadau cofrestru Cynhadledd Amddiffyn Plant yn ddienw gyda 6 (14%) o gofrestriadau Cynhadledd Amddiffyn Plant yn benderfyniad mwyafrif.

Roedd 0 (0%) Cynhadledd Amddiffyn Plant wedi nodi bod anghytuno ynghylch diogelwch y Cynllun Amddiffyn Plant ar gyfer diogelu llesiant plentyn ar y Gofrestr Amddiffyn Plant.

Mewn 4 (19%) Cynhadledd Amddiffyn Plant nodwyd bod gofalwr ifanc.

Mewn 4 (19%) Cynhadledd Amddiffyn Plant nodwyd bod diffyg gwybodaeth ynghylch partner y fam.

Mewn 1 (5%) Cynhadledd Amddiffyn Plant nodwyd bod gan y person ifanc anabledd dysgu cymedrol / difrifol; ac mewn 6 (29%) cynhadledd nodwyd bod gan y person ifanc Gynllun Datblygu Unigol.

Mewn 0 (0%) Cynhadledd Amddiffyn Plant nodwyd bod gan y person ifanc anabledd corfforol/nam ar y synhwyrau, ac mewn 7 (33%) nodwyd bod gan y person ifanc broblemau ymddygiad.

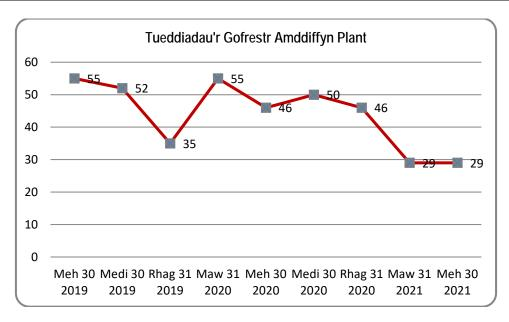
Mewn 7 (33%) Cynhadledd Amddiffyn Plant nodwyd bod gan y person ifanc anawsterau lleferydd/iaith, ac ni chofnodwyd mewn unrhyw gynhadledd (0%) bod y plant wedi'u gwahardd o'r ysgol.

### Tudalen 18 o 42

### **ADRAN 6: Cofrestr Amddiffyn Plant**

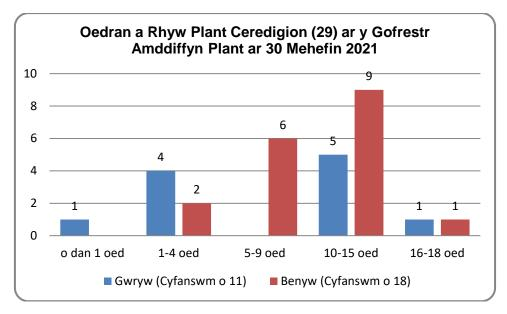
# Mae'r tabl a'r siart isod yn dangos data a thueddiadau'r Gofrestr ar ddiwedd pob chwarter gan ddechrau gyda'r chwarter diweddaraf.

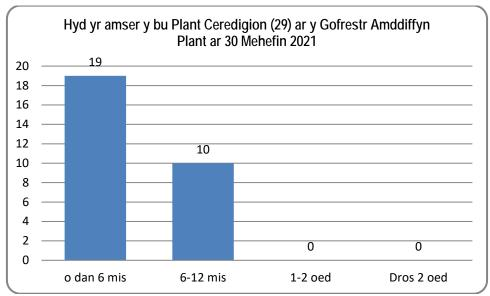
Y Gofrestr Amddiffyn Plant	Nifer y plant o Geredigion wedi'u cofrestru ar y Gofrestr Amddiffyn Plant	Nifer y teuluoedd o Geredigion wedi'u cofrestru ar y Gofrestr Amddiffyn Plant	Nifer y plant wedi'u cofrestru ar y Gofrestr Amddiffyn Plant	Nifer y teuluoedd wedi'u cofrestru ar y Gofrestr Amddiffyn Plant	Cyfanswm y plant wedi'u cofrestru ar y Gofrestr Amddiffyn Plant	Cyfanswm y teuluoedd wedi'u cofrestru ar y Gofrestr Amddiffyn Plant	Cyfanswm y plant o Geredigion wedi'u cofrestru ar y Gofrestr Amddiffyn Plant sydd yn Blant sy'n Derbyn Gofal
30 Mehefin 2021	29	15	13	6	42	21	4
31 Mawrth 2021	29	16	12	6	41	22	5
31 Rhagfyr 2020	46	24	7	5	53	29	5
30 Medi 2020	50	22	4	3	54	25	1
30 Mehefin 2020	46	24	4	2	50	26	4
31 Mawrth 2020	55	26	10	4	65	30	2
31 Rhagfyr 2019	35	20	12	5	47	25	3
30 Medi 2019	52	27	7	3	59	30	4
30 Mehefin 2019	55	31	10	5	65	36	3
31 Mawrth 2019	74	40	4	3	78	44	5
31 Rhagfyr 2018	53	32	2	2	55	34	4
30 Medi 2018	58	36	9	7	67	43	3

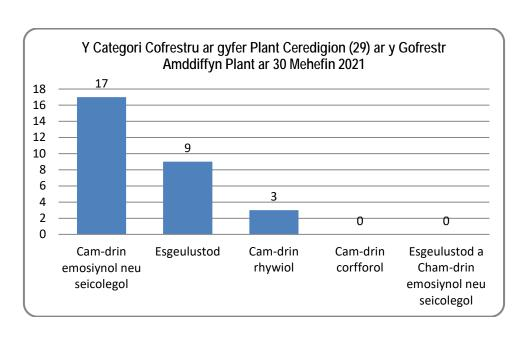


Tudalen 43

### Tudalen 19 o 42







### Page **20** of **42**

Mesur 28 Llywodraeth Cymru – Yr amser ar gyfartaledd y bu pob plentyn ar y Gofrestr Amddiffyn Plant:						
Ar gyfer y Mesur hwn mae'n ofynnol rhoi'r amser ar gyfartaledd mewn diwrnodau calendr y treuliodd pob plentyn ar y Gofrestr cyn eu datgofrestru yn ystod y chwarter dan sylw	Ebrill-Mehefin	211				

	Ebrill-	lon-	Hyd-	Gorff-	Ebrill-	lon-	Hyd-	Gorff-	Ebrill-
	Meh	Maw	Rhag	Medi	Meh	Maw	Rhag	Medi	Meh
	2021	2021	2020	2020	2020	2020	2019	2019	2019
Cyfradd y 10,000 o blant o dan 18 oed	23	23	36	39	36	42	27	40	42

Mesur 27 Llywodraeth Cymru – Nifer y plant a ail-gofrestrwyd ar Gofrestr Amddiffyn Plant yr									
Aw	Awdurdod Lleol o fewn y flwyddyn								
	Ebrill-	lon-	Hyd-	Gorff-	Ebrill-	lon-	Hyd-	Gorff-	
Cynadleddau Cychwynnol	Meh	Maw	Rhag	Medi	Meh	Maw	Rhag	Medi	
	2021	2021	2020	2020	2020	2020	2019	2019	
Nifer y plant a fu ar y gofrestr o'r									
blaen ac a ddatgofrestrwyd dros	0	0	0	0	0	0	1	5	
y 12 mis diwethaf									

### **Dadansoddiad**

Mae nifer y plant ar y Gofrestr ar ddiwedd y cyfnod yn cyfateb â'r chwarter blaenorol. Datgofrestrwyd 17 o blant oedd yn cynnwys 1 teulu gyda 4 o blant, 2 deulu gyda 3 o blant, ac 1 teulu gyda 2 o blant a 5 teulu gydag un plentyn. Fodd bynnag, cafodd 17 o blant eu cofrestru mewn Cynadleddau Cychwynnol Amddiffyn Plant gyda phlentyn arall i'w gofrestru adeg ei eni. Roedd nifer y plant yn y teuluoedd hyn yn cynnwys 1 teulu gyda 6 o blant, 1 teulu gyda 4 o blant, 1 teulu gyda 2 o blant, 5 teulu pellach gydag 1 plentyn, ac 1 teulu gyda phlentyn heb ei eni i'w gofrestru adeg ei eni.

Y categori cofrestru mwyaf yw cam-drin emosiynol ac esgeulustod sy'n adlewyrchu'r ffaith mai cam-drin domestig yw un o'r peryglon pennaf.

Mae'r mwyafrif o blant ar y Gofrestr am gyfnod o hyd at 6 mis.

Mae nifer y merched ar y Gofrestr yn parhau'n uwch na nifer y bechgyn.

Y categori oedran cofrestru mwyaf o hyd yw plant 10-15 mlwydd oed.

### Page 12 Page 45

# ADRAN 7: Cyfarfodydd Strategaeth Amddiffyn Plant a gynhaliwyd o dan Rannau 4 a 5 o Ganllawiau Amddiffyn Plant Cymru Gyfan

Atgyfeiriwyd 21 o blant a chynhaliwyd cyfanswm o 22 o gyfarfodydd strategaeth yn ystod y chwarter.

Cynhaliwyd Cyfarfodydd Strategaeth ar gyfer 4 Plentyn sy'n Derbyn Gofal o Geredigion a 2 Blentyn sy'n Derbyn Gofal o Awdurdod Lleol arall.

Adroddwyd bod 1 Plentyn sy'n Derbyn Gofal o Geredigion sydd wedi'i leoli y tu allan i'r sir wedi bod yn destun Ymholiadau Amddiffyn Plant yn ardal y lleoliad.

Categori o Gyfarfod Strategaeth Amddiffyn Plant (Amgylchiadau Penodol)	Ebrill Cyfarfodydd a gynhaliwyd	Mai Cyfarfodydd a gynhaliwyd	Mehefin Cyfarfodydd a gynhaliwyd	Cyfanswm yr achosion
Perygl o gamfanteisio'n rhywiol ar blant	3	1	2	5
Pryderon am berson sy'n dod i gysylltiad â phlant yn rhinwedd ei swydd	1	7	2	7
Pryderon am ymddygiad rhywiol niweidiol	1	2	2	4
Pryderon ynghylch person ifanc yn mynd ar goll o ofal maeth	0	0	1	1
Cyfanswm y cyfarfodydd	5	10	7	
Cyfanswm yr achosion a drafodwyd yn ystod y chwarter dan sylw				17

### Page 122 de 1246

# ADRAN 8: Cyfarfodydd Rheoli Amlasiantaethol ar Gamfanteisio'n Rhywiol ar Blant (MACSE)

Achos	Ymadael /	Gwryw /	Oedran	Yn y	Cofrestr	Dyddiad	Presenoldeb
Newydd /	Aros yn	Benyw		cartref /	Amddiffyn	у	Asiantaethau
Adolygu	MACSE			mewn	Plant	cyfarfod	
				gofal			
Α	Ymadael	В	13	С	le	30.04.2	CFAST, Addysg,
						1	Yr Heddlu
Α	Ymadael	G	17	С	Na	14.05.2	CFAST, Coleg,
						1	Yr Heddlu, YJPS, Tai
Α	Ymadael	В	16	С	le	16.04.2	CFAST, CAMHS,
						1	Yr Heddlu, YJPS, Tai
Α	Ymadael	В	16	С	Na	11.06.2	CFAST, CAMHS,
						1	Yr Heddlu, YJPS
Α	Parhau	G	15	С	Na	26.05.2	CFAST, lechyd, Yr
						1	Heddlu, Tîm o
							Amgylch y Teulu, Yr
							Heddlu, Addysg,
							YJPS

Ni ddaeth unrhyw achosion newydd i'r cyfarfodydd MACSE yn ystod Chwarter 1 ond roedd 5 achos i'w hadolygu. Roedd 3 achos yn fenywod 13-16 oed ac roedd 2 achos yn wrywod 15-17 oed. Mae dau ar y Gofrestr Amddiffyn Plant, nid yw unrhyw un ohonynt yn Blant sy'n Derbyn Gofal.

### Page 1212 1212 47

# ADRAN 9: Adroddiad yr Heddlu – Cynadleddau Amlasiantaethol Asesu Risg (MARAC)

### **Ebrill**

<u>Ebrill</u>								
Cyfanswm yr achosion oedd		230 o achosion						
yn bodloni meini prawf								
MARAC								
Nifer yr achosion a		125 o achosion	wedi'u had	dolygu				
adolygwyd ac a arweiniodd		75 o achosion	wedi deilli	0				
at gam adolygu MRE								
(Ailddigwydd/Uwchgyfeirio								
MARAC)								
Cyfanswm yr achosion a	í	155 o achosion	wedi'u tra	fod				
gafodd sylw mewn		133 o achosion	wedi deilli	0				
Trafodaethau Dyddiol								
Achosion aeth i MARAC		22 o achosion			_			
Canran yr achosion	:	32.6% wedi arw	vain at ado	lygiad MRE	_			
(Un o feini prawf cyffredinol	57.8% wedi arwain at Drafodaethau Dyddiol							
MARAC)	9	9.5% wedi myn	d i MARAC					
Dadansoddiad o nifer yr	Sir Gaerfyrddin – 85							
achosion yn ôl dosbarth		Ceredigion – 31	L					
	9	Sir Benfro – 55						
	I	Powys – 59						
Nifer y plant ar yr aelwyd		Cyfanswm – 24	3					
	9	Sir Gaerfyrddin	<b>−73</b>					
		Ceredigion – 21	_					
	9	Sir Benfro – 80						
		Powys – 69						
	Wedi	Wedi arwain	MARAC	Amser a				
	arwain at	at		arbedwyd				
	MRE	Drafodaethau		yn mynd i				
		Dyddiol		MARAC				
Sir Gaerfyrddin	32	45	8	(*10 munud yr achos ar	12 awr 30 munud			
Sir Benfro	20 30 5 gyfartaledd) 8 awr 30							
	20 30 3 5 5 7 6 dam 36 munud							
Ceredigion	8	21	2		5 awr 00 munud			
Powys	15	37	7		9 awr			
		, , , , , , , , , , , , , , , , , , ,	,		00 munud			

### Mai

Cyfanswm yr achosion oedd yn bodloni meini prawf	250 o achosion
MARAC	
Nifer yr achosion a	123 o achosion wedi'u hadolygu
adolygwyd ac a arweiniodd	85 o achosion wedi deillio
at gam adolygu MRE	
(Ailddigwydd/Uwchgyfeirio	
MARAC)	

# Pa**Julehen** 48

Cyfanswm yr achosion a	] :	165 o achosion wedi'u trafod							
gafodd sylw mewn	:	142 o achosion wedi deillio							
Trafodaethau Dyddiol									
Achosion aeth i MARAC	7	24 o achosion							
Canran yr achosion	3	34% wedi arwa	in at adoly	giad MRE					
(Un o feini prawf cyffredinol	į	56.8% wedi arw	ain at Draf	fodaethau Dyd	diol				
MARAC)	9	9.6% wedi myn	d i MARAC						
Dadansoddiad o nifer yr	9	Sir Gaerfyrddin	-100						
achosion yn ôl dosbarth		Ceredigion – 29	)						
	9	Sir Benfro – 65							
	1	Powys – 56							
Nifer y plant ar yr aelwyd	Cyfanswm – 253								
		Sir Gaerfyrddin	- 109						
		Ceredigion – 21							
		Sir Benfro – 63							
	1	Powys – 60							
	Wedi	Wedi arwain	MARAC	Amser a					
	arwain at	at		arbedwyd					
	MRE	Drafodaethau		yn mynd i					
		Dyddiol		MARAC					
Sir Gaerfyrddin	38	55	7	(*10 munud yr	15 awr				
	22	40		achos ar gyfartaledd)	30 munud 10 awr				
Sir Benfro	23	40	3	6,74.46.644)	50 munud				
Ceredigion	8								
_					00 munud				
Powys	16	33	7		8 awr 10 munud				

### <u>Mehefin</u>

Cyfanswm yr achosion oedd	319 o achosion	
yn bodloni meini prawf		
MARAC		
Nifer yr achosion a	171 o achosion wedi'u hadolygu	
adolygwyd ac a arweiniodd	132 o achosion wedi deillio	
at gam adolygu MRE		
(Ailddigwydd/Uwchgyfeirio		
MARAC)		
Cyfanswm yr achosion a	187 o achosion wedi'u trafod	
gafodd sylw mewn	163 o achosion wedi deillio	
Trafodaethau Dyddiol		
Achosion aeth i MARAC	24 o achosion	
Canran yr achosion	41.4% wedi arwain at adolygiad MRE	
(Un o feini prawf cyffredinol	51.1% wedi arwain at Drafodaethau Dyddiol	
MARAC)	7.5% wedi mynd i MARAC	
Dadansoddiad o nifer yr	Sir Gaerfyrddin – 85	
achosion yn ôl dosbarth	Ceredigion – 31	
	Sir Benfro – 55	
	Powys – 59	

# Page 126 12 49

Nifer y plant ar yr aelwyd	Cyfanswm – 355 Sir Gaerfyrddin – 136 Ceredigion – 37 Sir Benfro – 121 Powys – 61				
	Wedi arwain at MRE	Wedi arwain at Drafodaethau Dyddiol	MARAC	Amser a arbedwyd yn mynd i MARAC	
Sir Gaerfyrddin	53	63	10	(*10 munud yr achos ar	19 awr 30 munud
Sir Benfro	42	43	5	gyfartaledd)	14 awr 10 munud
Ceredigion	18	23	5		7 awr 10 munud
Powys	19	34	4		8 awr 50 munud

### ADRAN 10: Gwasanaethau Dysgu

### **ADRODDIAD LOG GWASANAETHAU YSGOLION**

### **BWLIO**

Mae data bwlio yn parhau i gael eu casglu yn dymhorol ym mhob cyfarfod Corff Llywodraethu ysgolion. Gweler isod y data a gasglwyd yn nhymor yng Ngwanwyn 2021 a gasglwyd yn ystod y tymor blaenorol sef tymor yr Haf 2021.

Math o Fwlio	Gwanwyn 2021
Gallu	1
Oedran	0
Edrychiad	0
Bioffobig	0
Anabledd	0
Rhyw	0
Homoffobig	0
Plentyn syn Derbyn Gofal	0
Anneuaidd	0
Beichiogrwydd neu Famolaeth	0
Hiliol	0
Crefydd neu Gred	0
Rhywiol	0
Trawsffobig	0
Gofalwr Ifanc	0
E-ddiogelwch	0
Eraill	1
Cyfanswm	2

Yn ystod Gwanwyn 2020, cofnodwyd 43 achosion o fwlio, sydd felly'n cynrychioli gostyngiad sylweddol mewn adrodd/cofnodi. Mae pob Ysgol, ond un, wedi ymateb gyda'u data ar gyfer y tymor hwn.

Adroddiad Rheoli Perfformiad 1/4//21 – 30/6/21

### Page Lette le en 251

### **HYFFORDDIANT**

Mae hyfforddiant Diogelu ac Amddiffyn Plant lefel 1 ar gael fel rhaglen e-ddysgu yn unig a dyma nifer y staff sydd wedi cwblhau'r hyfforddiant hwn yn ystod cyfnod chwarter 4. Yn ogystal, mae nifer y staff sydd wedi cwblhau lefel 2 Amddiffyn Plant yn rhithiol yn ystod y cyfnod hwn wedi'i nodi isod.

Lefel 1	379 (mewnol)	
	40 (allanol)	
Lefel 2	47 (mewnol)	
	10 (allanol)	

### Trais yn erbyn Menywod, Cam-drin Domestig a Thrais Rhywiol (VAWDASV)

Mae 82 aelod o staff mewnol a 6 aelod o staff allanol wedi cwblhau hyfforddiant ar-lein VAWDASV yn ystod cyfnod chwarter 1.

### ADDYSG DDEWISOL GARTREF

Nifer y plant rydych yn ymwybodol ohonynt sydd yn cael eu haddysgu'n ddewisol gartref	Nifer y plant Addysg Ddewisol Gartref sy'n hysbys i'r Awdurdod Lleol sydd wedi cael cynnig ymweliad blynyddol yn ystod y 12 mis diwethaf	Canlyniad
241 (lleihad o 17 ers y cyfnod	97 (cynnydd o 17 ers y cyfnod	Wedi gwrthod – 22
diwethaf)	diwethaf)	Heb fynychu – 28

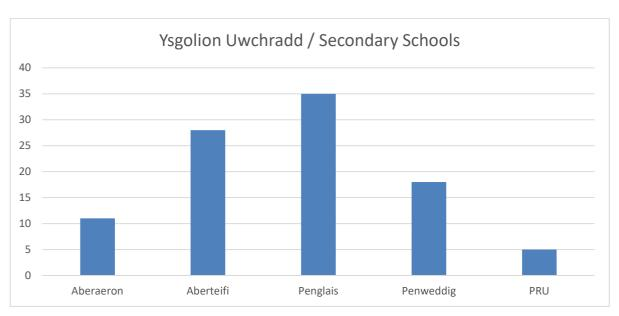
### **PLANT MEWN GOFAL**

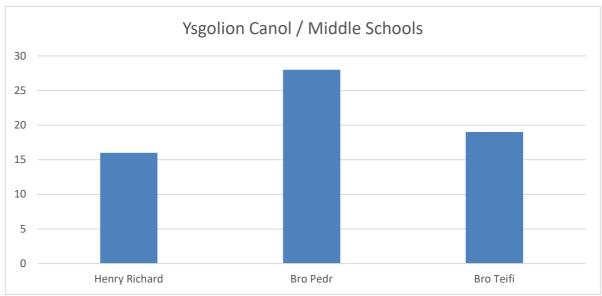
Plant sy'n derbyn gofal yng Ngheredigion o	Ebrill – 47
oedran ysgol statudol	Mai – 46
	Mehefin – 48
Plant sy'n derbyn gofal a leolir y tu allan i'r Sir o	Ebrill – 13
oedran ysgol statudol	Mai – 13
	Mehefin – 13
Plant sy'n derbyn gofal o Awdurdodau Lleol eraill	Ebrill – 38
o oedran ysgol statudol	Mai – 38
	Mehefin – 38

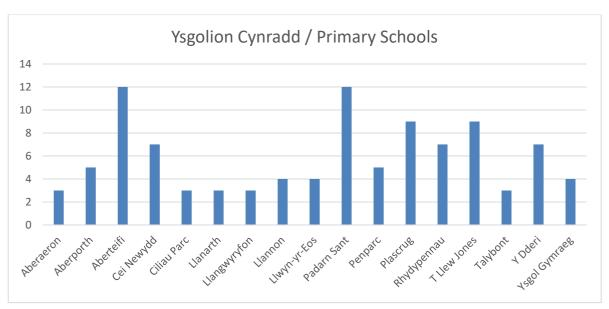
### **CYSYLLTIADAU YSGOLION**

Gweler isod nifer a natur y cysylltiadau a dderbyniwyd gan ysgolion / sefydliadau dysgu a natur y cysylltiadau hynny yn ystod cyfnod Chwarter 1.

### Page 1280 e42 52

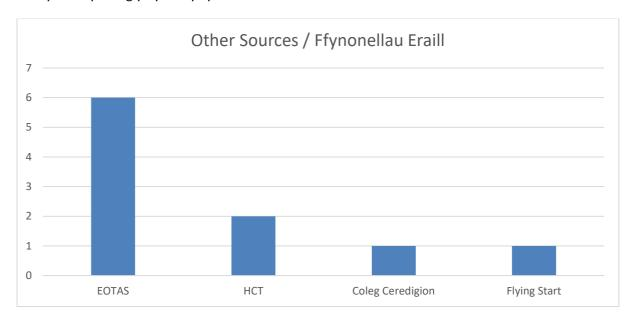


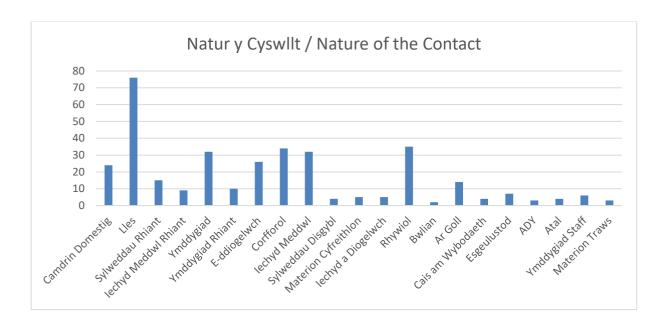




### 

Sylwer, roedd 30 o ysgolion cynradd wedi cysylltu yn ystod chwarter 1, ond oherwydd y nifer uchel nid oedd modd cynnwys pob Ysgol ar un tabl. Felly mae'r uchod yn nodi'r Ysgolion oedd wedi cysylltu fwy na dwywaith yn unig yn ystod y cyfnod.



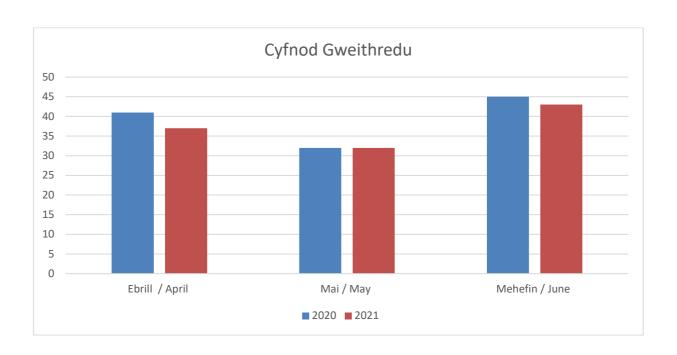


Oherwydd y nifer fawr o resymau a roddwyd ar gyfer cysylltu, mae rhai wedi cael eu grwpio gyda'i gilydd fel y nodir isod er mwyn gallu cyflwyno'r wybodaeth yn fwy eglur ar y siart.

Arfau	
Cais am wybodaeth	
Cam-drin Domestig	
Corfforol	

## Padustalen254

E-ddiogelwch	Gan gynnwys camddefnydd ffonau symudol/rhyngrwyd. Anfon
	negeseuon/Iluniau/fideos anweddus
Esgeulustod	Gan gynnwys amodau'r cartref, problemau ariannol a goruchwyliaeth
Gofal	anaimora goruchwynaeth
lechyd a Diogelwch	
lechyd Meddwl Disgyblion	Gan gynnwys cam-drin emosiynol.
lechyd Meddwl Rhieni	, , , , , , , , , , , , , , , , , , ,
Lles	Gan gynnwys plant sydd ar goll, presenoldeb, tor-berthynas, gofalwyr ifanc, anawsterau cysylltu yn ystod y cyfnod clo, problemau
	cysylltu rhwng rhieni.
Materion Cyfreithiol	
Atal	
Rhywiol	Gan gynnwys perthnasoedd amrywiol a Chamfanteisio'n Rhywiol ar Blant.
Sylweddau Disgyblion	Gan gynnwys camddefnyddio cyffuriau ac alcohol.
Sylweddau Rhieni	Gan gynnwys camddefnyddio cyffuriau ac alcohol.
Materion Traws	
Ymddygiad Disgybl	
Ymddygiad Rhiant	Gan gynnwys rhieni yn y carchar
Ymddygiad Staff	Gan gynnwys unrhyw gwynion neu sylwadau
	ynghylch ymddygiad aelod staff ysgolion a/neu sydd yn gysylltiedig ag ysgolion Ceredigion



### **ADRAN 11: lechyd**



### Adroddiad Diogelu Bwrdd Iechyd Prifysgol Hywel Dda i'r Grwpiau Gweithredol Lleol

### Chwarter 1 2021/22

Mae'r adroddiad hwn yn rhoi gwybodaeth i'r Grwpiau Gweithredol Lleol am y datblygiadau o ran diogelu ym Mwrdd Iechyd Prifysgol Hywel Dda yn ystod chwarter 1, 2021/22.

### **Diogelu Oedolion**

Mae'r Tîm Diogelu Oedolion yn falch i groesawu aelod newydd o'r tîm, Jodie Dennis, fel yr Ymarferydd Arbenigol Diogelu.

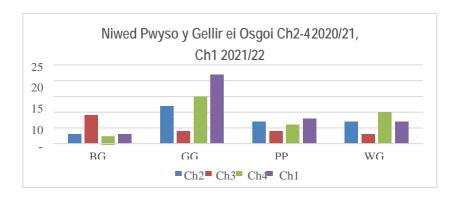
### Chwarter 1 2021/22 Archwiliad Niwed Pwyso y Gellir ei Osgoi Ysbyty Aciwt

Mae nifer yr achosion o niwed pwyso y gellir ei osgoi ar draws y 4 safle Ysbyty yn ystod Chwarter 1 yn gyfanswm o bedwar deg o achosion y gellir eu hosgoi. Mae hyn yn gynnydd o saith achos yn Chwarter 4 2020/21 ac yn ganlyniad rhannol i'r cyfarfodydd craffu ychwanegol a'r achosion o'r chwarteri blaenorol a drafodwyd yn y cyfarfodydd hyn.

- Roedd 32 o'r achosion a adroddwyd yn achosion gradd 1 neu 2, ac ni fyddai'r graddau hyn wedi'u hadrodd i'r Tîm Diogelu cyn cyflwyno Deddf Gwasanaethau Cymdeithasol a Llesiant (Cymru).
- Cafodd 2 eu cofnodi fel gradd 3.
- Cafodd 5 eu cofnodi fel Niwed i Feinweoedd Dwfn (SDTI).
- Un SDTI/methu graddio. Golyga hyn nad oedd yr ymarferydd yn gallu rhoi
  gradd ar y pryd ac ni ddilynwyd y rhain i fyny. Gallai hyn fod oherwydd bod y
  claf yn dod at derfyn ei fywyd ac wedi marw cyn i natur y niwed ddod i'r
  amlwg, neu oherwydd bod y claf wedi symud o ddalgylch y Bwrdd lechyd.
  Nid yw'n anghyffredin i niwed pwyso gael ei adrodd fel SDTI, ac yna o fewn
  ychydig ddyddiau daw i'r amlwg ei fod yn niwed gradd 1 neu 2.

Cyn cyflwyno Deddf Gwasanaethau Cymdeithasol a Llesiant (Cymru), byddai'r achos SDTI/methu graddio wedi cael ei gyfeirio at y Tîm Diogelu ac o bosib rhai o'r grŵp SDTI.

### Padeustalen 56



### **Diogelu Plant**

Bwrdd Iechyd Prifysgol Hywel Dda yw'r unig Fwrdd Iechyd yn GIG Cymru sydd â Chronfa Ddata Rhannu Gwybodaeth Diogelu mewn Bydwreigiaeth. Mae'r system hon yn darparu dull diogel a chadarn ar gyfer rhannu gwybodaeth â gweithwyr proffesiynol eraill a darparu llwybr archwilio sefydliadol.

Yn dilyn archwiliad ar gydymffurfio â'r Weithdrefn Rhannu Gwybodaeth Diogelu mewn Beichiogrwydd (SIP) yn 2020, mae datblygiadau pellach wedi cael eu rhoi ar waith ar Gronfa Ddata Diogelu mewn Bydwreigiaeth a'r weithdrefn gysylltiedig. Bydd hyn yn sicrhau bod yr holl famau beichiog sy'n cael mynediad at wasanaethau bydwreigiaeth yn cael eu cynnwys yn y broses rhannu gwybodaeth i ddarparu proses gyffredinol a chadarn, a sicrhau yr un pryd bod diogelu yn cael ei ystyried ym mhob achos.

Mae gweithdrefn y Bwrdd lechyd wedi cael ei defnyddio i lywio templed arfer da ar gyfer Byrddau lechyd eraill yn GIG Cymru.

Croesawodd y Tîm Diogelu aelod newydd o'r tîm, Bronwen Dart, Nyrs Arbenigol Diogelu.

### Plant sy'n Derbyn Gofal

Cyflwynodd y Nyrs Arweiniol Plant sy'n Derbyn Gofal rôl y Nyrs Plant sy'n Derbyn Gofal mewn Cartrefi Preswyl i'r Rhwydwaith Diogelu GIG Cymru yn Awst 2021. Roedd Jen Keenan Pugh wedi cynhyrchu fideo yn trafod rhai astudiaethau achos fel rhan o'r cyflwyniad.

Mae cynnydd yn cael ei wneud wrth roi WCCIS ar waith o fewn y Tîm Iechyd Plant sy'n Derbyn Gofal.

### Camfanteisio'n rhywiol ar blant / Cam-drin plant yn rhywiol

Rydym yn trefnu i hyfforddiant pellach gael ei gyflwyno gan Stop it Now.

Mae cyflwyniad 7 munud ar Ymddygiadau Rhywiol Niweidiol wedi cael ei ddosbarthu gyda dolenni at hyfforddiant a ariannwyd gan Lywodraeth Cymru ac adnoddau cysylltiedig.

### Trais yn erbyn Menywod, Cam-drin Domestig a Thrais Rhywiol

Cyflwynodd yr Ymarferydd Arweiniol Trais yn erbyn Menywod, Cam-drin Domestig a Thrais Rhywiol a Diogelu weithdy Dysgu dros Ginio ar gam-drin domestig a phobl hŷn ar Ddiwrnod Ymwybyddiaeth Cam-drin Pobl Hyn y Byd ar 15 Mehefin 2021 ac roedd nifer da yn bresennol.

Adroddiad Rheoli Perfformiad 1/4//21 – 30/6/21

### Padelstalen257

Yn Sir Gaerfyrddin rydym yn gweithio gyda chydweithwyr Gofal Sylfaenol i symud ymlaen â gweithredu'r cynllun peilot IRIS sy'n mynd trwy'r broses dendro.

O fewn Ceredigion a Sir Benfro, mae'r Ymarferydd Arweiniol ar gyfer Trais yn erbyn Menywod, Cam-drin Domestig a Thrais Rhywiol a Diogelu wedi datblygu cysylltiadau â sefydliadau trydydd sector sy'n awyddus i weithio gyda Gofal Sylfaenol i wella'r prosesau atgyfeirio lleol ar gyfer cleifion sy'n datgelu o fewn lleoliadau Gofal Sylfaenol.

Mae Gwasanaeth Cam-drin Domestig Gorllewin Cymru (WWADAS) wedi cynnig mynychu arferion i ddarparu hyfforddant ac adnoddau a gwybodaeth am eu prosesau atgyfeirio. Caiff hyn ei ddarparu trwy'r cyfarfodydd clwstwr ac i bractisau unigol yn ôl y gofyn.

Yn Sir Benfro, mae'r gwasanaeth cam-drin domestig arbenigol, Pobl,. hefyd wedi cytuno i ddarparu hyfforddiant i staff Gofal Sylfaenol. Maent hefyd yn ceisio symleiddio'r prosesau atgyfeirio yn benodol ar gyfer atgyfeiriadau Gofal Sylfaenol.

### **Cymhwysedd Diogelu**

Cafodd archwiliad ei gynnal i sefydlu cydymffurfiaeth â'r Llyfrynnau Cyflawni Cymhwysedd a ddefnyddir mewn Hyfforddiant Diogelu Plant ac Oedolion. Mae'r llyfrynnau yn ddull a ddefnyddir i ddarparu tystiolaeth i ddangos bod staff, yn ogystal â'r hyfforddiant ffurfiol, yn cwblhau addysg ychwanegol i arddangos y cymhwysedd gofynnol fel yr amlinellir yn y Dogfennau Rhyngolegol. Nododd yr archwiliad nifer o gyfleoedd ar gyfer gwella, ac mae llawer ohonynt wedi cael eu rhoi ar waith, tra bo eraill yn gofyn am ddull mwy hirdymor. Caiff yr archwiliad ei ailadrodd pan fydd newidiadau wedi cael eu hymgorffori'n briodol i ddarparu tystiolaeth ar gyfer effeithiolrwydd.

### Cylchlythyr Haf Diogelu

Roedd y cylchlythyr haf wedi canolbwyntio ar bob math o gamfanteisio i godi ymwybyddiaeth holl weithwyr y Bwrdd Iechyd.

### Cynhadledd Nyrsio a Bydwreigiaeth

Mae'r Tîm Diogelu Corfforaethol wedi cyflwyno pedwar bwrdd darlunio i Gynhadledd Nyrsio a Bydwreigiaeth y Bwrdd Iechyd sydd i'w gynnal 16 Medi 2021.

- Cronfa Ddata Rhannu Gwybodaeth Diogelu mewn Beichiogrwydd
- Rôl Swyddog Cymorth Cam-drin Domestig
- Darparu Hyfforddiant Diogelu Arloesol trwy Microsoft Teams
- Nyrs Plant sy'n Derbyn Gofal mewn Cartrefi Preswyl

Page **34** of **42** 

# ADRAN 12: Gwasanaethau Arbenigol lechyd Meddwl Plant a'r Glasoed (S-CAMHS)

### Adroddiad Diweddaru S-CAMHS ar gyfer CYSUR

Yn unol â dogfen Llywodraeth Cymru "Canllawiau Derbyn", mae Bwrdd Iechyd Prifysgol Hywel Dda wedi rhoi Polisi / Llwybr Derbyn cadarn yn ei le yn amlinellu'r broses ar gyfer derbyn unrhyw berson ifanc i'r Ward Iechyd Meddwl Oedolion. Mae'r canllawiau yn datgan bod rhaid i'r Bwrdd Iechyd gael Uned ddynodedig, ac o fewn Bwrdd Iechyd Prifysgol Hywel Dda yr uned ddynodedig yw Ward Morlais ar gampws Ysbyty Glangwili.

Mae protocol newydd wedi cael ei gymeradwyo i fodloni'r gofyniad statudol hwn a fydd yn sicrhau cydymffurfiaeth yn erbyn disgwyliadau Llywodraeth Cymru.

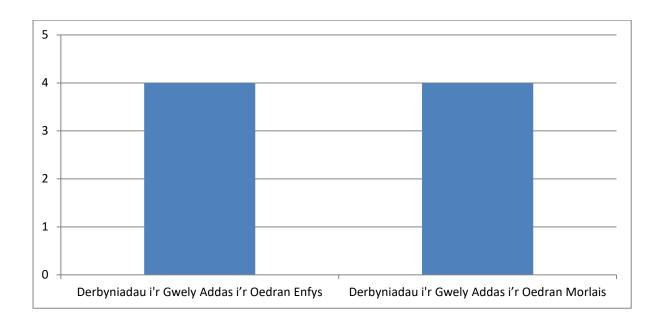
Gall cael eich derbyn i ward iechyd meddwl oedolion fod yn brofiad brawychus a gwneir pob ymdrech i ystyried y dewis arall lleiaf cyfyngol ar gyfer derbyn cleifion. Yn y mwyafrif o achosion caiff person ifanc ei dderbyn i'r uned ddynodedig ar Ward Cilgerran wedi'i gefnogi gan staff o'r uned iechyd meddwl.

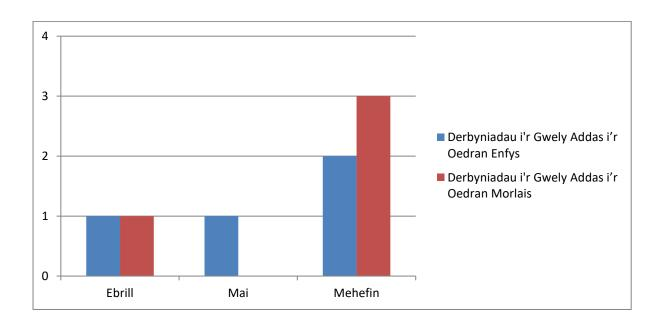
Yn unol â'r canllawiau, mae'r staff wedi derbyn hyfforddiant ychwanegol ar ddiogelu pobl ifanc ac, yn ogystal, mae staff ar Ward Morlais i gyd wedi cwblhau'r canlynol:

- Hyfforddiant Diogelu Plant Lefel 3
- Wedi derbyn tystysgrif DBS manylach dilys
- Wedi cwblhau hyfforddiant penodol ar anghenion emosiynol ac iechyd meddwl plant a phobl ifanc
- Hyfforddiant ar y Ddeddf Iechyd Meddwl a Deddf Gwasanaethau Cymdeithasol a Llesiant (Cymru) 2014

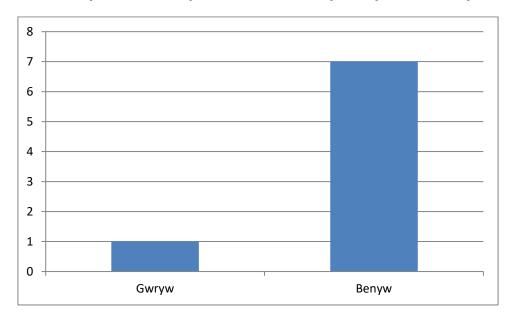
Rhaid i bawb a dderbynnir i wely iechyd meddwl gael ei adrodd, yn fewnol i gychwyn, fel DATIX, a dilynir hyn gan adroddiad Digwyddiad Anffafriol Difrifol i'r Uned Gyflenwi yn unol â'r ddogfen Canllawiau Derbyn Llywodraeth Cymru.

Chwarter 1 Derbyniadau i wely addas i'r oedran yr Enfys / Morlais ar y Ward lechyd Meddwl Oedolion ar safle Ysbyty Glangwili:

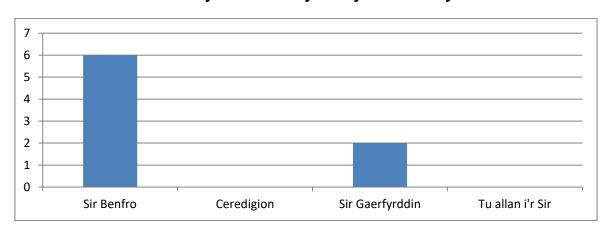




### Chwarter 1 Derbyniadau i wely addas i'r oedran yr Enfys / Morlais yn ôl rhyw:



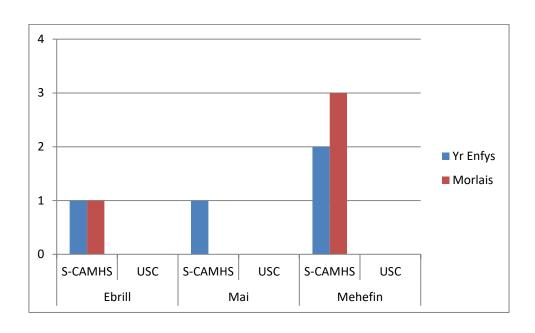
### Chwarter 1 Derbyniadau i wely'r Enfys / Morlais yn ôl ardal:



# Derbyniadau i Wely Addas i Oedran Paediatreg (Uned yr Enfys, ddim yn adroddadwy)

Mae cofnodion arbenigol CAMHS ar gyfer Chwarter 1 wedi'u hamlinellu uchod gyda chyfanswm o 8 wedi'u derbyn, gyda 4 wedi'u derbyn i'r gwely pediatrig a 4 wedi'u derbyn i'r Ward Iechyd Meddwl Oedolion (Morlais).

### Chwarter 1 Derbyniadau i Ward Enfys / Morlais wedi'i rannu yn ôl tîm derbyn:



### Statws lechyd Meddwl

Cafodd 1 unigolyn ei dderbyn o dan Adran 2 o'r Ddeddf Iechyd Meddwl yn ystod y cyfnod adrodd hwn.

### Canlyniadau Derbyn

	Wedi'i ryddhau i'w gartref	Ei dderbyn i ward arall	Aros ar y ward
Yr Enfys	4	0	0
Morlais	3	1	0

### Derbyn cleifion hunan-niweidio

O fewn Bwrdd Iechyd Prifysgol Hywel Dda mae systemau cadarn yn eu lle i S-CAMHS ddarparu asesiad iechyd meddwl, yn dilyn atgyfeiriad gan y ward bediatrig, lle mae unrhyw berson ifanc yn cael ei dderbyn yn dilyn achos o hunan-niweidio. Yn gyffredinol y rheswm am ei dderbyn yw gorddos ond gall fod yn dilyn achos bwriadol o dorri'r croen neu geisio crogi ei hun.

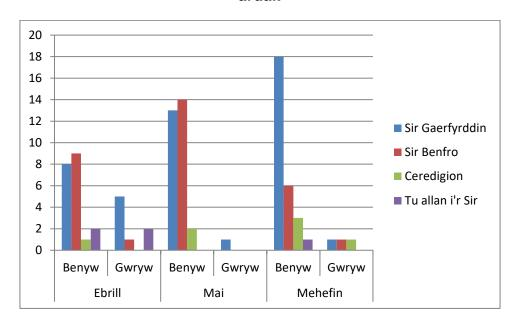
Adroddiad Rheoli Perfformiad 1/4//21 – 30/6/21

### Page 38 of 42

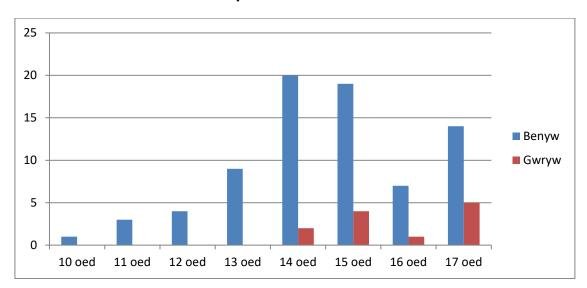
Bydd pob achos o orddos/hunan-niweidio yn cael apwyntiad dilynol o fewn tri diwrnod gwaith i fonitro risg a darparu cymorth. Mae llwybr cadarn yn ei le ynghyd ag arweiniad ar gyfer derbyn yr holl bobl ifanc sy'n cyflwyno eu hunain yn dilyn hunan-niweidio er mwyn gallu cytuno ar asesiad iechyd meddwl cynhwysfawr a rheoli risg. Lle y bo'n briodol, gellir ystyried atgyfeirio i'r tîm diogelu a/neu'r Gwasanaethau Cymdeithasol.

Mae'r tabl canlynol yn rhoi manylion am y nifer a dderbyniwyd yn dilyn hunanniweidio bwriadol Chwarter 4 2020-2021 ar gyfer y 3 Ardal Awdurdod Lleol:

Chwarter 1 Ystadegau hunan-niweidio / gorddos wedi'u rhannu yn ôl rhyw ac ardal:



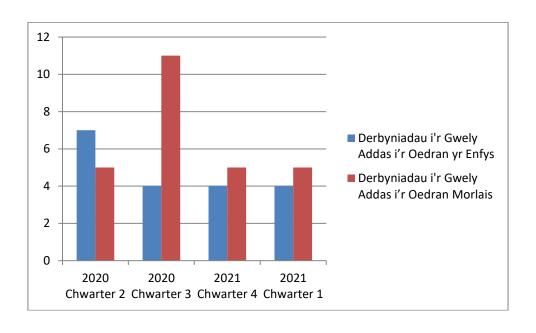
Chwarter 1 Ystadegau hunan-niweidio / gorddos wedi'u rhannu yn ôl rhyw a phroffil oedran:



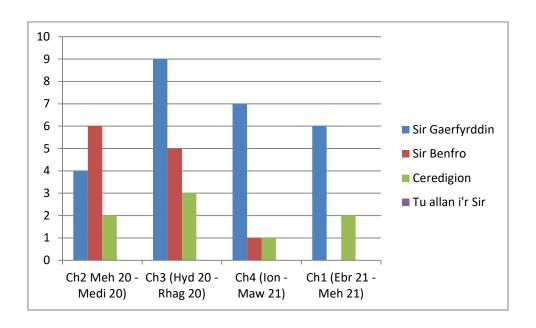
Tudalen 63

### Page **39** of **42**

### Data Cymhariaeth (12 mis diwethaf) - Gwely Addas i'r Oedran



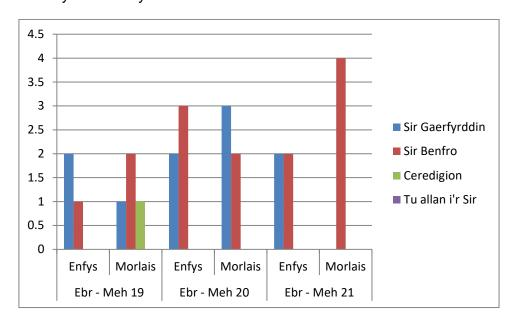
### Tueddiadau Derbyn yn ôl ardal (12 mis diwethaf)



### Page 40 of 42

### Cymhariaeth Derbyn Blynyddol yn ôl ardal

Mae'r graff canlynol yn cymharu'r nifer a dderbyniwyd ar gyfer Chwarter 1 2021/2022 yn erbyn y nifer a dderbyniwyd ar gyfer yr un chwarter yn 2020/2021 a 2020/2019, wedi'i ddiffinio ymhellach yn ôl ardal.



### **Eiriolaeth**

Yn unol â Mesur Iechyd Meddwl (Cymru) 2012, disgwylir i'r Byrddau Iechyd sicrhau bod mynediad i Wasanaethau Eiriolaeth yn ei le, yn unol â Rhan 4 y Mesur, ar gyfer unrhyw unigolyn a dderbynnir i'r ysbyty. Gofynnir i bob person ifanc a dderbynnir i Ward Morlais a hoffent gael mynediad i Eiriolwr Iechyd Meddwl Annibynnol. Y targed perfformiad disgwyliedig yw bod 100% o gleientiaid yn cael cynnig hyn a bod y wybodaeth yn cael ei chofnodi a'i hadrodd trwy ein Dadansoddwr Gwybodaeth.

Ar Ward Cilgerran mae gwybodaeth yn cael ei darparu i bobl ifanc pan gânt eu derbyn ar argaeledd mynediad at y Gwasanaeth Eiriolaeth. Fodd bynnag, nid yw'r safon perfformiad uchod yn gymwys, felly nid yw data yn cael eu casglu fel mater o arfer.

Angela Lodwick Pennaeth S-CAMHS – Gorffennaf 2021

# GRŴP GWEITHREDOL LLEOL CYSUR CEREDIGION

Adroddiad Rheoli Perfformiad – Diogelu Oedolion

**Chwarter: 1** 

1.4.21 - 30.6.21

### CYNGOR SIR CEREDIGION

Pwyllgor Cydlynu Trosolwg a Chraffu Adroddiad i'r:

Dyddiad y cyfarfod: 1 Rhagfyr 2021

Teitl: Adroddiad Blynyddol Trosolwg a Chraffu 2020/2021

Pwrpas vr adroddiad: Rhoi gwybodaeth am waith y Pwyllgorau Trosolwg a

Chraffu yn ystod 2020/2021

Mae'r Adroddiad Blynyddol Trosolwg a Chraffu yn amlinellu'r prif faterion a ystyriwyd gan y pum Pwyllgor Trosolwg a Chraffu yn ystod 2020/2021.

Mae dyletswydd statudol ar Awdurdodau Lleol i gyhoeddi adroddiad blynyddol ynglŷn â gwaith y Pwyllgorau Trosolwg a Chraffu. Cyhoeddir yr Adroddiad Blynyddol ar y dudalen we ynghylch Trosolwg a Chraffu ar wefan y Cyngor.

Argymhelliad / Gofynnir i'r pwyllgor nodi'r wybodaeth sydd yn yr **Argymhellion:** 

adroddiad cyn i'r adroddiad cael ei cyflwyno i'r Cyngor ar

9 Rhagfyr.


Er mwyn bodloni'r gofyniad statudol i gyhoeddi adroddiad Rheswm dros y

penderfyniad: blynyddol am y Pwyllgorau Trosolwg a Chraffu.

**Swyddogion Adrodd:** Lisa Evans, Swyddog Safonau a Chraffu

Dwynwen Jones, Swyddog Trosolwg a Chraffu

Dyddiad: 18 Hydref 2021





# Cyngor Sir Ceredigion Adroddiad Blynyddol Trosolwg a Chraffu 2020/21



### Cyflwyniad

### **BETH YW TROSOLWG A CHRAFFU?**

Mae pwyllgorau craffu'n rhan o'r ffordd y mae llywodraeth leol yn gweithredu yng Nghymru. Ochr yn ochr â'r gofyniad i sefydlu gweithrediaeth sy'n gwneud penderfyniadau, mae Deddf Llywodraeth Leol 2000 hefyd yn peri iddi fod yn ofynnol sefydlu un neu ragor o bwyllgorau craffu i ddwyn y penderfynwyr i gyfrif, i hybu gwelliannau, i weithredu fel llais y gymuned, ac i gynorthwyo â'r gwaith o lunio ac adolygu polisïau.

Mae'r Ganolfan Craffu Cyhoeddus yn argymell pedair prif egwyddor i gynorthwyo Aelodau i ymgymryd â gwaith craffu effeithiol:

- i. Herio'r rheini sy'n llunio polisïau ac yn gwneud penderfyniadau fel 'cyfaill beirniadol':
- ii. Sicrhau bod llais a phryderon y cyhoedd a chymunedau'n cael eu clywed;
- iii. Sicrhau mai 'llywodraethwyr annibynnol eu meddwl' sy'n arwain ac yn perchnogi'r broses graffu;
- iv. Sicrhau bod y broses yn seiliedig ar dystiolaeth ac yn hybu gwelliannau i wasanaethau cyhoeddus.

Mae'r Canllawiau Statudol i Gynghorau Sir a Chynghorau Bwrdeistref Sirol yng Nghymru ar Drefniadau Gweithrediaeth a Threfniadau Amgen (2006) yn nodi "bod pwyllgorau trosolwg a chraffu yn rhan hanfodol ac annatod o drefniadau gweithrediaeth".

Ym mis Ionawr 2017, cyhoeddodd Llywodraeth Cymru bapur gwyn o'r enw *Diwygio llywodraeth leol: cadernid ac adnewyddiad.* Roedd y papur gwyn yn gofyn am sylwadau ar gynigion i beri iddi fod yn orfodol gweithio ar sail ranbarthol i ddarparu gwasanaethau amrywiol, i fynd i'r afael â materion gweithlu, ac i fynd ati i ddiwygio'r drefn etholiadol. Ers hynny, mae Llywodraeth Cymru wedi cyhoeddi papur gwyrdd sy'n egluro ei dyheadau ac yn amlinellu datganiad o'i bwriad i gryfhau ac i rymuso llywodraeth leol yng Nghymru. Mae'r cynigion hyn yn amlinellu dull o sicrhau y bydd modd i lywodraeth leol fynd ati yn y dyfodol "i ddarparu gwasanaethau cyhoeddus cryfach, mwy cadarn a chynaliadwy, gydag atebolrwydd democrataidd yn graidd iddi".

Pan darodd y pandemig, ffocws Cyngor Sir Ceredigion oedd amddiffyn ei breswylwyr a pharhau i weithredu ei swyddogaethau allweddol. Yn ystod y cyfnod hwn rydym wedi dysgu craffu o bell, cynnal agwedd hyblyg tuag at ein rhaglenni blaen ac addasu i flaenoriaethau sy'n newid. Mae gweithio o bell wedi ein dysgu i symleiddio prosesau, cynnal ansawdd tra'n cynyddu ein hyblygrwydd a'n ystwythder. Ailddechreuodd Pwyllgorau Craffu eu rhaglenni gwaith o fis Medi 2020. Mae pwyllgorau wedi cyfarfod yn rheolaidd ac yn parhau gyda'r gwaith craffu a flaenoriaethir.

Mae'r adroddiad blynyddol hwn yn llawer byrrach na blynyddoedd blaenorol. Roedd hyn fel na wnaethom roi unrhyw faich gormodol ar ein Swyddogion a'n Partneriaid a oedd yn rhan o broses ymateb ac adfer Covid.

Mae'n wir dweud bod y pandemig wedi cael ac yn parhau i ael effaith ar fywydau pobl, ein cymunedau a'r modd y mae'r Cyngor yn darparu ei wasanaethau. Mae rheoli'r ymateb brys i'r pandemig, y Cyfnod Adferiad a'r normal newydd yn gyfnod hynod heriol ir Cyngor a phob sefydliad sector cyhoeddus arall ledled Cymru wrth i ni barhau i wynebu heriau argyfwng Covid-19.. Mae hyn wedi golygu bod y Cyngor wedi gorfod newid ei ffordd o weithio oherwydd yr argyfwng iechyd byd-eang hwn.

### **GALW PENDERFYNIADAU I MEWN**



Pan wneir penderfyniad gan y Cabinet, aelod o'r Cabinet neu un o bwyllgorau'r Cabinet, neu pan wneir penderfyniad dan drefniadau ar y cyd, bydd y penderfyniad yn cael ei gyhoeddi, gan gynnwys drwy ddulliau electronig lle bo hynny'n bosibl, a bydd ar gael ym mhrif swyddfeydd y Cyngor cyn pen dau ddiwrnod gwaith ar ôl iddo gael ei wneud fel rheol. Bydd y sawl sy'n gyfrifol am gyhoeddi'r penderfyniad yn anfon copi o'r cofnodion at yr Aelodau cyn pen dau ddiwrnod gwaith. Bydd yr hysbysiad yn dangos dyddiad cyhoeddi'r penderfyniad ac yn nodi y bydd yn dod i rym, ac y gellir ei roi ar waith, ar ôl i bum diwrnod gwaith fynd heibio ar ôl cyhoeddi'r penderfyniad, oni bai fod tri aelod o'r Pwyllgor Trosolwg a Chraffu y mae ei gylch gorchwyl yn gysylltiedig â phenderfyniad y Cabinet (fel y nodir yn Erthygl 6 o Ran 2 o'r Cyfansoddiad) neu chwe Aelod Etholedig o'r Cyngor a Chadeirydd y Pwyllgor hwnnw, yn gwrthwynebu'r penderfyniad a'i alw i mewn. Ceir mwy o wybodaeth am y broses o alw penderfyniadau i mewn ar dudalen 211 o Gyfansoddiad y Cyngor. <a href="https://www.ceredigion.gov.uk/eichcyngor/ynglyn-cyngor/cyfansoddiad-y-cyngor/">https://www.ceredigion.gov.uk/eichcyngor/cyfansoddiad-y-cyngor/</a>

Ni dderbyniodd Cyngor Sir Ceredigion unrhyw gais i alw mewn penderfyniadau yn ystod cyfnod yr adrodd hwn.

### Y PWYLLGORAU

Ceir pum pwyllgor trosolwg a chraffu thematig:



• Cydlynu

Cymunedau Ffyniannus





Cymunedau sy'n Dysgu



Cymunedau Iachach



Adnoddau Corfforaethol

O dan adran 21 o Ddeddf Llywodraeth Leol 2000, rhoddir pwerau adolygu a chraffu eang i'r pwyllgorau, ynghyd â'r gallu i lunio adroddiadau ac i wneud argymhellion o ran unrhyw fater sy'n berthnasol i'r ardal a'i thrigolion. Yn ôl y canllawiau, swyddogaethau'r cynghorwyr sy'n ymgymryd â gwaith trosolwg a chraffu yw:

- i. dal y weithrediaeth yn atebol am arfer swyddogaethau'r weithrediaeth yn effeithlon yn arbennig perfformiad y weithrediaeth o'i fesur yn erbyn y safonau, yr amcanion a'r targedau a nodir yn y polisïau a'r cynlluniau y mae'n eu gweithredu;
- ii. helpu i wella ac i ddatblygu polisïau'r cyngor drwy bwyso a mesur a ydynt yn cyrraedd yr amcanion a nodwyd, a yw'r polisïau hynny a'r ffordd y maent yn cael eu gweithredu yn adlewyrchu anghenion a blaenoriaethau'r cymunedau lleol a thrwy gyflwyno adroddiadau ac argymhellion i'r weithrediaeth neu i'r cyngor llawn;
- iii. adolygu materion sy'n effeithio ar ardal yr awdurdod neu ei thrigolion a chyflwyno adroddiadau arnynt;

iv. edrych a yw'r systemau y mae'r weithrediaeth wedi'u sefydlu i gyflwyno'i swyddogaethau yn gadarn ac yn cael eu parchu'n iawn.

Yn ychwanegol at hyn, gallant adolygu sut y mae'r swyddogaethau anweithredol yn cael eu cyflawni a llunio adroddiadau am faterion o ddiddordeb lleol mwy cyffredinol. Gallent gyplysu hyn â phŵer yr awdurdod o dan Ran 1 o'r Ddeddf i hybu lles economaidd, cymdeithasol ac amgylcheddol drwy nodi meysydd y gallai'r weithrediaeth roi sylw iddynt gan ddefnyddio'r pŵer hwn.

Mae canllawiau Mesur Llywodraeth Leol (Cymru) 2009 yn nodi bod gan swyddogaeth graffu unrhyw awdurdod rôl glir yn ei brosesau gwella, a hynny fel rhan o'i swyddogaeth i ddwyn penderfynwyr a llunwyr polisïau i gyfrif yn lleol, a'i swyddogaeth llunio polisïau. Dylai hyn gynnwys:

- craffu ar y prosesau y mae awdurdod wedi mynd trwyddynt wrth gyflawni'r ddyletswydd gyffredinol i wella;
- ii. craffu ar addasrwydd y sefydliad i gyflawni'r ddyletswydd gyffredinol i wella;
- iii. craffu ar y prosesau y mae awdurdod wedi mynd trwyddynt wrth ddewis ei amcanion gwella, gan gynnwys adolygu lefel yr ymgysylltu â rhanddeiliaid;
- iv. craffu ar fonitro'r cynnydd wrth gyflenwi amcanion gwella'r awdurdod;
- v. hyrwyddo arloesi trwy herio'r drefn ac annog gwahanol ffyrdd o feddwl ac opsiynau cyflenwi.

O dan adran 35 o Ddeddf Llesiant Cenedlaethau'r Dyfodol (Cymru) 2015, mae'n ofynnol i bob awdurdod lleol sicrhau bod gan ei bwyllgorau trosolwg a chraffu bŵer i graffu ar y penderfyniadau a wneir gan Fwrdd Gwasanaethau Cyhoeddus ardal yr awdurdod lleol, neu'r camau a gymerir ganddo, pan fydd yn arfer ei swyddogaethau.

Yn ystod y flwyddyn adrodd flaenorol, bu aelodau'r Pwyllgor Cydlynu Trosolwg a Chraffu'n trin a thrafod materion a oedd yn ymwneud â chraffu ar waith Bwrdd Gwasanaethau Cyhoeddus Ceredigion (y Bwrdd).

I gydymffurfio â'r ddeddfwriaeth ac i sicrhau bod trefniadau trosolwg a chraffu effeithiol ar waith ar gyfer y Bwrdd, cytunwyd y byddai Pwyllgor Cydlynu Trosolwg a Chraffu Cyngor Sir Ceredigion yn gyfrifol am gael trosolwg ar effeithiolrwydd cyffredinol y Bwrdd.

Cytunodd Pwyllgor Cydlynu Trosolwg a Chraffu Cyngor Sir Ceredigion i ddefnyddio'r dull a ganlyn i gael trosolwg ar effeithiolrwydd cyffredinol y Bwrdd.

- i. Adolygu'r penderfyniadau a wnaed neu'r camau a gymerwyd gan y Bwrdd, neu graffu arnynt, drwy wneud yr hyn a ganlyn:
  - Gweithredu fel ymgynghorai ffurfiol ar gyfer yr Asesiad o Lesiant Lleol
  - Gweithredu fel ymgynghorai ffurfiol ar gyfer y Cynllun Llesiant Lleol
  - Cael adroddiad cynnydd blynyddol y Bwrdd
  - Cael cofnodion v Bwrdd
  - Cael adroddiadau monitro perfformiad y Bwrdd.

- ii. Adolygu **trefniadau llywodraethu'r Bwrdd**, neu graffu arnynt, drwy wneud yr hyn a ganlyn:
  - Cael cylch gorchwyl y Bwrdd ar ôl pob un o gyfarfodydd gorfodol y Bwrdd (rhaid cynnal cyfarfod gorfodol o'r Bwrdd cyn pen 60 diwrnod ar ôl pob etholiad arferol i ethol cynghorwyr fan bellaf).
  - Gwahodd aelodau o'r Bwrdd i roi tystiolaeth o ran y modd y mae cydswyddogaethau'n cael eu harfer (ond dim ond o ran arfer y cydswyddogaethau a roddwyd iddynt fel aelod statudol o'r Bwrdd o dan Ddeddf Llesiant Cenedlaethau'r Dyfodol).
- iii. Llunio adroddiadau neu wneud argymhellion i'r Bwrdd o ran ei swyddogaethau neu ei drefniadau llywodraethu.
- iv. Cyfeirio materion at y pwyllgor trosolwg a chraffu thematig perthnasol i'w ystyried ymhellach fel y bo'n briodol.
- v. Cyflwyno argymhellion y pwyllgor(au) craffu i'r Cabinet, y Bwrdd a'r is-grŵp perthnasol.

## Gall y pwyllgorau craffu gyflawni eu gwaith drwy un o'r ffyrdd a ganlyn:

- i. Ystyried pwnc yn ystod cyfarfod ffurfiol;
- ii. Sefydlu grŵp gorchwyl a gorffen i ymchwilio i bwnc mewn mwy o fanylder;
- iii. Ystyried pwnc mewn ffrwd waith (gweler y manylion a geir yn adran y Pwyllgor Trosolwg a Chraffu Cymunedau sy'n Dysgu ar dudalen 52 isod);
- iv. Ymweld â safleoedd.

Bu'r pwyllgorau trosolwg a chraffu'n canolbwyntio ar y meysydd hynny lle y gallent ddylanwadu fwyaf ar y canlyniadau i bobl Ceredigion. O'r herwydd, aeth y pwyllgorau ati i adolygu pynciau amrywiol, ac mae rhai o'r adolygiadau hyn yn dal i fynd rhagddynt.

Mae aelodau'r pwyllgorau trosolwg a chraffu wedi gweithio'n galed i greu diwylliant lle mae tryloywder, cyfranogiad ac atebolrwydd yn cael eu croesawu a lle mae her yn cael ei hystyried yn rhan anhepgor a chadarnhaol o'r broses o wella canlyniadau. Mae'n dal i fod yn hanfodol bod y pwyllgorau trosolwg a chraffu'n parhau i gyfrannu'n gadarnhaol at y gwaith o gyflawni blaenoriaethau'r Cyngor drwy eu rôl fel cyfaill beirniadol.

#### Hunanwerthuso'r pwyllgorau trosolwg a chraffu

Bob blwyddyn, cynhelir adolygiad o effeithiolrwydd y pwyllgorau trosolwg a chraffu. Gellir llenwi'r holiadur ar-lein neu ar bapur. O ran holiadur 2018/19, daeth 20 ymateb i law (allan o gyfanswm posibl o 42). Cytunodd Pwyllgor y Gwasanaethau Democrataidd y dylid lleihau nifer y cwestiynau yn holiadur 2019/20 i geisio cynyddu nifer yr ymatebion.

# Pwyllgor Cydlynu Trosolwg a Chraffu

Cyfarfu'r Pwyllgor Cydlynu Trosolwg a Chraffu dair gwaith yn ystod blwyddyn fwrdeistrefol 2020/2021.



Ymhlith yr eitemau safonol a drafodir ym mhob un o gyfarfodydd y Pwyllgor Cydlynu Trosolwg a Chraffu y mae diweddariad am ddatblygiadau o ran y swyddogaeth graffu, a diweddariad gan y Cadeiryddion am waith eu pwyllgorau. Mae hyn yn rhoi ffocws clir i waith y pwyllgorau thematig.

### Y prif faterion a drafodwyd

Rôl y Pwyllgor Cydlynu yw goruchwylio holl flaenraglenni gwaith y pwyllgorau trosolwg a chraffu i sicrhau eu bod yn berthnasol, eu bod yn gydnaws â'r blaenoriaethau corfforaethol, a'u bod yn canolbwyntio ar feysydd allweddol. Mae'r Pwyllgor hefyd yn sicrhau bod y blaenraglenni gwaith yn cael eu cydlynu i osgoi dyblygu, gan sicrhau eu bod yn realistig ac yn ymarferol o ystyried yr adnoddau sydd ar gael, a'u bod yn debygol o ychwanegu gwerth. Mae pob pwyllgor yn cytuno i ystyried ei flaenraglenni gwaith ei hunan.

Cyflwynodd y Prif Weithredwr a'r Cyfarwyddwr Corfforaethol adroddiad am ymateb Cyngor Sir Ceredigion i Covid-19. Dywedodd y Prif Weithredwr wrth yr Aelodau mai blaenoriaeth Cyngor Sir Ceredigion - o'r cychwyn cyntaf - oedd diogelu'r trigolion a chadw'r nifer a fyddai'n dal y coronafeirws a nifer y marwolaethau ohono mor isel â phosib. Eglurwyd bod hwn wedi bod yn gyfnod heriol tu hwnt i bawb.

Dywedwyd bod Grŵp Rheoli Aur a oedd yn cynnwys Uwch-dîm Rheoli'r Cyngor wedi'i sefydlu ar unwaith; roedd y grŵp wedi cwrdd yn ddyddiol ers canol mis Mawrth i arwain ymateb y Cyngor i COVID-19. Ar 25 Mawrth 2020, rhoddodd Arweinydd a Dirprwy Arweinydd y Cyngor bwerau dirprwyedig dros dro i Brif Weithredwr a Grŵp Arweiniol y Cyngor i wneud penderfyniadau yn ymwneud ag ymateb y Cyngor i COVID-19. Gwnaed y penderfyniad i ddirprwyo awdurdod yn unol â Chyfansoddiad y Cyngor. Mae'r pum Grŵp Arian canlynol yn cefnogi'r Grŵp Rheoli Aur ac maent yn adrodd yn wythnosol i'r Grŵp Rheoli Aur:

1. Olrhain Cysylltiadau a Phrofi

- 2. Addasiadau Economaidd
- 3. Ailagor Ysgolion
- 4. Marwolaethau Ychwanegol (rhoddwyd y gorau i'r grŵp hwn erbyn hyn)
- 5. Digartrefedd (rhoddwyd y gorau i'r grŵp hwn erbyn hyn)

Cyfarfu'r Prif Weithredwr a'r Arweinydd o leiaf unwaith yr wythnos gyda chynrychiolwyr o Fwrdd Iechyd Prifysgol Hywel Dda a Chymdeithas Llywodraeth Leol Cymru ynghyd ag Arweinwyr a Phrif Weithredwyr eraill, yr Aelod Seneddol a'r Aelod o Senedd Cymru. Rhoddwyd sesiynau briffio rheolaidd i Aelodau'r Cabinet ac Arweinydd yr Wrthblaid.

## Cyfeiriwyd at y camau gweithredu canlynol:

- Cael Ceredigion i lawr i'w phoblogaeth graidd gan weithio gyda'r sector twristiaeth a'r Prifysgolion i gau eu cyfleusterau;
- Cau drysau'r Cartrefi Gofal i ymwelwyr;
- Sefydlu Hwb Cyfarpar Diogelu Personol (PPE);
- Gweinyddu cymorth ar ffurf grantiau i fusnesau (dyrannwyd dros £28 miliwn yn ystod cyfnod y coronafeirws i fusnesau yng Ngheredigion);
- Y Tîm Diogelu'r Cyhoedd yn cefnogi busnesau er mwyn sicrhau eu bod yn cydymffurfio â'r gofynion o ran cadw pellter cymdeithasol a'r rheoliadau newydd;
- Cysylltu dros y ffôn â'r rhai sy'n fregus yn feddygol a'r rhai sy'n cysgodi er mwyn sicrhau bod bwyd a meddyginiaeth yn cael eu cyflenwi;
- Darparu bocsys bwyd wythnosol gyda chynnyrch lleol i dros 950 o drigolion bregus, ac mae staff y Cyngor wedi cysylltu â dros 2,500 o unigolion yn rheolaidd (derbyniwyd 159 o negeseuon o ganmoliaeth parthed y bocsys bwyd a'r cyswllt rheolaidd). Yn dilyn cyhoeddiad Llywodraeth Cymru, daeth y cynllun bocsys bwyd i ben ar 16 Awst 2020;
- Darparu llety dros dro i'r digartref;
- Unigolion a grwpiau yn gwirfoddoli i gyflenwi bwyd a meddyginiaeth i'r rheini sy'n cysgodi;
- Darparu gofal plant i blant gweithwyr gwasanaethau rheng flaen;
- Nifer o staff ar draws holl ysgolion uwchradd y sir wedi bod yn cynhyrchu masgiau.

Dywedwyd wrth yr Aelodau fod system olrhain cysylltiadau wedi'i datblygu gan y Cyngor ddechrau mis Ebrill gan ddwyn ynghyd dîm o staff â sgiliau ym maes olrhain iechyd yr amgylchedd, diogelu data, adnoddau dynol a systemau data TGCh. Cafodd y system rheoli data ei llywio gan swyddogion lechyd yr Amgylchedd oedd â phrofiad o olrhain achosion megis legionella a gwenwyn bwyd. Daeth y Cyngor wedyn yn rhan o'r cynllun cenedlaethol ar gyfer Profi, Olrhain a Diogelu.

O'r cychwyn cyntaf, bu Cyngor Sir Ceredigion yn cydweithio'n agos â Bwrdd Iechyd Prifysgol Hywel Dda, Heddlu Dyfed-Powys, Prifysgol Aberystwyth, busnesau a nifer o

grwpiau gwirfoddol ac elusennol er mwyn sicrhau bod cydweithio a chyfathrebu effeithiol yn digwydd.

Trafodwyd y cam addasu a chydnerthedd y Cyngor yn yr hirdymor. Diben y trydydd cyfnod oedd pennu strategaethau tymor canolig a hirdymor a fyddai'n nodi arferion gwaith newydd a allai barhau hyd at ddiwedd pandemig COVID-19.

#### **CANLYNIAD A/NEU EFFAITH**

Cododd Aelod o'r Pwyllgor bryder ynghylch bod rhai ardaloedd wedi'u rhoi dan gyfyngiadau lleol a bod trigolion yr ardaloedd hynny yn teithio i Geredigion i aros yn eu hail gartrefi, er mwyn osgoi eu cyfyngiadau lleol. Mynegwyd siom nad oedd Llywodraeth Cymru wedi rhoi rheolau llymach ar waith. Mewn ymateb i'r pryder hwn, cadarnhawyd y bu trafodaethau gyda Llywodraeth Cymru ynglŷn â'r mater hwn.

Mynegwyd pryder fod y boblogaeth hŷn yn ei chael hi'n anodd derbyn nad ydynt yn gallu defnyddio arian parod mwyach a bod yn rhaid iddynt ddefnyddio cardiau yn y rhan fwyaf o siopau, ac ati. Awgrymwyd y dylid darparu cymorth ac arweiniad i helpu'r henoed.

Cyflwynwyd trosolwg o amcanion a chyflawniadau Bwrdd Diogelu Plant ac Oedolion Canolbarth a Gorllewin Cymru ar sail Deddf Cydraddoldeb 2010 a Dyletswydd Cydraddoldeb y Sector Cyhoeddus 2011 gerbron y Pwyllgor.

Daeth Sian Howys, Cyfarwyddwr Statudol y Gwasanaethau Cymdeithasol a Swyddog Arweiniol Corfforaethol: Porth Cynnal i un o'r cyfarfodydd i gyflwyno Adroddiad Blynyddol 2018/2019 gan amlinellu'r cynnydd a wnaed ar sail y deilliannau a osodwyd gan CYSUR a CWMPAS ym mis Mawrth 2018 fel rhan o'r Cynllun Strategol Blynyddol ar y cyd.

#### **CANLYNIAD A/NEU EFFAITH**

Cytunodd Aelodau'r Pwyllgor i nodi'r adroddiad er gwybodaeth, gan wneud hynny fel y Pwyllgor sy'n gyfrifol am faterion Diogelu.

Hefyd, cyflwynwyd Adroddiadau Diogelu Grŵp Gweithredol Lleol CYSUR Chwarteri 2, 3 a 4 2019-20 gerbron y Pwyllgor.

#### CANLYNIAD A/NEU EFFAITH

Yn dilyn cwestiwn gan Aelod ynghylch capasiti'r staff, dywedwyd wrth y Pwyllgor nad oedd yn anodd recriwtio staff ar hyn o bryd gan fod cynnydd, yn ôl pob golwg, yn nifer y bobl ifanc a oedd yn dymuno dilyn gyrfa mewn Gwaith Cymdeithasol. Hefyd roedd y Cynllun Gwaith Cymdeithasol dan Hyfforddiant yn gweithio'n dda iawn yng Ngheredigion. Cadarnhawyd hefyd fod cyfathrebu parhaus rhwng y Bwrdd lechyd a'r Heddlu.

Ystyriodd y Pwyllgor Adroddiad Blynyddol Cynllun Llesiant Lleol Ceredigion ar gyfer 2019-20. Mae'n ofynnol i'r Bwrdd Gwasanaethau Cyhoeddus lunio a chyhoeddi adroddiadau blynyddol sy'n ymwneud â chyflawni eu Cynlluniau Llesiant. O dan Ddeddf Llesiant Cenedlaethau'r Dyfodol (Cymru) 2015, mae'n ofynnol bod yr adroddiadau blynyddol yn cael eu craffu gan bwyllgorau Trosolwg a Chraffu'r

Byrddau yn lleol. Yn wahanol i'r asesiadau llesiant a'r cynlluniau llesiant, nid oes yn rhaid i'r Bwrdd aros am argymhellion y panel craffu cyn cymeradwyo adroddiadau blynyddol. Fodd bynnag, anogir y Bwrdd i ddefnyddio argymhellion y Pwyllgor Craffu wrth ddatblygu rhaglenni gwaith a'r chyflawni'r gwaith adrodd yn y dyfodol. Yn dilyn gohebiaeth oddi wrth Lywodraeth Cymru ym mis Mai 2020, cydnabuwyd effaith Covid-19 ar sefydliadau'r Bwrdd wrth i lawer ohonynt orfod cyfeirio staff i ymateb i faterion gweithredol a brys. O ganlyniad, roedd modd i aelodau'r Bwrdd ystyried dull 'ysgafnach' o gyflwyno'r Adroddiad Blynyddol ar gyfer 2019-2020, gan gydnabod yr effaith sylweddol ar sefydliadau'r Bwrdd a chymunedau. Cyfeiriwyd at y chwe nod lles a gyflawnir gan y grwpiau prosiect a'r cynllunio at y dyfodol sydd bellach yn cael ei weld drwy lygaid Covid-19; roedd y grwpiau prosiect hynny a oedd wedi cwrdd dros y chwe mis diwethaf wedi bwrw golwg eto ar eu cynlluniau cyflawni gan gadw hyn mewn cof.

Cyfeiriwyd hefyd at y gwaith a wnaed gan Grŵp Prosiect 'Deall ein Cymunedau'. Roedd y ffaith bod grwpiau cymorth cymunedol wedi datblygu'n gyflym ar ddechrau cyfnod clo Covid-19 wedi dangos mor werthfawr oedd cael cymorth lleol iawn mewn ymateb i argyfwng. Trwy gofnodi'r cymorth hwn ar ffurf mapiau haenog, llwyddwyd i gael darlun daearyddol o'r sefydliadau a'r grwpiau cymorth cymunedol a oedd yn ymateb i Covid-19, gan gynnwys Banciau Bwyd, Cynghorau Cymuned a Thref, Cysylltwyr Cymunedol a Grwpiau Cymorth Lleol. Drwy'r gwaith hwn, roedd modd nodi'r meysydd lle'r oedd bylchau posib a gweithredu dulliau o gefnogi'r grwpiau hynny lle'r oedd y ddarpariaeth yn deneuach. Darparodd hyn sylfaen dda i Gynghorau Cymuned a Thref, ac eraill a oedd yn weithgar yn eu cymunedau fel y gallent ymgysylltu ymhellach â'u cymunedau yn y dyfodol.

#### **CANLYNIAD A/NEU EFFAITH**

Codwyd pryder ynghylch y ffaith nad oedd sefydliadau'r Bwrdd Gwasanaethau Cyhoeddus yn llwyr ystyried integreiddio eu gwasanaethau gan greu hybiau ar y cyd mewn un lleoliad. Rhannwyd y neges hon ag aelodau'r Bwrdd Gwasanaethau Cyhoeddus yn y cyfarfod nesaf.

Dymunai un o'r Cynghorwyr atgoffa aelodau'r Bwrdd i gynnwys Cynghorau Tref a Chymuned wrth ymgysylltu, yn enwedig yn yr ardaloedd gwledig. Cytunwyd y byddai'r pwynt hwn yn cael ei godi yng nghyfarfod nesaf y Bwrdd Gwasanaethau Cyhoeddus.

Cadarnhawyd bod croeso i Gynghorwyr arsylwi ar gyfarfodydd y Bwrdd.

Cytunwyd i dderbyn Adroddiad Blynyddol Cynllun Llesiant Lleol Bwrdd Gwasanaethau Cyhoeddus Ceredigion ar gyfer 2019-20 fel y'i cyflwynwyd.

Ystyriodd y Pwyllgor Adroddiad Blynyddol Trosolwg a Chraffu 2019/20 cyn iddo gael ei gyflwyno gerbron y Cyngor.

#### **CANLYNIAD A/NEU EFFAITH**

Gwnaeth y Cyngor nodi'r Adroddiad Blynyddol.

Yn ddiweddarach yn y flwyddyn fwrdeistrefol, ystyriwyd Adroddiad Diogelu Grŵp Gweithredol Lleol Cyfun CYSUR/CWMPAS Chwarter 1 2020/21.

#### **CANLYNIAD A/NEU EFFAITH**

Dyma grynodeb o'r pwyntiau allweddol a ystyriwyd:

- Roedd gostyngiad yn nifer yr atgyfeiriadau yn ymwneud â phlant a arweiniodd at weithredu yn unol â Gweithdrefnau Diogelu Cymru o'i gymharu â'r chwarter blaenorol ond mae'r nifer yn parhau'n gyson â'r nifer ar yr adeg hon y llynedd.
- Y prif bryderon a arweiniai at gyflawni ymholiadau yn ymwneud â diogelwch plant oedd honiadau o gam-drin corfforol a cham-drin rhywiol.
- Roedd gwelliant sylweddol yng nghanran y cynadleddau amddiffyn plant cychwynnol a gynhaliwyd o fewn yr amserlen angenrheidiol.
- Y prif ffactorau risg a gofnodwyd oedd cam-drin domestig, rhieni'n gwahanu, rhieni'n cam-drin sylweddau a rhieni ag anawsterau iechyd meddwl.
- Roedd naw plentyn yn llai ar y Gofrestr Amddiffyn Plant, ond mae'r nifer hwn yn parhau o fewn yr ystod arferol.
- Roedd gostyngiad yn nifer yr adroddiadau a dderbyniwyd yn ymwneud ag oedolion mewn perygl o'i gymharu â'r chwarter blaenorol a gostyngiad mawr mewn adroddiadau a dderbyniwyd o'i gymharu â'r un chwarter yn 2019. Mae cyfnod chwarter 1 yn cynnwys y cyfnod pan ddaeth y canllawiau llym i gadw pellter cymdeithasol i rym ac yn ystod y cyfnod hwn roedd gostyngiad sylweddol yn nifer yr adroddiadau a dderbyniwyd gan y Gwasanaeth Diogelu Oedolion. Ar ddechrau'r ail chwarter, yn ystod misoedd Gorffennaf ac Awst, cafwyd cynnydd sylweddol yn yr adroddiadau a dderbyniwyd. Derbyniodd y tîm 123 o adroddiadau hyd at ddiwedd mis Awst.
- Yn Chwarter 1, rheolwyr cartrefi gofal, staff Gwasanaeth Tai yr Awdurdod Lleol a staff Gwaith Cymdeithasol fu prif ffynonellau'r adroddiadau yn ymwneud ag oedolion mewn perygl, gyda staff gwaith cymdeithasol a staff Gwasanaeth Tai yr Awdurdod Lleol yn adrodd am bryderon parthed sefyllfaoedd o gam-drin domestig neu bryderon am gam-drin o'r fath.
- Cam-drin emosiynol/seicolegol oedd y prif fath o gamdriniaeth yr adroddwyd amdano yn Chwarter 1 o safbwynt oedolion mewn perygl.
- Yn ystod y Chwarter hwn, roedd un ymchwiliad heddlu parhaus ar raddfa fawr ynghylch honiadau a wnaed yn erbyn staff mewn cartref gofal preswyl a oedd yn gofalu am bobl ag anableddau dysgu.
- Mae'r Tîm Diogelu Oedolion yn bwrw ymlaen â'r gwaith gyda Nick Andrews, Swyddog Ymchwilio a Datblygu Arferion ym Mhrifysgol Abertawe, er mwyn datblygu fframwaith Sicrhau Ansawdd a fydd yn ein galluogi i gasglu gwerthusiadau ystyrlon oddi wrth unigolion/ teuluoedd sydd wedi bod drwy'r broses Ddiogelu.

Derbyniodd y Pwyllgor y wybodaeth ddiweddaraf am Gofnod Penderfyniadau Grŵp Rheoli Aur COVID-19.

#### CANLYNIAD A/NEU EFFAITH

Mynegwyd pryder nad oedd Aelodau Lleol wastad yn cael gwybod am faterion a oedd yn effeithio ar eu hardal leol a gofynnwyd am i'r neges hon gael ei throsglwyddo i'r Grŵp Rheoli Aur i'w hatgoffa am bwysigrwydd cyfathrebu â'r Aelodau Lleol.

Mynegwyd pryder nad oedd modd cynnal ymweliadau safle yn y maes cynllunio ar yr adeg honno ac esboniwyd y rhesymau dros beidio â chaniatáu'r ymweliadau.

Mae'r Pwyllgor yn derbyn adroddiadau rheolaidd am fonitro defnydd yr Awdurdod o Ddeddf Rheoleiddio Pwerau Ymchwilio 2000 (RIPA). Mae'r adroddiad yn rhoi sylw i weithgaredd RIPA, mesurau ar gyfer diogelu dulliau o drafod a chadw data, polisi a gweithdrefnau corfforaethol RIPA, polisi Cyfryngau Cymdeithasol RIPA'r Cyngor, a hyfforddiant.

### **CANLYNIAD A/NEU EFFAITH**

Cytunodd y Pwyllgor i:

- 1) nodi na fu unrhyw weithgaredd RIPA gan unrhyw un o wasanaethau'r Cyngor yn ystod y cyfnod rhwng 1 Awst 2019 a 30 Tachwedd 2020.
- 2) nodi cynnwys y ddogfen ddrafft ddiwygiedig Polisi a Gweithdrefnau RIPA Corfforaethol.

Mae cofnodion cyfarfodydd Bwrdd Gwasanaethau Cyhoeddus Ceredigion yn cael eu hadrodd yn rheolaidd i'r Pwyllgor. Hefyd, mae'r aelodau'n ystyried adroddiadau Grwpiau Prosiect y Bwrdd Gwasanaethau Cyhoeddus.

#### **CANLYNIAD A/NEU EFFAITH**

Argymhellwyd y dylai cynrychiolydd o'r Cynghorau Tref / Cymuned fod ar y Bwrdd a chadarnhawyd bod cynrychiolydd o Un Llais Cymru yn Aelod o'r Bwrdd ar hyn o bryd. Argymhellodd Aelod arall y byddai'n fuddiol i Aelodau'r Pwyllgor pe byddai aelodau'r Grwpiau Prosiect unigol yn gallu mynychu cyfarfodydd y Pwyllgor yn y dyfodol i roi'r wybodaeth ddiweddaraf am y gwaith sy'n mynd rhagddo. Aeth y Cadeirydd â'r cais hwn yn ôl i gyfarfod nesaf y Bwrdd Gwasanaethau Cyhoeddus. Cytunodd yr Aelodau i dderbyn y cofnodion ac i dderbyn adroddiadau'r Grwpiau Prosiect.

Ystyriodd y Pwyllgor Adroddiad Monitro'r Cynllun Cydraddoldeb Strategol ar gyfer 2019-2020.

#### **CANLYNIAD A/NEU EFFAITH**

Cytunodd yr Aelodau i dderbyn a chadarnhau Adroddiad Monitro'r Cynllun Cydraddoldeb Strategol ar gyfer y cyfnod rhwng Ebrill 2019 a Mawrth 2020, fel y'i cyflwynwyd, ar yr amod y nodir ar dudalen 20 yr adroddiad fod lle chwarae Llandygwydd yn eiddo i Tai Ceredigion.

Ystyriodd y Pwyllgor y Ddyletswydd Economaidd-gymdeithasol cyn iddi ddod i rym. Esboniwyd diben y ddyletswydd i Aelodau'r Pwyllgor, sef cynnwys y cwestiynau arfaethedig am y Ddyletswydd Economaidd-gymdeithasol yn Asesiadau Effaith Integredig y Cyngor. Gwnaed y pwyntiau canlynol:

- Mae Adran 45 o Ddeddf Cymru 2017 yn datganoli pŵer i Weinidogion Cymru i weithredu'r Ddyletswydd Economaidd-gymdeithasol ar gyfer Llywodraeth Cymru.
- Mae hyn yn golygu rhoi Rhan 1, Adran 1 o Ddeddf Cydraddoldeb 2010 ar waith.
- Mae Rhan 1, Adran 1 o Ddeddf 2010 yn gofyn bod cyrff cyhoeddus penodol, wrth wneud penderfyniadau strategol megis 'pennu blaenoriaethau a gosod amcanion', yn ystyried sut y gall eu penderfyniadau helpu i leihau'r anghydraddoldebau sy'n gysylltiedig ag anfantais economaidd-gymdeithasol.
- Yn fras, mae'r ddyletswydd yn ofyniad i gynnal asesiad o'r effaith ar dlodi.
- Cynigir bod testun a chwestiynau ychwanegol yn cael eu cynnwys yn y templed ar gyfer Asesiadau Effaith Integredig.

#### **CANLYNIAD A/NEU EFFAITH**

Cytunodd Aelodau'r Pwyllgor i dderbyn a chadarnhau'r set arfaethedig o gwestiynau o ran y Ddyletswydd Economaidd-gymdeithasol er mwyn eu cynnwys o fewn pecyn Asesu Effaith Integredig y Cyngor. Bu iddynt hefyd argymell y dylid cynnal Gweithdy am y pwnc hwn i'r holl Aelodau yn y dyfodol agos.

Cyflwynodd Arweinydd y Cyngor, y Cynghorydd Ellen ap Gwynn, yr adroddiad ar y gyllideb ddrafft ar gyfer 2021/2022 gan gynnwys y rhaglen gyfalaf tair blynedd. Nodwyd bod cyfanswm y setliad refeniw a ddyrannwyd i Geredigion yn adlewyrchu cynnydd o 2% o'i gymharu â 2020/21 sef y setliad isaf yng Nghymru. Roedd y setliad yn adlewyrchu ystod o symudiadau ail-ddosbarthu llai ffafriol yn ariannol gan gynnwys gostyngiad yn y ffigurau a ragwelir yn y boblogaeth yn ogystal â niferoedd disgyblion meithrin/ysgol gynradd.

#### **CANLYNIAD A/NEU EFFAITH**

Cafwyd trafodaeth ynghylch ailddyrannu arbedion pe bai cyllid gwaelodol yn cael ei gyflwyno, a nodwyd y byddai'r Cabinet yn adolygu unrhyw welliannau a fyddai'n dod i'r amlwg. Nododd yr aelodau hefyd eu pryderon ynghylch y posibilrwydd o golli swyddi a'r effaith ar ddisgyblion ysgol os byddai'r fformiwla cyllido'n cael ei lleihau o ganlyniad i lai o ddisgyblion, a gofynasant am fwy o wybodaeth ynghylch cyd-brynu a'r rhaglen cyllid cyfalaf ar gyfer ffermydd sirol a oedd yn deillio o'r ddeddfwriaeth newydd ar Barthau Perygl Nitradau. Nodwyd hefyd, oherwydd COVID-19 a ffyrlo, fod hwn yn gyfnod hynod heriol i drigolion Ceredigion.

Daeth y drafodaeth i ben gydag esboniad pam oedd angen cynnydd o 3.5% yn Nhreth y Cyngor pan fo chwyddiant cyffredinol yn is na hyn a phan fo llawer o drigolion yn ei

chael hi'n anodd. Esboniwyd bod Treth Cyngor Band D y Cyngor yn is na chyfartaledd lefel Cymru gyfan a phan edrychid ar y pwysau manwl o ran costau yr oedd y Gwasanaethau yn eu hwynebu, fod y Cyngor fel rheol yn wynebu pwysau chwyddiant o 5% i 6% y flwyddyn, sef y lefel reolaidd ers sawl blwyddyn. Er bod elfen o hyn yn ymwneud â dyfarniad cyflog, roedd y rhan fwyaf yn ymwneud â phwysau ar wasanaeth rheng flaen (e.e. Gofal Cymdeithasol) a oedd wedi'i yrru'n rhannol gan y niferoedd ynghyd â ffactorau allanol fel y Cyflog Byw.

Er bod lefel chwyddiant rhwng 5% a 6% bob blwyddyn, nid oedd lefel y cyllid a ddarparwyd gan Lywodraeth Cymru yn codi'n uwch na chwyddiant ac felly roedd mwy o faich ar y sawl oedd yn talu Treth y Cyngor. O ystyried y cefndir hwn, roedd y Cyngor yn dal i ddarparu ystod lawn o wasanaethau a oedd yn gyson naill ai'n cael eu hystyried yn Ardderchog, yn Dda lawn neu'n Dda ac roedd Archwilio Cymru wedi canmol y Cyngor am ei ddulliau gweithredu o ran rheolaeth ariannol a chydnerthedd ariannol cyffredinol.

Dywedwyd wrth yr aelodau i godi pryderon ynghylch meysydd gwasanaeth penodol yn y pwyllgorau Craffu perthnasol. Cytunwyd i nodi'r adroddiad.

#### Materion trosedd ac anhrefn

Daeth adrannau 19 ac 20 o Ddeddf yr Heddlu a Chyfiawnder 2006, ynghyd â Rheoliadau Trosedd ac Anhrefn (Trosolwg a Chraffu) 2009, i rym ar 1 Hydref 2009.

Yn unol â'r ddeddfwriaeth hon, mae'n ofynnol i'r Cyngor sefydlu:

- 'pwyllgor craffu trosedd ac anhrefn' a fydd yn craffu ar waith Partneriaeth Diogelwch Cymunedol Ceredigion a'r cyrff sy'n aelodau ohoni mewn perthynas â'u swyddogaethau i ddiogelu'r gymuned,
- gweithdrefn a fydd yn sicrhau bod modd i'r pwyllgor trosolwg a chraffu, gan gynnwys y bartneriaeth a'r cyrff sy'n aelodau ohoni, fynd i'r afael â galwadau gan Gynghorwyr iddynt weithredu pan fyddant yn ymdrin â materion diogelwch cymunedol.

Bu i Bwyllgor Cydlynu Trosolwg a Chraffu'r Cyngor ysgwyddo'r cyfrifoldeb dros faterion trosedd ac anhrefn.

# Pwyllgor Trosolwg a Chraffu Cymunedau sy'n Dysgu

Gwnaeth y Pwyllgor Trosolwg a Chraffu Cymunedau sy'n Dysgu gyfarfod 5 gwaith yn ystod y flwyddyn fwrdeistrefol 2020/2021.



## Y prif faterion a drafodwyd

Cafodd y Flaenraglen Waith ei monitro a'i diweddaru ym mhob un o gyfarfodydd y Pwyllgor fel eitem sefydlog ar bob agenda.

Ystyriwyd y gefnogaeth i'r ysgolion yn ystod y cyfnod clo a thu hwnt gan y pwyllgor craffu. Rhoddodd y Prif Swyddog Addysg gyflwyniad power point i'r Aelodau er mwyn tynnu sylw at yr adroddiad yn fwy manwl a rhoi gwybodaeth a roddwyd i ysgolion yn ystod yr amser hwn. Cyflwynwyd y wybodaeth ganlynol:-

- ☐ Cefndir o ran Cau Ysgolion
- ☐ Hybiau gofal plant
- □ Cefnogi Dysgu
  - Gwefannau Teams i'w cefnogi
  - Cefnogaeth cyn 20fed Mawrth 2020
  - · Cefnogi Teuluoedd
  - Tasgiau ar-lein
  - Dysgu o Bell
  - Clipiau Fideo
  - Hyfforddiant ar gyfer 'ffrydio byw'
  - Cymorthfeydd digidol
  - Dysgu cyfunol
  - Gwefan Dysgu o Bell
  - Cynllun Gweithredu Canllaw Dysgu-Tymor yr Haf (Pum thema)
  - Dysgu Carlam 'Dysgu Carlam Ceredigion'
    - ☐ lechyd a Lles Emosiynol ☐ Llythrennedd

    - ☐ 'Y Daith Darllen'
    - □ Rhifedd
    - ☐ Gwefan adnodd ar gyfer disgyblion sy'n gorfod hunan-ynysu
  - ☐ Cefnogi grwpiau penodol

- Tlodi Digidol
- Cefnogi grwpiau penodol o ddisgyblion
- Diogelu
- Disgyblion yn cael Prydau Ysgol Am Ddim
- Anghenion Dysgu Ychwanegol
- Gweithio gyda gwasanaethau eraill
- Gweithgareddau'r Haf
- ☐ Cefnogi ailagor Ysgolion
  - Covid Canllawiau ar ysgolion yn ailagor o fis Medi 2020
  - Asesiadau Risg
  - Cyfarpar Diogelu Personol
  - Cau ysgolion yn rhannol
  - Cyfathrebu

Mynychodd Ms Mair Hughes, Pennaeth Ysgol Penglais, Mr Owain Jones, Pennaeth, Ysgol Gyfun Aberaeron, Ms Nia Thomas, Pennaeth, Ysgol Gynradd Bro Sion Cwilt a Mr Eirwyn Griffiths, Pennaeth, Ysgol Gynradd Aber-porth i roi tystiolaeth i'r Pwyllgor.

### **CANLYNIAD A/NEU EFFAITH**

Codwyd y materion canlynol gan yr Aelodau ac aeth y Prif Swyddog Addysg i'r afael â hwy ynghyd â'r penaethiaid a oedd yn bresennol:

- □ Pryder nad oedd disgyblion â rhieni di-Gymraeg yn gallu cynorthwyo eu Plant yn ystod y cyfnod clo gydag addysgu gartref ac felly wedi penderfynu mynd â'u plant allan o'r Ysgol Cyfrwng Cymraeg a'u cofrestru mewn ysgolion lle'r oedd Saesneg yn iaith yr ysgol. Mewn ymateb, nododd y Prif Swyddog Addysg nad oedd hwn yn batrwm ar hyn o bryd ac os oedd, byddai'r Gwasanaeth Addysg yn mynd i'r afael ag ef o ganlyniad. Roedd y Ganolfan Gymraeg hefyd wedi parhau i roi gwersi Cymraeg o bell i ddisgyblion yn ystod yr amser hwn.
- □ Bod y cyfathrebu yn ystod y cyfnod clo rhwng athrawon a disgyblion a'u rhieni trwy alwad ffôn wythnosol wedi bod yn hanfodol i gadarnhau lles yr holl ddisgyblion. Mewn rhai achosion, roedd wedi bod o fudd i berthnasoedd athrawon a rhieni.
- Hysbyswyd yr aelodau gan y Penaethiaid bod defnyddio'r systemau i gynorthwyo athrawon i addysgu trwy dechnoleg wedi annog athrawon i ehangu eu sgiliau TG, roedd hwn wedi bod yn gam cadarnhaol iawn i bob ysgol.
- Awgrymodd Aelod y gallai addysgu o bell gynorthwyo disgyblion ymhellach yn eu haddysg i godi eu safonau. Dywedodd y Prif Swyddog Addysg fod disgwyl i Weminarau gael eu cynnal ar ôl hanner tymor i gynorthwyo disgyblion gyda Bioleg, Cemeg a Ffiseg, gwers tri chwarter awr oedd y rhain. Byddai hefyd yn cael ei recordio er mwyn i'r disgybl ailedrych ar y wers pe na bai'n glir ar bwnc penodol a drafodwyd. Awgrymwyd bod Aelodau Ffrwd Waith Safonau Gwaith Ysgol yn mynychu'r gweminarau hyn i weld y ffordd yr oedd y gwersi yn cael eu haddysgu ac adrodd yn ôl i'r Pwyllgor yn unol â hynny. Dywedodd y Prif Swyddog y byddai'n gwirio a allai Cynghorwyr fod yn bresennol oherwydd materion diogelu, fodd bynnag, os nad oedd hyn yn bosibl, byddai recordiad y weminar ar gael iddynt.

□ Oherwydd cyfnod y gaeaf a phosibilrwydd 'cynnydd sydyn' mewn achosion covid a fyddai digon o staff i gadw'r ysgolion ar agor, hefyd staff a oedd yn gorfod hunan-ynysu na allent fynychu ysgolion. Mewn ymateb, nododd y Prif Swyddog Addysg fod diogelwch y staff a'i ddisgyblion o'r pwys mwyaf ac os oedd staff a oedd yn ynysu yn iach, gallent gyfrannu at waith yr ysgol o bell. Roedd cynlluniau cadarn ar waith hefyd gan bob ysgol i fynd i'r afael â'r 'cynnydd sydyn' fodd bynnag, mae gan Benaethiaid y pwerau statudol i gau ysgol am resymau iechyd a diogelwch megis lefelau staffio annigonol. ☐ Yn dilyn y cyhoeddiad yn yr Alban na fyddai disgyblion yn sefyll arholiadau'r flwyddyn nesaf dywedwyd bod disgwyl i gyhoeddiad ar gyfer Cymru ym mis Tachwedd. Roedd disgwyl i gyfarfodydd gael eu cynnal gyda Llywodraeth Cymru i drafod arholiadau yng Nghymru. Byddai mewnbwn gan yr holl Brif Swyddogion Addysg a chynrychiolydd Penaethiaid o bob Sir yn cael ei ystyried. ☐ Byddai diweddariad ar effaith Covid yn ein hysgolion yn cael ei roi ym mhob cyfarfod yn y dyfodol ☐ Roedd nifer o ddisgyblion wedi dadgofrestru o'r ysgol er mwyn osgoi peidio â chael dirwyon am ddiffyg presenoldeb gan nad oedd y rhieni'n teimlo'n avffvrddus â'u plant vn mvnvchu'r vsgol, er bod vr holl weithdrefnau diogelu ar waith. Hefyd roedd nifer o blant a oedd yn cael addysg gartref wedi cofrestru i fynychu'r ysgol cyn y cyfnod clo, roeddent i gyd wedi dychwelyd i'r ysgol.

Ystyriwyd Cynnydd Blwyddyn 3 yr Asesiad Digonolrwydd Gofal Plant. Trafodwyd y naw argymhelliad a gafwyd yn yr adroddiad gan y Pwyllgor.

#### **CANLYNIAD A/NEU EFFAITH**

Gwnaeth y Pwyllgor argymhelliad i'r Cabinet y dylid anfon llythyr at Lywodraeth Cymru yn gofyn iddynt ystyried bod grantiau sy'n targedu'r ystod oedran 0-7 yn cael eu darparu trwy'r Grant Cynnal Refeniw ac nid cyllid grant (cynlluniau Dechrau'n Deg, Teuluoedd yn Gyntaf), roedd hyn oherwydd yr anhawster wrth gynllunio ymlaen llaw ar gyfer y ddarpariaeth hon dros strategaeth 3 blynedd; hefyd bod yr arian hwn yn cael ei glustnodi fel darpariaeth gofal plant arall yng nghyllideb gofal plant y Grant Cynnal Refeniw. Dywedodd y Cabinet na allent gefnogi argymhelliad y Pwyllgor Trosolwg a Chraffu Cymunedau sy'n Dysgu gan fod y grant ar gyfer pedair sir ac na ellir ei roi yn y Grant Cynnal Refeniw.

Ystyriwyd y Polisi Cludiant rhwng y Cartref a'r Ysgol. Dywedwyd bod y cludiant rhwng y Cartref a'r ysgol ar gyfer disgyblion â hawl yn yr Awdurdod Lleol yn cael ei drefnu gyda gweithredwyr cludiant lleol. Adolygwyd a mabwysiadwyd y Polisi Cludiant rhwng y Cartref a'r Ysgol ym mis Medi 2016, pan gynhwyswyd cyflwyno tâl £390 y flwyddyn ar gyfer darpariaeth sedd sbâr ar gyfer disgyblion heb hawl. Ers cyflwyno'r tâl ym mis Medi 2018, cafwyd oddeutu £7,000 o incwm y flwyddyn.

Oherwydd y bwriad i gyflwyno Rheoliadau Hygyrchedd Cerbydau Gwasanaeth Cyhoeddus 2000, roedd angen diwygio'r polisi cludiant rhwng y cartref a'r ysgol a dileu'r cyfeiriad at y ddarpariaeth sedd sbâr a'r tâl amdani. Cafodd y broses o ran cyflwyno apêl pan wrthodwyd cludiant ei diweddaru hefyd a'i gwneud yn glir i adlewyrchu Cyfansoddiad yr Awdurdod Lleol o ran y panel apêl cludiant.

#### **CANLYNIAD A/NEU EFFAITH**

Cytunodd y Pwyllgor i argymell i'r Cabinet gymeradwyo'r polisi.

Gofynnwyd i Aelodau'r Pwyllgor ystyried y gyllideb ddrafft sy'n cael ei hargymell gan y Cabinet ar gyfer 2021/2022, ynghyd â Chynigion ar gyfer Lleihau Costau/Arbedion i'r Gyllideb 2021/22, a newidiadau arfaethedig i Ffioedd a Chostau'r Cyngor 2021/22 sy'n berthnasol i'r Pwyllgor Trosolwg a Chraffu Cymunedau sy'n Dysgu.

#### **CANLYNIAD A/NEU EFFAITH**

Yn ystod trafodaethau, codwyd y pwyntiau canlynol:

- Codwyd pryderon y byddai rhieni'n tynnu eu plant oddi ar gofrestr yr ysgol oherwydd eu pryderon ynghylch covid-19. Cadarnhawyd bod yr adran yn gweithio'n agos gydag ysgolion a rhieni i sicrhau bod plant yn parhau ar y gofrestr i gynnal cysylltiadau lles os yw rhieni'n dewis i'w plant beidio â dychwelyd i'r ysgol ar unwaith.
- Holodd yr aelodau a fyddai partneriaeth newydd ar ôl ERW yn cael ei ffurfio a fyddai angen cyllid. Dywedodd swyddogion nad oedd dim cynlluniau ffurfiol yn cael eu trafod ar hyn o bryd. Bydd papur ar Wella Ysgolion trwy Weithio Rhanbarthol: adolygiad o effaith ERW ar wella ysgolion a gwerth am arian yn cael ei ystyried gan y pwyllgor craffu yn y cyfarfod nesaf.
- Awgrymodd Aelod y dylid codi Treth y Cyngor i fynd i'r afael â'r pwysau o ran costau yng nghyllideb ddirprwyedig ysgolion.
- Cadarnhaodd swyddogion y byddai ymgynghoriad ar gau'r ffreuturiau yng Nghanolfan Rheidol a Phenmorfa.
- Awgrymwyd bod angen cynnal adolygiad o sut mae addysg yn cael ei darparu ledled y Sir gan gynnwys darpariaeth chweched dosbarth.
- Canmolodd yr Aelodau Wasanaethau Ysgolion am arolygiad diweddar Estyn.

Yn dilyn ystyriaeth, cytunodd fwyafrif yr Aelodau i argymell bod y Cabinet yn:

- 1. CYMERADWYO cyllideb y meysydd gwasanaeth o fewn cylch gwaith y Pwyllgor fel uchod; a:
- 2. CYMERADWYO'r Ffioedd a Chostau arfaethedig fel yr amlinellir yn Atodiad 2 yr adroddiad, (tudalennau 45-51 o 51)
- 3. CYMERADWYO'r cynlluniau Cyfalaf perthnasol yn y Rhaglen Gyfalaf arfaethedig

Ystyriwyd Adroddiad y Swyddog Arweiniol Corfforaethol – Ysgolion ar Wella Ysgolion trwy Weithio Rhanbarthol: adolygiad o effaith ERW ar wella ysgolion a gwerth am arian. Roedd yr adroddiad wedi'i gyflwyno er mwyn rhoi gwybod i'r pwyllgor am y Cyngor yn penderfynu'i safbwynt ar Gonsortiwm ERW, yr angen i gydymffurfio â Chytundeb Cyfreithiol ERW, a'r hysbysiad tynnu'n ôl a gyhoeddwyd gan yr Arweinydd ar 17.3.2020 er mwyn cwblhau proses tynnu'n ôl o Gonsortiwm ERW.

Cyflwynwyd y wybodaeth ganlynol a arweiniodd at y cytundeb i dynnu'n ôl o Gonsortiwm ERW i'r Pwyllgor:-

Cefndir
Sefyllfa Bresennol
Cefnogaeth Erw
Gwerth am Arian
Peryglon Tynnu'n Ôl

#### **CANLYNIAD A/NEU EFFAITH**

Argymhellodd y Pwyllgor y dylai'r Cabinet nodi:

- (i) bod yr hysbysiad tynnu'n ôl a gyhoeddwyd gan yr Arweinydd ar 17.3.20 yn sefyll fel y'i cyflwynwyd,
- (ii) yn cytuno y bydd y Cyngor yn tynnu'n ôl o Gonsortiwm ERW ar 31ain Mawrth 2021; a
- (iii) Os cytunwyd ar ii) uchod, bod awdurdod dirprwyedig yn cael ei roi i'r Prif Weithredwr a'r Prif Swyddog Addysg/Swyddog Arweiniol Corfforaethol-Ysgolion a Diwylliant mewn ymgynghoriad ag Arweinydd y Cyngor ac Aelod y Cabinet, i gymryd yr holl gamau angenrheidiol ac, ymrwymo i'r holl gytundebau angenrheidiol, i gwblhau'r broses o dynnu'n ôl o ERW.

### Ffrydiau gwaith

Mae'r ffrydiau gwaith yn cynnwys aelodau o'r Pwyllgor Trosolwg a Chraffu Cymunedau sy'n Dysgu ac mae'r Cadeirydd yn mynychu'r tri ac yn cyfrannu iddynt.

Safonau Mewn Ysgolion/

**Standards and Schools** 

Anghenion Dysgu
Ychwanegol, Cynhwysiant a
Lles/

ALN, Inclusion & Wellbeing

Ymgysylltu leuenctid ac Addysg Barhaus/

Youth Engagement & Continuing Education

#### **CANLYNIAD A/NEU EFFAITH**

Nid yw ffrydiau gwaith wedi cyfarfod yn ystod 2020/21 oherwydd effaith covid-19. Rhoddwyd adborth i'r Pwyllgor Trosolwg a Chraffu Cymunedau sy'n Dysgu o'r ffrydiau gwaith a gynhaliwyd yn ystod 2019/20.

# Pwyllgor Trosolwg a Chraffu Cymunedau Ffyniannus

Gwnaeth y Pwyllgor Trosolwg a Chraffu Cymunedau Ffyniannus gyfarfod 3 gwaith yn ystod y flwyddyn fwrdeistrefol 2020/2021.



## Y prif faterion a drafodwyd:

Cafodd y Flaenraglen Waith ei monitro a'i diweddaru ym mhob un o gyfarfodydd rheolaidd y Pwyllgor fel eitem sefydlog ar bob agenda.

Adolygodd y Pwyllgor effaith Coronafeirws ar Economi Ceredigion. Fe wnaethant ystyried yr effaith hysbys ar hyn o bryd ar economi Ceredigion, y mesurau cymorth sydd wedi'u cyflwyno yng Ngheredigion a'r mesurau sy'n cael eu cynllunio a'u gweithredu ar hyn o bryd i fynd i'r afael â'r heriau sy'n wynebu'r economi.

#### **CANLYNIAD A/NEU EFFAITH**

Yn ystod y drafodaeth, codwyd sawl pwynt a oedd yn cynnwys y canlynol:

- i. Codwyd pryderon o ran ffigurau cynyddol diweithdra a phryder y rheini sy'n cael eu cyflogi ar hyn o bryd wrth i ffyrlo ddirwyn i ben. Bydd cau Canolfannau Gwaith yn y mwyafrif o drefi bach yn ei gwneud hi'n anodd i bobl mewn ardaloedd gwledig sydd wedi colli eu gwaith fforddio costau teithio i'w Canolfan Waith agosaf. Nodwyd, wrth i'r cynllun cadw swyddi ddod i rym, fod yr amodau'n wahanol i ffyrlo.
- ii. Nodwyd y byddai gweithio gartref yn dod yn norm ac yn gyffredin yn y dyfodol felly ni fyddai angen i weithwyr o reidrwydd fyw yn yr ardal lle maent yn gweithio.
- iii. Mae angen mwy o waith o ran hyfforddi a chodi ymwybyddiaeth o ofalu fel proffesiwn medrus.
- iv. Codwyd pryderon mewn perthynas â phlant sy'n byw mewn tlodi.
- v. Nodwyd yr angen am welliannau i seilwaith y Sir ynghyd ag angen am strategaeth gref i gael buddsoddiad gan Lywodraeth Cymru.

- vi. Byddai'r angen am dai fforddiadwy yn y sir hyd yn oed yn fwy bellach gan fod prisiau tai wedi codi'n sylweddol dros yr ychydig fisoedd diwethaf.
- vii. Mae angen mawr hefyd am strategaeth i gynorthwyo trefi bach, gwledig.
- viii. Ymchwilir i'r strategaeth ar gyfer asedau'r Cyngor. Ceir cynnig defnyddio eiddo gwag i bobl sy'n dymuno cychwyn neu ehangu eu busnesau.
- ix. Nodwyd cysylltedd digidol fel maes pryder mewn sawl rhan o'r Sir.

#### Argymhellodd y Pwyllgor i'r Cabinet:

- Bod angen strategaeth i helpu trefi bach y Sir
- Bod angen mwy o waith i wella cysylltedd digidol
- Bod mwy o bwyslais yn cael ei roi ar helpu tlodi gwledig
- Bod mwy o gefnogaeth yn cael ei rhoi i bobl ifanc sefydlu busnesau yn ystod yr amseroedd hyn

Bod y Pwyllgor yn ystyried yr adroddiad ar y gyllideb ddrafft sy'n cael ei hargymell gan y Cabinet ar gyfer 2021/2022, ynghyd â Chynigion ar gyfer Lleihau Costau/Arbedion i'r Gyllideb 2021/22, a newidiadau arfaethedig i Ffioedd a Chostau'r Cyngor 2021/22 sy'n berthnasol i'r Pwyllgor Trosolwg a Chraffu Cymunedau Ffyniannus.

## **CANLYNIAD A/NEU EFFAITH**

Yn ystod trafodaethau, codwyd y pwyntiau canlynol:

- Rhoddwyd esboniad na fyddai'r gwasanaeth bwcabws yn cael ei effeithio oherwydd llai o gyfraniad i bwcabws.
- Holodd yr aelodau ynghylch yr effaith y byddai Rheoliadau Adnoddau Dŵr (Rheoli Llygredd Amaethyddol) (Cymru) 2021 yn ei chael ar ein Ffermydd Sirol ac a fyddai'r Cyngor neu'r tenant yn ysgwyddo'r cyfrifoldeb ariannol pe bai angen gwelliannau. Atebodd swyddogion drwy ddweud y byddai'n rhaid edrych ar bob les yn unigol.
- Rhoddwyd pwyslais ar roi cefnogaeth lle bo hynny'n bosibl i fusnesau newydd.
- Codwyd pryderon ynghylch nifer y materion gorfodi cynllunio ac a oedd un swyddog gorfodi cynllunio yn ddigon. Rhoddwyd esboniad bod swyddogion cynllunio bellach yn ymgymryd â rôl orfodi.
- Dylid ystyried opsiwn llogi Penmorfa fel canolfan gynadledda ar gyfer digwyddiadau;
- Opsiwn llogi lleoedd gwaith yn adeiladau ein swyddfeydd i bobl nad ydynt yn cael eu cyflogi gan y Cyngor;
- Pwyllgor Gwasanaethau Democrataidd i ystyried system hybrid o fynychu cyfarfodydd y Cyngor yn y dyfodol lle bydd gan Gynghorwyr opsiwn mynychu o bell;
- Cynigiodd y Cynghorydd Evans fod y ffioedd arfaethedig a restrir ar dudalen 33 mewn perthynas ag arhosiad Dwy Awr Maes Parcio Ffordd y Gaer (cynnydd arfaethedig o £1.90 i £2) yn cael eu gostwng i £1.60; a bod parcio Diwrnod Cyfan yn Aberaeron (cynnydd arfaethedig o £3 i £3.10) yn cael ei gynyddu i £3.50.

Yn dilyn ystyriaeth, cytunodd fwyafrif yr Aelodau i argymell bod y Cabinet yn:

1. CYMERADWYO cyllideb y meysydd gwasanaeth o fewn cylch gwaith y Pwyllgor fel uchod; a;

- 2. CYMERADWYO'r Ffioedd a Chostau arfaethedig fel yr amlinellir yn Atodiad 3 yr adroddiad, (tudalennau 17-44 o 51) yn amodol ar ystyried yr argymhelliad a ganlyn:
  - Bod y ffioedd arfaethedig a restrir ar dudalen 33 mewn perthynas ag arhosiad Dwy Awr Maes Parcio Ffordd y Gaer (cynnydd arfaethedig o £1.90 i £2) yn cael eu gostwng i £1.60; a bod parcio Diwrnod Cyfan yn Aberaeron (cynnydd arfaethedig o £3 i £3.10) yn cael ei gynyddu i £3.50.
- 3. CYMERADWYO'r cynlluniau Cyfalaf perthnasol yn y Rhaglen Gyfalaf arfaethedig.

Cymeradwyodd y Cabinet y newidiadau mewn Ffioedd a Chostau mewn perthynas ag arhosiad Dwy Awr Maes Parcio Ffordd y Gaer (cynnydd arfaethedig o £1.90 i £2) yn cael eu gostwng i £1.80; a bod parcio Diwrnod Cyfan yn Aberaeron (cynnydd arfaethedig o £3 i £3.10) yn cael ei gynyddu i £3.60.

Cafodd y Pwyllgor adroddiad ar yr ymateb i'r ymgynghoriad ar ddogfen Strategaeth Economaidd Ceredigion 'Hybu Economi Ceredigion - Strategaeth ar gyfer Gweithredu 2020-35' er mwyn i'r Pwyllgor adolygu'r ymatebion i'r ymgynghoriad ar y Strategaeth ac ystyried argymhellion i'r Cabinet wrth iddo baratoi i fabwysiadu'r Strategaeth.

Pwrpas y strategaeth yw rhoi sail i ddull Cyngor Sir Ceredigion o weithredu a'i weithredoedd i gefnogi twf economi Ceredigion dros y 15 mlynedd nesaf. Bydd y cynllun yn fframwaith ar gyfer cefnogi economi Ceredigion - yn canolbwyntio ar y meysydd sydd o fewn dylanwad Cyngor Sir Ceredigion i wneud gwahaniaeth i'r economi – h.y. sut mae'n defnyddio ei asedau cyfalaf, asedau dynol ac asedau refeniw i gael effaith gadarnhaol ar yr economi yng Ngheredigion dros y cyfnod hwnnw o amser. Er bod ei ffocws ar y gweithgareddau sy'n cael eu rheoli gan y Cyngor Sir, bydd hefyd yn ymdrin â'i rôl allweddol mewn amrywiol bartneriaethau a fydd hefyd yn helpu i yrru economi Ceredigion. Bydd yn rhoi sail i weithredu ar lefel gwasanaeth a chynllunio busnes yn y dyfodol.

#### **CANLYNIAD A/NEU EFFAITH**

Argymhellodd y Pwyllgor y dylai'r Cabinet ystyried pryderon y Pwyllgor y bydd datblygu yn gyfyngedig mewn rhai ardaloedd yng Ngheredigion oherwydd penderfyniad Cyfoeth Naturiol Cymru o ran datblygiadau newydd ar hyd Ardaloedd Cadwraeth Arbennig afonol oherwydd y potensial i gynyddu lefelau ffosffad o fewn yr Ardal Cadwraeth Arbennig.

Dywedwyd am yr angen i ddatblygu Cynllun Gweithredu clefyd (Chalara) coed ynn wrth y Pwyllgor Craffu ar 5<sup>ed</sup> Tachwedd 2019. Mae angen y Cynllun Gweithredu clefyd (Chalara) coed ynn er mwyn rhoi mecanwaith i'r Cyngor reoli'r risgiau sy'n gysylltiedig â chlefyd (Chalara) coed ynn, a thrwy hynny leihau effeithiau o ran iechyd a diogelwch, o safbwynt economaidd ac o safbwynt amgylcheddol ac osgoi'r risg o ddifrod i enw da'r Cyngor.

Nodwyd bod delio â chlefyd (Chalara) coed ynn yn flaenoriaeth iechyd a diogelwch sylweddol i'r cyngor. Mae trafodaethau o ran costau yn parhau gyda'r gwasanaeth cyllid ond nid yw'r costau'n rhan o bwysau cyllidebol hyd yn hyn. Nododd llawer o aelodau y dylid trafod costiadau o ran prynu'r peiriannau perthnasol sy'n angenrheidiol ac ymgymryd â'r gwaith yn fewnol ynghyd â defnyddio coed a dorrwyd ar dir sy'n eiddo

i'r cyngor at ddibenion biomas. Mae pren ynn yr effeithir arno yn mynd yn frau iawn felly nid yw'n addas ar gyfer y diwydiant gwaith coed.

#### **CANLYNIAD A/NEU EFFAITH**

Cytunodd y Pwyllgor i gymeradwyo'r cynllun gweithredu o ran clefyd (Chalara) coed ynn a sicrhau bod adnoddau, dynol ac ariannol, yn cael eu sicrhau ar gyfer ei weithredu a'i gyflawni'n llwyddiannus. Mae hyn er mwyn rhoi mecanwaith i'r Cyngor reoli'r risgiau sy'n gysylltiedig â chlefyd (Chalara) coed ynn, a thrwy hynny leihau effeithiau o ran iechyd a diogelwch, o safbwynt economaidd ac o safbwynt amgylcheddol ac osgoi'r risg o ddifrod i enw da'r Cyngor. Byddai'r Pwyllgor yn parhau i fonitro'r sefyllfa yn y Sir.

Cafodd y Pwyllgor adroddiad i'w hysbysu o'r data diweddaraf sydd ar gael mewn perthynas â Llety Gwyliau ac Ail Gartrefi ledled y sir er mwyn mynd ar drywydd y cynnig i'r Cyngor ac ymchwilio ymhellach i nifer, lledaeniad ac effaith ail gartrefi ar sir Ceredigion. Mae gan Geredigion gyfraddau is o berchnogaeth ail gartrefi a llety gwyliau (5.91%) na'n hawdurdodau arfordirol cyfagos Gwynedd 10.77% a Sir Benfro 9.15% ond mae gennym gyfraddau uwch o gymharu ag awdurdodau nad ydynt yn rhai arfordirol. Mae gan Geredigion y bedwaredd gyfradd uchaf o lety gwyliau a pherchnogaeth ail gartrefi awdurdodau lleol yng Nghymru.

#### **CANLYNIAD A/NEU EFFAITH**

Cytunodd y Pwyllgor Trosolwg a Chraffu Cymunedau Ffyniannus i gymeradwyo'r Cynnig a gynigiwyd i'r Cyngor:

Mae Cyngor Sir Ceredigion yn galw ar Lywodraeth Cymru i:

- 1. ychwanegu cymal newydd i'r Ddeddf Gynllunio fel ei bod yn orfodol gwneud cais cynllunio cyn cael yr hawl i newid cartref preswyl yn gartref gwyliau neu'n llety gwyliau 2. addasu fframwaith y polisi i ganiatáu pennu trothwyon o ran uchafswm niferoedd y cartrefi gwyliau mewn ardal benodol
- 3. ei gwneud yn orfodol i berchnogion ail gartrefi ofyn am ganiatâd cynllunio cyn newid ail gartref yn fusnes gwyliau neu'n fusnes AirBnB

Cytunodd y Pwyllgor Trosolwg a Chraffu Cymunedau Ffyniannus hefyd i argymell i'r Cyngor y codir cynnydd 100% ar dreth y cyngor ar gartrefi gwyliau yn y sir.

Ystyriodd y Cyngor yr argymhellion ochr yn ochr â'r cynnig a phenderfynodd:

- 1. Cytuno ar y cynnig fel y nodwyd:
- 2. nodi'r argymhellion a wnaed gan y Pwyllgor Trosolwg a Chraffu Cymunedau Ffyniannus a'r Pwyllgor Iaith; a
- 3. bod Swyddogion yn paratoi adroddiad i'w ystyried gan y Cyngor ynghylch argymhelliad y Pwyllgor Trosolwg a Chraffu Cymunedau Ffyniannus y codir cynnydd 100% ar y dreth y cyngor ar gartrefi gwyliau yn y Sir.

## Pwyllgor Trosolwg a Chraffu Adnoddau Corfforaethol

Cyfarfu'r Pwyllgor Trosolwg a Chraffu Adnoddau Corfforaethol ddwywaith yn ystod blwyddyn fwrdeistrefol 2020/2021.



## Y prif faterion a drafodwyd

Swyddogaeth y Pwyllgor hwn yw cyflawni holl swyddogaethau'r Pwyllgor Trosolwg a Chraffu yn ymwneud â Gwasanaethau Corfforaethol (gan gynnwys adnoddau dynol, gwasanaethau cwsmeriaid, TGCh, rheoli'r trysorlys a gwasanaethau cyfreithiol), cynhwysiant/cyfle cyfartal, argyfyngau sifil, parhad busnes, rheoli ystadau a chofrestru sifil.



Cafodd Adroddiad Blynyddol y Cyngor ar Ganmoliaeth, Cwynion a'r Ceisiadau Rhyddid Gwybodaeth a ddaeth i law yn ystod y cyfnod 1 Ebrill 2019 hyd 31 Mawrth 2020 ei gyflwyno yng nghyfarfod y Pwyllgor ar 25 Tachwedd.

Cyflwynwyd yr adroddiad er mwyn i'r Pwyllgor gael trosolwg cynhwysfawr o'r ganmoliaeth, y cwynion a'r ceisiadau Rhyddid Gwybodaeth a dderbyniodd yr Awdurdod yn y flwyddyn ariannol flaenorol. Mae'r adroddiad hwn hefyd yn darparu gwybodaeth am gwynion a gafodd eu cyfeirio at Ombwdsmon Gwasanaethau Cyhoeddus Cymru yn ystod y cyfnod hwn.

Rhoddodd y Rheolwr Cwynion a Rhyddid Gwybodaeth gyflwyniad cefndirol llawn gwybodaeth i'r Aelodau am y gwasanaeth a'r sefyllfa bresennol. Cyflwynwyd yr adroddiad i'r Cyngor Llawn ar 10 Rhagfyr 2020 er gwybodaeth i'r Aelodau i gyd.

#### **CANLYNIAD / EFFAITH**

Canmolodd yr Aelodau'r adroddiad a'r gweithdrefnau effeithiol a oedd ar waith gan yr Awdurdod er mwyn ymdrin â chwynion. Dyma'r adroddiad cyntaf mewn bron i ddegawd lle na ddechreuodd Ombwdsmon Gwasanaethau Cymdeithasol Cymru ddim ymchwiliadau ac na chyflwynodd adroddiadau mewn perthynas â chwynion a wnaed yn erbyn y Cyngor. Sicrhawyd yr Aelodau hefyd fod y systemau angenrheidiol ar waith i gofnodi, dadansoddi ac adrodd yn ogystal ag i ddysgu gwersi o gwynion.

Roedd y Pwyllgor Trosolwg a Chraffu Adnoddau Corfforaethol wedi bod yn monitro cwynion gan fod hynny'n eitem a gofnodwyd yn flaenorol ar Gofrestr Risg yr Awdurdod.

Yn yr un cyfarfod, ystyriodd Aelodau'r Pwyllgor Trosolwg a Chraffu Adnoddau Corfforaethol adroddiad diweddaru ar Raglen Datblygu Gweithlu Gofal Cymdeithasol Cymru.

## **CANLYNIAD / EFFAITH**

Mae'r tîm Dysgu a Datblygu, sy'n rhan o'r gwasanaeth Pobl a Threfniadaeth, yn gweithio gyda Chynghorau Sir Caerfyrddin a Phenfro i gyflwyno cais rhanbarthol i Ofal Cymdeithasol Cymru am grant Rhaglen Datblygu Gweithlu Gofal Cymdeithasol Cymru. Pwrpas y grant yw ariannu'r ddarpariaeth hyfforddiant ar gyfer y gweithlu gofal cymdeithasol yn fewnol ac yn allanol. Mae meini prawf yn gysylltiedig â'r grant sy'n datgan sut y gellir defnyddio'r cyllid ac mae pob un o'r tri awdurdod yn derbyn swm penodedig.

Mae'r gwaith o lywodraethu a monitro'r grant yn cynnwys llunio'r adroddiadau rhanbarthol canlynol ar gyfer Gofal Cymdeithasol Cymru:

- Cais am grant
- Adroddiad canol-blwyddyn
- Adroddiad diwedd blwyddyn

Caiff y rhain eu cymeradwyo a'u hawdurdodi gan y tri Chyfarwyddwr Gwasanaethau Cymdeithasol a'u cyflwyno i Fwrdd Gweithlu Gorllewin Cymru. Mae Swyddfa Archwilio Cymru hefyd yn ymgymryd ag archwiliad blynyddol. Roedd yr archwiliadau blaenorol ar gyfer 18/19 a 19/20 ill dau yn "lân heb unrhyw amodau".

O gyfanswm gwariant y Rhaglen o £252,576 ar gyfer Awdurdod Lleol Ceredigion, defnyddiwyd £109,393 i gefnogi hyfforddiant, £38,730 ar gyfer cymwysterau ffurfiol a £104,453 ar gyflogau gan gynnwys hyfforddi swyddogion, gwaith gweinyddu a rheoli.

Ym Mawrth 2020, oherwydd Covid, cafodd pob hyfforddiant wyneb yn wyneb ei atal dros dro. Ar ôl hynny, ceisiwyd cael cymeradwyaeth y Drefn Reoli Aur i gymeradwyo'r hyfforddiant wyneb yn wyneb hanfodol ar godi a chario, sy'n angenrheidiol ar gyfer gweithwyr gofal cymdeithasol rheng flaen. Fe'i darparwyd yn ddiogel yn unol â'r gweithdrefnau a'r canllawiau ar Covid-19.

Datblygwyd nifer o raglenni e-ddysgu i gefnogi gweithwyr rheng flaen mewnol ac allanol a'r rhai a adleolwyd gan gynnwys 'Cyflwyniad i Ofal Cymdeithasol a Gofal Personol' ac 'Atal a Rheoli Heintiau'.

Roedd yr Aelodau yn falch iawn o ddeall bod y tîm dysgu a datblygu wedi derbyn adborth cadarnhaol gan ddarparwyr mewnol ac allanol ar y gefnogaeth y mae Cyngor Ceredigion wedi'i darparu i'r sector dros y cyfnod anodd hwn.

Cytunwyd y byddai'r Aelodau yn cael y diweddaraf am unrhyw gynnydd yn y dyfodol.

Yn yr un cyfarfod rhoddwyd ystyriaeth i'r Fframwaith Polisi Ardrethi Annomestig Drafft ar gyfer Rhyddhad Ardrethi Gorfodol, Dewisol a Chaledi, cyn gwneud argymhelliad i'r Cabinet.

### **CANLYNIAD / EFFAITH**

Ym mis Tachwedd 2018, cyhoeddodd Swyddfa Archwilio Cymru (yn sgil archwiliad o Gyfraniadau Terfynol Ardrethi Annomestig 2017/18) lythyr cymhwyso am nad oedd y Polisi Rhyddhad Ardrethi Dewisol wedi cael ei ddiweddaru ers mis Medi 2007. Cytunodd yr Aelodau fod y polisi diwygiedig yn fanylach a'i fod yn sicrhau fod y broses benderfynu'n eglur ac yn dryloyw i bawb. Yn dilyn trafodaeth, cytunodd Aelodau'r Pwyllgor i argymell bod y Cabinet yn:

 cymeradwyo'r Fframwaith drafft Polisi Ardrethi Annomestig ar gyfer Rhyddhad Ardrethi Gorfodol, Dewisol a Chaledi.

Yn yr un cyfarfod cafodd yr Aelodau adroddiad ar effaith y pandemig ar wasanaethau TGCh y Cyngor, gan gynnwys Gwasanaeth Cwsmeriaid Clic.

#### **CANLYNIAD / EFFAITH**

Mae'r gwasanaeth TGCh a'r Gwasanaeth Cwsmeriaid ill dau wedi cynnal gwasanaeth llawn, a'r rhan fwyaf o'r staff yn gweithio o gartref. Rhestrir y meysydd gwaith isod:

## Gwaith sy'n benodol i COVID

- Rhwydwaith Preifat Rhithwir (VPN) newydd
- Tracio ac Olrhain
- Gweinyddu Gofal Plant brys
- 2362 o Grantiau Busnes y Cyfnod Clo Cenedlaethol £28,415,275
- Grantiau i Weithwyr Llawrydd
- Cyfnod Atal Byr 1070 cais am £2,844,500 ar hyn o bryd
- Cardiau Gofalwyr
- Ceisiadau am Dalebau Prydau Ysgol am Ddim
- Cefnogi Gwarchod



Estynnodd Aelodau'r Pwyllgor eu llongyfarchiadau i'r tîm am eu cyfraniad gwerthfawr dros y 9 mis blaenorol ers i'r pandemig ddechrau ac yn enwedig eu gwaith pwysig o gefnogi adrannau a'r gymuned ehangach.

#### **CANLYNIAD / EFFAITH**

Yn ystod 2019/2020 sefydlwyd tri grŵp gorchwyl a gorffen i ystyried rhai o brif feysydd gwaith y gwasanaeth, yn enwedig y rheini nad ymchwiliwyd iddynt ers cryn amser. Roedd yr Aelodau'n cytuno bod ystâd yr Awdurdod yn ased gwerthfawr, felly byddent yn chwilio am enghreifftiau o arferion da neu feysydd i'w gwella gan roi argymhellion i'r Cabinet pan fyddai'r gwaith wedi'i gwblhau.

Yn sgil y pandemig, bu'n rhaid rhoi'r maes gwaith hwn o'r neilltu am y tro. Ar adeg ysgrifennu'r adroddiad hwn, mae rhannau o'r gwaith hwn yn dal i fynd rhagddynt a byddwn yn cynnwys y casgliadau yn Adroddiad Blynyddol 2021/2022.

Cytunwyd ar enwau a phwrpas/meysydd gwaith y grwpiau gorchwyl a gorffen, sef:

- 1. Trafodion:
- Ystyried trefniadau presennol y gwasanaeth i sicrhau'r incwm mwyaf posibl pan fydd yn gwerthu ac yn prydlesu asedau;
- Ystyried y trefniadau presennol pan fydd yn prynu tir neu adeiladau, ac ystyried cadernid y broses/prosesau.
  - Gwaredu asedau (tir ac adeiladau)
  - Yr Ystâd Gorfforaethol
  - Prynu asedau

#### **CANLYNIAD / EFFAITH**

Mae'r grwpiau Gorchwyl a Gorffen wedi gwneud cyfanswm o 23 o awgrymiadau/argymhellion hyd yma, ac mae'r Aelod Cabinet a'r Swyddogion wedi derbyn llawer ohonynt a'u rhoi ar waith yn sgil cyfarfodydd y grwpiau gorchwyl a gorffen. Cyflwynir adroddiad i'r Cabinet maes o law pan fydd gwasanaethau'n ailddechrau ar ôl pandemig y coronafeirws.

Fel y soniwyd eisoes, mae gan y Grŵp Adnoddau, Ffermydd Sirol a Galwadau Newydd fwy o waith i'w wneud o hyd, yn enwedig o ran y ffermydd sirol, ar ôl i fesurau Covid-19 lacio digon.

Hefyd adroddwyd ar Gysylltedd Digidol i'r Pwyllgor. Cafodd yr Aelodau wybodaeth am fentrau a phrosiectau yr oedd y Cyngor yn gweithio arnynt i gynnal lefelau'r cysylltedd digidol ledled y Sir.

#### **CANLYNIAD / EFFAITH**

Cytunodd yr Aelodau eu bod yn deall yn well, yn dilyn y drafodaeth, y gwaith sy'n cael ei wneud gan y Cyngor o ran gwella cysylltedd digidol ar draws y sir. Cytunwyd y byddai rhagor o adroddiadau yn cael eu cyflwyno mewn cyfarfodydd yn y dyfodol.

Ar 19 Chwefror 2021, derbyniodd yr Aelodau adroddiad ar gyllideb ddrafft ar gyfer 2021/2022, fel a ganlyn:

- Ystyried y gyllideb a argymhellir gan y Cabinet ar gyfer 2021/22;
- Ystyried y cynigion ar gyfer lleihau costau/ gwneud arbedion i'r gyllideb 2021/2022;
- Ystyried y newidiadau a gynigir o ran Ffioedd a Chostau 2021/22.

#### **CANLYNIAD / EFFAITH**

Cododd yr Aelodau lawer o sylwadau/pryderon ac ymatebodd Aelodau Gweithredol a Swyddogion iddynt. Yn dilyn trafodaeth hir, gwnaed yr argymhellion canlynol i'r Cabinet:

- Bod Aelodau'r Pwyllgor yn argymell bod Arweinydd y Cyngor a'r Cabinet yn adolygu eu penderfyniad ar y sail y byddai unrhyw ddiwygiadau i'r Grant Cynnal Refeniw (RSG) dros dro yn cael eu hamsugno gan Gyllideb Refeniw Gorfforaethol y Grŵp Arweiniol; a
- Bod Aelodau'r Pwyllgor yn argymell bod Arweinydd y Cyngor a'r Cabinet yn rhoi ystyriaeth bellach i ddyraniad unrhyw gynnydd posibl yn y Grant Cynnal Refeniw.

Nododd a chytunodd y Weithrediaeth i hyn yng nghyfarfod y Cabinet ar 23 Chwefror 2021.

## Pwyllgor Trosolwg a Chraffu Cymunedau Iachach

Cyfarfu'r Pwyllgor Trosolwg a Chraffu Cymunedau Iachach ar dri achlysur yn ystod 2020/2021.



### Y prif faterion a drafodwyd

Daeth y Swyddog Arweiniol Corfforaethol ar gyfer gwasanaethau arbenigol Porth Cynnal i gyfarfodydd y Pwyllgor yn rheolaidd i gyflwyno Adroddiadau Rheoli Perfformiad chwarterol y Gwasanaeth Adolygu Annibynnol sy'n cynnwys safonau cenedlaethol a lleol, a'r targedau a ddefnyddir i fesur canlyniadau plant sy'n derbyn gofal a'r rhai sy'n gadael gofal. Mae'r Swyddog Adolygu Annibynnol yn ystyried a yw hawliau dynol y plentyn/person ifanc wedi'u tramgwyddo mewn unrhyw ffordd ac, os felly, mae'n ystyried atgyfeirio'r achos at CAFCASS Cymru.

#### **CANLYNIAD / EFFAITH**

Cafodd pwysigrwydd y Gwasanaeth Adolygu Annibynnol ei gydnabod, ac roedd yr Aelodau'n falch o gael sicrwydd bod anghenion plant sy'n derbyn gofal yn cael eu bodloni ac yn gwella'n barhaus. Bu i'r Aelodau longyfarch staff y gwasanaeth, a bu iddynt ddiolch iddynt am eu hymroddiad a'u gwaith caled.

Roedd y Swyddog Arweiniol Corfforaethol ar gyfer gwasanaethau arbenigol Porth Cynnal wedi cyflwyno adroddiad Arolygiaeth Gofal Cymru (AGC) ar ôl i AGC ac Arolygiaeth Gofal Iechyd Cymru (AGIC) gynnal arolygiad o Gyngor Sir Ceredigion a Bwrdd Iechyd Prifysgol Hywel Dda mewn perthynas â Chymorth Cynnar, Gofal a Chefnogaeth a Threfniadau Trosglwyddo ar gyfer Plant Anabl.

## **CANLYNIAD / EFFAITH**

Mae'r adroddiad yn nodi nifer o gryfderau o fewn y gwasanaeth ac mae hefyd yn cydnabod y gwaith trawsnewid sy'n mynd rhagddo i fynd i'r afael â'r meysydd i'w gwella a gynhwysir yn yr adroddiad. Datblygwyd Cynllun Gweithredu a gymeradwywyd gan y Grŵp Arweiniol i adeiladu ar gryfderau a sicrhau bod y meysydd lle mae angen gwella yn derbyn y sylw angenrheidiol.

Mae'r themâu gwella wedi'u grwpio fel a ganlyn:

- 1. Ansawdd Asesu, Cynllunio Gofal a Chofnodi;
- 2. Comisiynu a Darparu Gwasanaethau;
- 3. Goruchwylio Rheoli: Cryfhau'r swyddogaethau Sicrwydd Ansawdd.

Bydd cynnydd y Cynllun Gweithredu yn cael ei werthuso yn gyson trwy broses gwarantu ansawdd mewn Cyfarfodydd Rheolwyr Gwasanaeth a gan Grŵp Monitro sy'n cynnwys cynrychiolaeth ar draws Porth Ceredigion a Swyddogion Corfforaethol eraill perthnasol o'r Cyngor a'r Bwrdd Iechyd.

Mewn adroddiad i'r Cabinet ar 2 Rhagfyr 2020, cytunodd y Pwyllgor i argymell y canlynol:

- Cymeradwyo'r Cynllun Gweithredu, ar ôl ystyried y pwyntiau canlynol:
- mae'r adroddiad yn ystyried cryfderau a gwendidau 'lefel uchel'. Mae pwyslais ar wendidau a'r camau unioni. Mae Aelodau'r Pwyllgor yn argymell bod y cynllun gweithredu hefyd yn rhoi pwyslais ar y cryfderau a nodwyd, er mwyn parhau i wella;
- mae angen adlewyrchu argyfwng presennol Covid-19 yn yr amserlen a nodir yn y cynllun gweithredu. Mynegwyd pryderon ynghylch a oes modd cyflawni'r amserlenni o ystyried y sefyllfa sydd ohoni;
- mae pwynt 1.1 ar dudalen 7 yr adroddiad yn nodi pryderon ynghylch adnoddau. Roedd hyn yn peri pryder i Aelodau'r Pwyllgor sy'n gofyn am adroddiad pellach ar y mater hwn a fydd yn cynnwys gwybodaeth am adnoddau ariannol a staffio;
- bod adroddiad ar gynnydd y Cynllun Gweithredu yn cael ei gyflwyno i'r Pwyllgor ymhen chwe mis.

Cyflwynodd y Rheolwr Corfforaethol: Porth Cymorth Cynnar adroddiad ar gyflawniadau Uned y Gofalwyr a'r cynnydd a wnaed yn erbyn y targedau a'r amcanion y cytunwyd arnynt ar gyfer 2019-2020.



Mae'r adroddiad yn nodi fod Cyngor Sir Ceredigion yn parhau i fod yn ymrwymedig i ddarparu'r gwasanaeth gorau posib gyda phwyslais ar ganlyniadau, er mwyn gwella bywydau Gofalwyr ac er mwyn parhau i wella cymorth, gwasanaethau a chydnabyddiaeth Gofalwyr yng Ngheredigion. Mae'r Ddeddf yn darparu diffiniad newydd o ofalwr fel "person sy'n darparu neu'n bwriadu darparu gofal i oedolyn neu blentyn anabl". Mae hyn yn dileu'r gofyniad bod yn rhaid i ofalwyr ddarparu "swm sylweddol o ofal yn rheolaidd".

Cyflwynodd y Rheolwr Corfforaethol adroddiad ar 2019/20 gan adlewyrchu pedwaredd flwyddyn cyfnod pontio Llywodraeth Cymru rhwng Mesur Strategaethau Gwybodaeth ac Ymgynghori ar gyfer Gofalwyr (Cymru) 2010 a Deddf Gwasanaethau Cymdeithasol a Llesiant (Cymru) 2014.

#### **CANLYNIAD / EFFAITH**

Yn llythyr Llywodraeth Cymru, dyddiedig 14 Mawrth 2018, maen nhw'n nodi eu disgwyliad bod lechyd, Awdurdodau Lleol a'r Trydydd Sector yn cydweithio mewn partneriaeth i gefnogi gofalwyr o dan y Ddeddf a hynny drwy:

- Helpu i fyw yn ogystal â gofalu darparu cyfleoedd i ofalwr gael seibiannau rhesymol o'u rôl gofalu er mwyn iddynt allu parhau i ofalu a chael bywyd eu hunain y tu hwnt i ofalu;
- Adnabod a chydnabod Gofalwyr gwella cydnabyddiaeth Gofalwyr o'u rôl a sicrhau bod y cymorth angenrheidiol ar gael iddynt;
- Darparu gwybodaeth, cyngor a chymorth bod Gofalwyr yn derbyn cyngor priodol ble bynnag a phryd bynnag y mae angen hynny arnynt.

Mae Partneriaeth Gofal Gorllewin Cymru wedi derbyn yr adroddiad ac yn unol â chyfarwyddeb adrodd Llywodraeth Cymru, cyflwynwyd y ddogfen hon i Lywodraeth Cymru ac fe'i derbyniwyd.

Estynnodd y Cadeirydd ei ddiolch i'r Rheolwr Corfforaethol a thîm y Gofalwyr am barhau i wneud gwaith rhagorol. Ar ôl trafod, cytunodd y Pwyllgor i nodi adroddiad Adroddiad Blynyddol Uned y Gofalwyr i'r gwasanaethau cymdeithasol 2019-20.

Ar 18 Chwefror 2021, derbyniodd yr Aelodau adroddiad ar y gyllideb ddrafft ar gyfer 2021-22 er mwyn:

- Ystyried y gyllideb a oedd yn cael ei hargymell gan y Cabinet ar gyfer 2021/2022;
- Ystyried y cynigion ar gyfer Lleihau Costau/Arbedion i'r Gyllideb 2021/22, ac;
- Ystyried y newidiadau arfaethedig i Ffioedd a Chostau'r Cyngor 2021/22.

## **CANLYNIAD / EFFAITH**

Yn dilyn ystyriaeth, cytunodd yr Aelodau i argymell bod y Cabinet yn:

- 1. **CYMERADWYO** cyllidebau perthnasol y maes gwasanaeth o fewn cylch gwaith y Pwyllgor. Cyflwynwyd dau opsiwn o ran arbedion i Aelodau'r Pwyllgor i'w hystyried ar gyfer y Gwasanaeth Polisi, Perfformiad a Diogelu'r Cyhoedd. Cytunodd mwyafrif Aelodau'r Pwyllgor i argymell bod y Cabinet yn:
  - Cymeradwyo opsiwn b) lleihau'r wardeiniaid cymunedol o 2 aelod o staff cyfwerth ag amser llawn i 1.6 cyfwerth ag amser llawn.
- 2. **CYMERADWYO'r** Ffioedd a Chostau arfaethedig fel yr amlinellir ym Mhapur C, Atodiad 1 papurau'r agenda, (tudalennau 1-14 o 51) yn amodol ar ystyried yr argymhelliad a ganlyn:
  - Bod y ffioedd arfaethedig a restrir ar dudalen 4 mewn perthynas â Sefydliadau Bridio Cŵn i gyd yn destun cynnydd o 6%, yn hytrach na'r codiadau canrannol arfaethedig sy'n amrywio o 4.9% i 5.1%.
- 3. **CYMERADWYO'r** cynlluniau Cyfalaf perthnasol yn y Rhaglen Gyfalaf arfaethedig.

Derbyniodd y Cabinet argymhelliad rhif 1, gwrthododd rif 4 a derbyniodd argymhelliad

Rhoddodd y Swyddog Arweiniol Corfforaethol: Polisi, Perfformiad a Diogelu'r Cyhoedd wybodaeth gefndir i adroddiad ar y diwygiadau i Reoliadau Mangreoedd Di-fwg (Cymru) 2007- y gofynion ychwanegol yn sgil yr ardaloedd awyr agored di-fwg newydd

a gyflwynwyd yn Rheoliadau Mangreoedd a Cherbydau Di-fwg (Cymru) 2020. Mae angen awdurdodiad o dan y rheoliadau uchod ar y swyddogion Diogelu'r Cyhoedd er mwyn gorfodi'r ddeddfwriaeth ar ran yr Awdurdod.



#### **CANLYNIAD / EFFAITH**

Trafododd yr Aelodau'r wybodaeth yn helaeth, ac roedd y pwyntiau a godwyd yn cynnwys y canlynol:

- 1. Angen cynnwys gwaharddiad ar fêpio mewn ardaloedd dim ysmygu. Er nad yw hyn wedi'i gynnwys yn y rheoliadau ar hyn o bryd, nodwyd y gallai'r Pwyllgor argymell gwahardd fêpio ar safleoedd a thir y Cyngor, fodd bynnag ni fyddai gan y Cyngor unrhyw bwerau gorfodi mewn perthynas â fêpio. Nodwyd nad yw Awdurdodau eraill yng Nghymru wedi cyflwyno gwaharddiad ar fêpio, ond gall Ceredigion fwrw ati os caiff hynny ei gymeradwyo.
- 2. Mynegwyd pryderon ynglŷn â gyrwyr bysiau yn ysmygu mewn meysydd parcio wrth aros i ddisgyblion fynd ar eu bysiau. Byddai angen eglurder ynghylch a yw mannau parcio bysiau ar eiddo'r ysgol, ac os felly byddai'n ofynnol iddynt beidio ag ysmygu.
- 3. Nodwyd bod arwyddion wedi'u prynu i'w harddangos ar safleoedd sy'n eiddo i Gyngor Sir Ceredigion.
- 4. Cynigiwyd gweithdy i'r Cyngor gan fod y ddeddfwriaeth newydd yn effeithio ar bob ward.
- 5. Nododd rhai aelodau y byddai'n anodd plismona'r gwaharddiad. Fodd bynnag, nodwyd bod cydymffurfiaeth wedi bod yn gadarnhaol ers i'r ddeddfwriaeth ar beidio ag ysmygu ddod i rym. Nodwyd nad oes adnoddau ychwanegol i roi'r ddeddfwriaeth newydd ar waith.

Roedd yn ofynnol i aelodau'r pwyllgor wneud y canlynol:

- Ystyried cynnwys a goblygiadau'r adroddiad ac argymell y cymerir camau i sicrhau bod pob un o leoliadau di-fwg yr Awdurdod Lleol yn cydymffurfio â'r gofynion cyfreithiol newydd;
- Nodi'r gofynion gorfodi ychwanegol ar wasanaeth Diogelu'r Cyhoedd;
- Argymell cynnwys e-sigaréts yn rhan o'r gwaharddiad ar ysmygu mewn rhai (neu'r cyfan) o'r lleoliadau di-fwg y mae'r Awdurdod Lleol yn gyfrifol amdanynt; ac argymell unrhyw newidiadau angenrheidiol i'r Cyfansoddiad er mwyn adlewyrchu'r ffaith bod Rheoliadau Mangreoedd a Cherbydau Di-fwg (Cymru) 2020 yn cael eu gweithredu.

Derbyniodd y Pwyllgor yr argymhellion hyn gydag awgrym y dylai'r Cyngor Llawn ystyried y canlynol:

- Y dylai unrhyw arwyddion di-fwg sy'n cael eu harddangos roi neges glir ei fod yn cynnwys pob math o ysmygu, gan gynnwys fêpio;
- Dylid darparu canllawiau clir i Gynghorau Cymuned a Thref a chyrff allanol sy'n prydlesu neu'n defnyddio eiddo a/neu dir sy'n eiddo i'r Cyngor; a
- Bod yr Awdurdod yn ymestyn y rheolau ysmygu ar holl safleoedd y Cyngor er mwyn cynnwys fêpio a hynny i hyrwyddo lles y cyhoedd ac i annog pobl ifanc i beidio ag ysmygu (Mynegwyd pryder fod gan fêpio wynt dymunol a bod hyn yn gallu denu pobl ifanc); a
- Bod angen i ni, fel Awdurdod, fod yn rhagweithiol wrth ystyried polisïau o'r fath er mwyn arwain drwy esiampl.

Yn dilyn pleidlais gan y Cyngor Llawn, **PENDERFYNWYD**:

- 1) nodi cynnwys a goblygiadau'r adroddiad a sicrhau bod pob un o leoliadau di-fwg yr Awdurdod Lleol yn cydymffurfio â'r gofynion cyfreithiol newydd.
- 2) gwneud penderfyniad polisi ynghylch cynnwys e-sigaréts yn rhan o'r gwaharddiad ar ysmygu mewn rhai (neu'r cyfan) o'r lleoliadau di-fwg y mae'r Awdurdod Lleol yn gyfrifol amdanynt; a
- 3) dirprwyo dyletswyddau i'r Swyddog Arweiniol Corfforaethol Polisi, Perfformiad a Diogelu'r Cyhoedd i awdurdodi swyddogion Diogelu'r Cyhoedd i ymgymryd â gorfodi priodol yn unol â Rheoliadau Mangreoedd a Cherbydau Di-fwg (Cymru) 2020





Mae Gweithgor Craffu Cyd-bwyllgor lechyd a Gofal Cymdeithasol Canolbarth Cymru yn parhau i graffu ar waith Bwrdd Cyd-bwyllgor lechyd a Gofal Cymdeithasol Canolbarth Cymru (Grŵp Cydweithredol Gofal lechyd Canolbarth Cymru yn flaenorol). Canslwyd y cyfarfodydd yn ystod y cyfnod adrodd hwn, yn sgil pandemig Covid-19.

Fel rheol, cynhelir y cyfarfodydd y prynhawn ar ôl pob un o gyfarfodydd y Bwrdd a byddant yn ailddechrau ym mis Medi 2021. Adroddir arnynt yn y cyfnod adrodd nesaf. Mae'r Cadeirydd, Cyfarwyddwr a Rheolwr Rhaglen y Sir, a'r Cyfarwyddwyr Arweiniol yn mynd i'r cyfarfodydd hyn. Gweithgor Craffu ar y Cyd sy'n cynnwys aelodau o Gyngor Gwynedd a Chyngor Sir Ceredigion (a Chyngor Sir Powys yn flaenorol) yw hwn. Daeth Cyngor Sir Powys â'i aelodaeth i ben ddiwedd 2019.

## **CANLYNIAD / EFFAITH**

Mae hwn yn gyfle i bwyso a mesur swyddogaethau amrywiol, i graffu ar y penderfyniadau a wnaed, ac i ystyried a ellir mynd ati i wella gwasanaethau ac i wneud argymhellion i'r perwyl hwn. Cyfarfu'r Gweithgor bedair gwaith yn ystod y cyfnod adrodd hwn.

Lisa Evans Dwynwen Jones

Swyddog Safonau a Chraffu Swyddog Trosolwg a Chraffu

# Tudalen 103 Eitem Agenda 7

## **Cyngor Sir CEREDIGION**

ADRODDIAD I'R Pwyllgor Cydlynu Trosolwg a Chraffu

DYDDIAD: 1 Rhagfyr 2021

LLEOLIAD: Cyfarfod Rhithiol

TEITL: Hunanwerthuso'r trefniadau craffu

Yng nghyfarfod Pwyllgor y Gwasanaethau Democrataidd a gynhaliwyd ar 23 Chwefror 2018, cytunwyd y byddai'r Swyddogion Craffu yn cynnal adolygiad o effeithiolrwydd y trefniadau Trosolwg a Chraffu yng Nghyngor Sir Ceredigion ac y byddai hyn yn cael ei wneud bob blwyddyn yn y dyfodol.

Yng nghyfarfod y Pwyllgor Gwasanaethau Democrataidd a gynhaliwyd ar 27 Ionawr 2020, penderfynwyd gwneud y canlynol:

- a) Parhau i gynnal yr arolwg yn flynyddol;
- b) Lleihau nifer y cwestiynau gyda'r nod o gynyddu cyfranogiad;
- c) Adolygu fformat yr adroddiad, cyfuno'r ymatebion Cymraeg a Saesneg, a chyfieithu'r ddogfen yn ei chyfanrwydd.

Mae'r ymatebion i'r cwestiynau a ofynnwyd i'w gweld yn Atodiad A. Cafwyd cyfanswm o 15 o ymatebion, mae hyn yn ostyngiad o'i gymharu â'r 25 o ymatebion a dderbyniwyd yn 2020. Roedd rhai aelodau wedi ymateb ar-lein a rhai wedi ymateb drwy'r post. Nid yw enwau'r Aelodau yn cael eu datgelu.


#### ARGYMHELLIAD:

Ystyried yr ymatebion a ddaeth i law o'r holiadur ynghylch hunanwerthuso'r trefniadau craffu (Atodiad A) a nodi unrhyw feysydd i'w gwella, os oes angen.

Enw Cyswllt: Lisa Evans

Swydd: Swyddog Craffu a Safonau

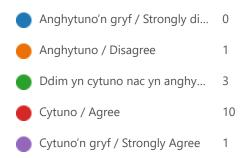
Dyddiad yr Adroddiad: 10 Tachwedd 2021



# Hunanarfaru Craffu / Scrutiny Self-Evaluation 2020/21

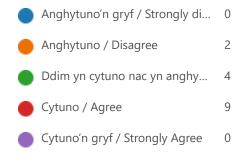
15 Responses 04:28 Average time to complete Active Status

1. Mae Partneriaethau a sefydliadau partner wedi bod yn destun Craffu effeithiol / Partnerships and partner organisations have been the subject of effective Scrutiny



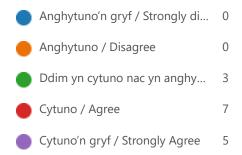


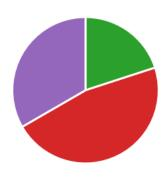
2. Mae'r cyhoedd yn gallu cyfrannu at y gwaith trosolwg a chraffu / The public able to contribute to overview and scrutiny





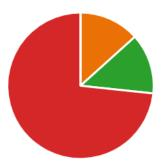
3. Mae gan Craffu berchnogaeth dros ei raglen waith ei hun / Scrutiny have ownership of its own work programme



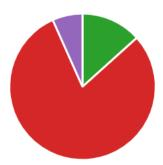


4. Mae aelodau'r pwyllgor Craffu o'r farn fod ganddynt rôl werthfawr a boddhaus / Scrutiny members consider that they have a worthwhile and fulfilling role

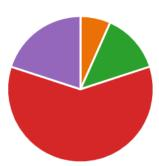




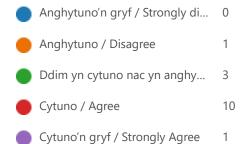
- 5. Mae yna bartneriaeth waith adeiladol gyda'r swyddogion / There is a constructive working partnership with officers
  - Anghytuno'n gryf / Strongly di... 0
  - Anghytuno / Disagree
  - Ddim yn cytuno nac yn anghy... 2
  - Cytuno / Agree 12
  - Cytuno'n gryf / Strongly Agree

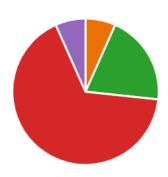


- 6. Mae digon o drefniadau cymorth ar gael i'r broses Graffu / There is sufficient support arrangements for scrutiny
  - Anghytuno'n gryf / Strongly di... 0
  - Anghytuno / Disagree
  - Ddim yn cytuno nac yn anghy... 2
  - Cytuno / Agree 9
  - Cytuno'n gryf / Strongly Agree

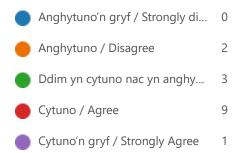


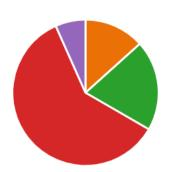
7. Darperir hyfforddiant a datblygiad gyda'r nod o wella craffu / Training and development has been provided with a view to improving scrutiny



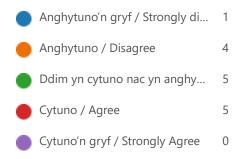


8. Mae newidiadau wedi digwydd o ganlyniad i waith craffu / Changes have been brought about as a result of scrutiny activity





9. Mae cyfarfodydd Craffu sy'n cael eu cynnal o bell drwy fideogynadledda yr un mor effeithiol â chyfarfodydd yn adeiladau'r Cyngor / Scrutiny meetings held remotely by video-conferencing are as effective as meetings in person





Tagalon 100
Powered by Microsoft Forms (https://forms.office.com)   Privacy and cookies (https://go.microsoft.com/fwlink/?LinkId=521839)   Terms of use (https://go.microsoft.com/fwlink/?linkid=866263)

# 10. Sylwadau / Comments

Perhaps greater clarity is required for some of the questions, e.g. for the training question, I recall in particular a training session by WLGA but that wasn't during the period under review. Public participation in scrutiny, I'm unsure as to how to respond in terms of the public being invited to provide views to scrutiny as opposed to the public making their views known, e.g safe zones, music service, gold command. I know that we will be engaging with tenants on the issue of county farms, but that is not the same as the general public. The Authority consults with the Public seeking views on different policies, which might inform discussions at scrutiny, but that is not the same as involving them in a piece of scrutiny work. Are the questions produced by the Authority or are they set by external bodies, if they are internal, it might be worth considering a discussion within the overview committee that has as its membership every Chair/ Vice Chair to see how some of the questions are framed.

Er bod cyfarfodydd rhithiol wedi siwtio sawl aelod, nid yw'n ddelfrydol ar gyfer pawb felly bydd system 50:50, pan ddaw, yn rhoi'r dewis i bobl p'run ai gweithredu o adre neu mynd i adeilad(au)'r Cyngor. Serch hynny, o ran y pwyllgor craffu Dysgu, teimlo'n gryf bod hwn wedi gweithredu'n effeithiol.

Too many agenda items limit the time to discuss properly. This is forgetting that the agendas need to be read. Scrutiny members do not have access to dual screens in order to pick points from agendas as well as following the speakers on video. Reluctance to allow questioning of people with letters behind their names. Limitation on No of questions to be asked.

# 10. Sylwadau / Comments

Perhaps greater clarity is required for some of the questions, e.g. for the training question, I recall in particular a training session by WLGA but that wasn't during the period under review. Public participation in scrutiny, I'm unsure as to how to respond in terms of the public being invited to provide views to scrutiny as opposed to the public making their views known, e.g safe zones, music service, gold command. I know that we will be engaging with tenants on the issue of county farms, but that is not the same as the general public. The Authority consults with the Public seeking views on different policies, which might inform discussions at scrutiny, but that is not the same as involving them in a piece of scrutiny work. Are the questions produced by the Authority or are they set by external bodies, if they are internal, it might be worth considering a discussion within the overview committee that has as its membership every Chair/ Vice Chair to see how some of the questions are framed.

Er bod cyfarfodydd rhithiol wedi siwtio sawl aelod, nid yw'n ddelfrydol ar gyfer pawb felly bydd system 50:50, pan ddaw, yn rhoi'r dewis i bobl p'run ai gweithredu o adre neu mynd i adeilad(au)'r Cyngor. Serch hynny, o ran y pwyllgor craffu Dysgu, teimlo'n gryf bod hwn wedi gweithredu'n effeithiol.

Too many agenda items limit the time to discuss properly. This is forgetting that the agendas need to be read. Scrutiny members do not have access to dual screens in order to pick points from agendas as well as following the speakers on video. Reluctance to allow questioning of people with letters behind their names. Limitation on No of questions to be asked.

# **Cyngor Sir CEREDIGION County Council**

ADRODDIAD I'R: Pwyllgor Cydlynu Trosolwg a Chraffu

**DYDDIAD:** 1af Rhagfyr 2021

**LLEOLIAD:** Cyfarfod dros y we

TEITL: Cyfarfod Bwrdd Gwasanaethau Cyhoeddus (PSB) Ceredigion a

gynhaliwyd ar 17 Medi 2021 a'r Asesiad o Lesiant Lleol Drafft

PWRPAS YR ADRODDIAD: Rhoi cyfle i'r Pwyllgor Cydlynu Trosolwg a Chraffu graffu ar y

penderfyniadau neu'r camau gweithredu a wnaed gan Fwrdd

Gwasanaethau Cyhoeddus Ceredigion.

RHESWM PAM BOD Y
PWYLLGOR WEDLGOFYN

Fel y Pwyllgor Craffu a ddynodwyd i gadw golwg ar

PWYLLGOR WEDI GOFYN effeithiolrwydd cyffredinol y Bwrdd Gwasanaethau Cyhoeddus.

**AM Y WYBODAETH:** 

#### **CEFNDIR:**

O dan Adran 35 o Ddeddf Llesiant Cenedlaethau'r Dyfodol (Cymru) 2015, mae'n ofynnol i Awdurdodau Lleol sicrhau bod gan eu Pwyllgorau Trosolwg a Chraffu y pŵer i graffu ar y penderfyniadau a wneir, neu gamau eraill a gymerir, gan y Bwrdd Gwasanaethau Cyhoeddus (PSB) ar gyfer ardal yr Awdurdod Lleol wrth iddo arfer ei swyddogaethau.

COFNODION CYFARFOD BGC CEREDIGION A GYNHALIWYD AR Y 17 MEDI 2021

Cyflwynir i'r Pwyllgor gofnodion drafft cyfarfod PSB Ceredigion a gynhaliwyd ar 17 Medi 2021, ac maent i'w gweld yn **Atodiad 1.** 

### ASESIAD O LESIANT LLEOL DRAFFT

Mae BGC Ceredigion wedi cynhyrchu'r Asesiad Llesiant Lleol drafft er mwyn llywio'r gwaith o baratoi Cynllun Llesiant Lleol Ceredigion 2023-28. Bydd y Cynllun yn nodi sut y bydd y BGC yn gwella llesiant Ceredigion a'i chymunedau dros y 5 mlynedd nesaf.

Trafodwyd yr Asesiad drafft yng nghyfarfod y BGC ar 18 Tachwedd 2021 ac mae bellach yn cael ei gyflwyno i'w graffu fel rhan o'r broses ymgynghori. Mae'r Asesiad drafft i'w weld yn **Atodiad 2.** 

LLESIANT CENEDLAETHAU'R DYFODOL: Oes Asesiad Effaith Integredig wedi ei gwblhau? Os na, esboniwch pam

Ommeriele

Nac oes, am nad yw'r adroddiad yn newid Polisi neu Wasanaeth.

Crynodeb: Hirdymor: Cydweithio:

Cynnwys: Atal: Integreiddio:

### **ARGYMHELLION**

- i. Derbyn cofnodion drafft cyfarfod Bwrdd Gwasanaethau Cyhoeddus Ceredigion a gynhaliwyd ar 17 Medi 2021.
- ii. Derbyn yr Asesiad o Lesiant Lleol drafft sydd allan i ymgynghoriad cyhoeddus ar hyn o bryd.

### RHESWM DROS YR ARGYMHELLION:

Er mwyn i'r Pwyllgor Cydlynu Trosolwg a Chraffu gyflawni ei rôl o gadw golwg ar effeithiolrwydd cyffredinol y Bwrdd Gwasanaethau Cyhoeddus.

Enw Cyswllt: Alun Williams

Swydd: Swyddog Arweiniol Corfforaethol Polisi a Pherfformiad

**Dyddiad yr Adroddiad:** 08/11/2021

**Acronymau:** Bwrdd Gwasanaethau Cyhoeddus (BGC)

# **Bwrdd Gwasanaethau Cyhoeddus**

# Ceredigion



# **Public Services Board**

#### COFNODION

Cyfarfod 27

17 Medi 2021, 10:00am

Cyfarfod dros Zoom

#### Yn bresennol:

Cyng. Ellen ap Gwynn (EaG) Cadeirydd, Cyngor Sir Ceredigion

Alun Williams (AW) Cyngor Sir Ceredigion

Hazel Lloyd-Lubran (HLL) CAVO

Iwan Cray (IC)

Gwasanaeth Tân ac Achub Canolbarth a Gorllewin

Cymru

Duncan Hamer (DH) Llywodraeth Cymru

Carys Morgans (CM) Comisiynydd Heddlu a Throseddu Dyfed-Powys

Gwilym Dyfri Jones (GDJ)

Anna Bird (AB)

Prifysgol y Drindod Dewi Sant

Bwrdd lechyd Prifysgol Hywel Dda

Cyng, Elwyn Williams (EW)

Gwasanaeth Tân ac Achub Canolbarth a Gorllewin

Un Llais Cymru

Cyngor Sir Ceredigion

Prifysgol Aberystwyth

Cymru

Eifion Evans (EE)

Rhodri Llwyd Morgan (RhLIM)

Cyng. Ben Davies (BD)

Vanessa Cashmore (VC) Coleg Ceredigion/ Coleg Sir Gâr

### Tîm Cymorth BGC/PSB

Diana Davies (DD)

Nia Wyn Jones (NWJ)

Rheolwr Corfforaethol: Partneriaethau a
Pherfformiad (Cyngor Sir Ceredigion - CSC)

Manon Horscroft (MH)

Swyddog Partneriaethau (CSC)

Cathryn Morgan (CM)

Swyddog Cymorth (CSC)

Cydlynydd Teuluoedd yn Gyntaf a Ffoaduriaid (CSC)

### Hefyd yn bresennol:

Rob Starr (RS) Cyngor Sir Ceredigion

Rachel Bentley (RB) CLES

Thomas Vetter (TV) Cyfoeth Naturiol Cymru James Gibb (JG) Adran Gwaith a Phensiynau

27.1 Ymddiheuriadau, cyflwyniadau a datganiadau o fuddiant

Dechreuodd y Cadeirydd y cyfarfod drwy groesawu pawb. Nid oedd dim datganiadau o fuddiant.

## Ymddiheuriadau:

Uwcharolygydd Robyn Mason, Heddlu Dyfed-Powys

Prif Arolygydd Christina Fraser, Heddlu Dyfed-Powys

Steve Moore, Bwrdd Iechyd Prifysgol Hywel Dda

Pat Smith, yr Adran Gwaith a Phensiynau

Christine Harley, Gwasanaeth Prawf a Chyfiawnder

Maria Battle, Bwrdd Iechyd Prifysgol Hywel Dda

Gillian Wells, Cyfoeth Naturiol Cymru

Ros Jervis, lechyd Cyhoeddus Cymru

Caitlin Theodorou, Cyngor Sir Ceredigion

Pedr ap Llwyd, Llyfrgell Genedlaethol Cymru

Dr Andrew Cornish, Coleg Ceredigion / Coleg Sir Gâr

# 27.2 Cofnodion cyfarfod blaenorol BGC Ceredigion – 12.07.21

Cytunwyd bod cofnodion y cyfarfod a gynhaliwyd ar 12.07.21 yn gywir.

### 27.3 Materion yn codi o'r cyfarfod blaenorol

Nid oedd dim materion yn codi o'r cyfarfod blaenorol.

# 27.4 Diweddariad am Raglen bartner: Adeiladu Cyfoeth Cymunedol (CLES)

Mae Rachel Bentley (RB) a'r tîm wedi bod yn gweithio gyda Llywodraeth Cymru a phum ardal glwstwr yng Nghymru, gan gynnwys BGC Ceredigion, i gyflwyno ac ymgorffori egwyddorion Adeiladu Cyfoeth Cymunedol. Mae'r map trywydd yn mynd rhagddo ac mae'r prosiect wedi cyrraedd Cam 4: Gweithredu'r cynlluniau gwaith. Bydd y gweithgorau'n bwrw ymlaen â hyn.

Cynhelir digwyddiad ar gyfer busnesau cymdeithasol a'r VCSE ar 28 Medi fel rhan o 'Thema 3 – Galluogi cyflenwyr trydydd sector a chydweithredol i gystadlu ar lefel gyfartal'. Cytunwyd, er mwyn bod mor effeithiol â phosib, fod angen cynrychiolaeth o sefydliadau 'angor' y BGC yn ogystal â'r cyflenwyr trydydd sector a chydweithredol. Gwnaed cais am fwy o gefnogaeth gan y rhai a oedd yn bresennol yn y cyfarfod cychwynnol.

# CAM GWEITHREDU: Tîm y BGC i gylchredeg eto y gwahoddiad i'r digwyddiad Busnesau Cymdeithasol ar 28 Medi.

Thema 5 yw Caffael Bwyd; mae hyn wedi'i flaenoriaethu gan Fyrddau Gwasanaethau Cyhoeddus eraill felly mae cyfle i rannu arfer da.

Nododd Duncan Hamer (DH) fod blaenoriaethau'r rhaglen hon yn cyfateb i rai o flaenoriaethau allweddol Llywodraeth Cymru, yn enwedig yn ardal Powys/Ceredigion. Mae rhywfaint o waith eisoes wedi'i wneud, er enghraifft, sefydlu GwerthwchiGymru a chynnig cymorth i fusnesau sy'n cychwyn arnynt.

CAM GWEITHREDU: Rachel Bentley i rannu cyflwyniad PowerPoint y rhaglen bartner Adeiladu Cyfoeth Cymunedol gydag aelodau'r BGC drwy'r Tîm BGC.

# 27.5 Adroddiad Blynyddol Strategaeth Mynd i'r Afael â Chaledi 2020/21

Cyflwynodd Cathryn Morgan (CM) Adroddiad Blynyddol 2020/21 y Strategaeth Mynd i'r Afael â Chaledi.

Bydd gwaith yr is-grŵp Tlodi BGC yn bwydo i mewn i'r Asesiad Llesiant presennol a bydd canfyddiadau'r Asesiad Llesiant yn llywio'r Strategaeth nesaf 'Mynd i'r Afael â Chaledi'.

Nodwyd nad yw'r meysydd penodol sy'n peri pryder i'r BGC ac sydd i'w hystyried yn flaenoriaeth yn cael eu disgrifio yn yr adroddiad ac nad oes llwybr ffurfiol i gasglu'r wybodaeth hon o fewn y fframwaith monitro presennol.

CAM GWEITHREDU: Cathryn Morgan i addasu fframwaith monitro'r cynllun gweithredu ar gyfer Mynd i'r Afael â Chaledi i gynnwys ffyrdd o gasglu pryderon i'r BGC weithredu yn eu cylch.

Cynigiodd Rhodri Llwyd Morgan (RhLIM) fod Prifysgol Aberystwyth yn cyfrannu i gynllun gweithredu'r Strategaeth Mynd i'r Afael â Chaledi ac yn ei gefnogi.

CAM GWEITHREDU: Cathryn Morgan a Rhodri Llwyd Morgan i drafod ymhellach yn dilyn y cyfarfod.

Gofynnodd Iwan Cray (IC) i CM ailystyried y llun ar dudalen flaen yr adroddiad.

# CAM GWEITHREDU: Cathryn Morgan i newid y llun ar flaen y ddogfen.

Dywedodd cydweithwyr yn yr Adran Gwaith a Phensiynau eu bod yn gweld cynnydd yn nifer y cleientiaid sydd â phroblemau iechyd meddwl ac yn ei chael hi'n anodd dod o hyd i ddarpariaeth ddigonol i'w cefnogi. Ni welwyd wyneb yn wyneb rai o'r bobl sy'n hawlio ers mis Mawrth 2020. Mae pryderon hefyd ynghylch dileu'r £20 yr wythnos a ychwanegwyd at y Credyd Cynhwysol.

### 27.6 Fframwaith Gweithredu yn seiliedig ar le – cynigion ar gyfer prosiectau peilot

Dywedodd Hazel Lloyd-Lubran (HLL) fod Grwpiau Prosiect y BGC bellach wedi dechrau'r newid tuag at fframwaith darparu ar sail lleoedd.

Cyfarfu aelodau presennol y Grŵp Prosiect BGC yng Ngorffennaf/Awst i ystyried y dull hwn sy'n seiliedig ar le. Cyfarfu Cadeiryddion y Grŵp Prosiect ar 6 Medi i ystyried yr adborth a'r

syniadau posib ar gyfer brosiectau. Cyflwynir y tri phrosiect isod i'r BGC i'w hystyried fel Prosiectau Peilot seiliedig ar Le ar gyfer cyfnod Cynllun Llesiant Lleol 2018-2023. Fe'u dewiswyd am eu bod yn cynnig cyfleoedd i bartneriaid y BGC gydweithio ac ychwanegu gwerth at bob un o'r prosiectau.

- 1. Canolfan Llesiant Llanbedr Pont Steffan
- 2. Aberystwyth Carbon Niwtral a'r Strategaeth Datgarboneiddio
- 3. lechyd Cymunedol ac Atebion Cymdeithasol ar gyfer trechu Tlodi a hyrwyddo Lles yn Aberteifi

Mae gwaelod y ddogfen yn rhestru adnoddau a ffyrdd o weithio a ddylai blethu drwy'r 3 phrosiect. Diolchodd HLL i holl aelodau'r Grŵp Prosiect am gyfrannu.

CAM GWEITHREDU: Cytunodd aelodau'r BGC ar y fframwaith cyflawni newydd ar sail lle ac anogwyd yr aelodau i gadw aelodau presennol y grŵp prosiect ynghlwm yn y gwaith lle bo modd.

Agorodd Diana Davies (DA) drafodaeth ar enwebu aelodau o'r BGC i arwain ar bob un o'r tri Grŵp Prosiect allweddol. Ni ddaeth hyn i fwcwl.

CAM GWEITHREDU: Tîm Cymorth y BGC i gael trafodaethau pellach ynghylch arweinwyr posib ar gyfer pob prosiect ac aelodau ar gyfer y tri grŵp prosiect newydd.

Awgrymodd y Cadeirydd fod Aelod Etholedig o'r Cabinet yn eistedd ar bob Grŵp Prosiect i hyrwyddo'r gwaith ac enwebodd y canlynol:

- 1. Canolfan Llesiant Llanbedr Pont Steffan Y Cynghorydd Catherine Hughes, sydd â gwasanaethau hamdden a lles ymhlith ei chyfrifoldebau.
- 2. Aberystwyth Carbon Niwtral Y Cynghorydd Alun Williams, Hyrwyddwr Cynaliadwyedd yr Aelodau ac aelod etholedig ward Bronglais, Aberystwyth,.
- 3. Cymuned Aberteifi Y Cynghorydd Catrin Miles, Hyrwyddwr yr Aelodau dros Blant a Phobl Ifanc a threchu tlodi. Hefyd yn aelod etholedig dros ward Teifi, Aberteifi.

CAM GWEITHREDU: Tîm Cymorth y BGC i gysylltu â'r Aelod Etholedig a enwebwyd o'r Cabinet i ofyn am eu cefnogaeth i'r tri grŵp prosiect newydd.

# 27.7 Y diweddaraf o ran Grwpiau Prosiect y BGC:

### i. Menter ac Arloesedd

Dywedodd y Cadeirydd fod y wybodaeth ganlynol wedi'i dosbarthu i aelodau'r Bwrdd drwy e-bost brynhawn ddoe a darllenodd y neges ar ran Russell Hughes-Pickering, Cadeirydd y Grŵp Prosiect, nad oedd yn gallu bod yn y cyfarfod.

Roedd Grŵp Gorchwyl o'r Grŵp Prosiect Menter ac Arloesi wedi cyfarfod yn gynharach yr wythnos hon ac wedi paratoi'r canlynol i'r Bwrdd ystyried:

"Ceredigion - Lle Cyfleoedd - Gweithlu Ein Dyfodol".

Er mwyn canolbwyntio'n benodol ar Les Economaidd Ceredigion, mae angen ystyried o ble y bydd y sgiliau a'r bobl yn dod yn y dyfodol. Ar hyn o bryd mae busnesau yn wynebu heriau o ran nodi a chael gafael ar bobl sydd â'r sgiliau angenrheidiol i hwyluso twf y busnes. Mae canfyddiad hefyd fod Ceredigion yn brin o ran y cyfleoedd economaidd a gynigir.

Mae colli poblogaeth ymhlith y garfan sy'n economaidd weithgar yn parhau i fod yn realiti ac mae angen gwneud rhagor o waith i newid y naratif parthed y cyfleoedd y gellir eu cynnig ar lefel leol. Mae angen ystyried y pedair haen weithredu, hynny yw, yn lleol, yn rhanbarthol, yn genedlaethol ac ar lefel y DU, a byddai'r dull hwn, wrth gwrs, yn gosod Ceredigion yng nghanol y cynllun peilot hwn sy'n seiliedig ar le. Fel cynllun peilot ledled y Sir, gallai hyn fod yn opsiwn deniadol sy'n cynnig y potensial i ategu'r cynlluniau peilot eraill a gynigir. Er mwyn anelu am lwyddiant, byddai angen i bartneriaid weithio ar y cyd a chyfuno adnoddau i fynd i'r afael â chanfyddiad pobl ifanc o Geredigion fel lle i fyw, i weithio a hefyd i gymdeithasu.

Mae partneriaid unigol eisoes yn ymgymryd ag elfennau o'r gwaith hwn ond byddai'r BGC yn ychwanegu gwerth pellach drwy gydweithio o ran adnoddau ac ymdrechion. Mae'n hanfodol canolbwyntio ar addysg, sgiliau, gyrfaoedd a mentora llwybrau a fyddai'n pontio'r bwlch rhwng dyheadau unigolion a gofynion cyflogwyr. Yn enwedig, gallai entrepreneuriaid ifanc elwa'n uniongyrchol o gefnogaeth arweinwyr busnes. Mae'r peilot yn cynnig cyfle i ddefnyddio arolygon cyrchfan, mapio anawsterau, ystyried cynlluniau megis rhaglen Paru Graddedigion a mynd i'r afael yn effeithiol - mewn ffordd amlasiantaethol - â'r pedair colofn a nodir yn y Strategaeth Economaidd. Mae partneriaid am ystyried a fyddai modd sefydlu lle i bobl ifanc archwilio'u syniadau ar gyfer dechrau busnes drwy greu cymuned fenter gefnogol sy'n canolbwyntio ar gydweithio a mentora.

Nododd y Cadeirydd fod y materion a ddisgrifir uchod yn bwysig iawn ac y byddent, gobeithio, yn cael eu dwyn ynghyd yn rhanbarthol drwy Bartneriaeth Tyfu Canolbarth Cymru a Phartneriaeth Dysgu a Sgiliau Ranbarthol Canolbarth Cymru. Wrth i faterion ddod yn eu blaen, bydd yn bwysig inni fanteisio ar bob cyfle lleol, gan gynnwys cyfleoedd ariannu pan fyddant ar gael, yn enwedig y rhai a ddaw'n uniongyrchol i'r siroedd o San Steffan. Nododd y Bwrdd yr adroddiad.

- ii. Grŵp Prosiect Atebion Cymdeithasol a Gwyrdd er lles Iechyd Cylchredwyd cofnodion cyfarfod blaenorol 16.08.2021 cyn y cyfarfod.
  - iii. Grŵp Prosiect Newid Hinsawdd ac Adnoddau Naturiol

Cylchredwyd cofnodion cyfarfod blaenorol 29.07.2021 cyn y cyfarfod.

### iv. Grŵp Prosiect Deall ein Cymunedau

Cylchredwyd cofnodion cyfarfod blaenorol 20.07.2021 cyn y cyfarfod.

## v. Grŵp Prosiect Cydleoli ac Integreiddio Gwasanaethau Rheng Flaen:

Cylchredwyd cofnodion cyfarfod blaenorol 26.07.2021 cyn y cyfarfod.

### vi. Grŵp Prosiect Hyfforddiant Cydnerthedd

Cylchredwyd cofnodion cyfarfod blaenorol 13.08.2021 cyn y cyfarfod.

Nid oedd dim materion yn codi o'r Cofnodion ar gyfer pob Grŵp Prosiect a diolchodd y Cadeirydd i Gadeiryddion y Grwpiau Prosiect am eu gwaith.

# 27.8 Asesiad o Lesiant Lleol

Rhoddodd Rob Starr (RS) ddiweddariad bras ar gynnydd y gwaith ar yr Asesiad Llesiant Lleol. Mae'r safle Ymgysylltu canolog newydd Dweud eich Dweud/ Have your say bellach yn fyw ac yn galluogi pobl i ymateb i'r Asesiad mewn ffordd fwy rhyngweithiol. Mae'r Arolwg Llesiant Rhanbarthol wedi bod yn fyw ers dechrau mis Awst a bydd yn cau ar 8 Hydref. Mae digwyddiadau ymgysylltu ar y gweill ac mae dolenni i'r arolwg yn cael eu postio'n rheolaidd ar y cyfryngau cymdeithasol. Mae nifer yr ymatebwyr i'r arolwg yn codi'n ddyddiol. Mae'r Cydlynydd Llesiant Rhanbarthol newydd bellach wedi'i benodi ac yn cyfrannu'n rhagorol i'r tîm. Cyflwynir drafft cyntaf yr Asesiad a'r prif ganfyddiadau gerbron cyfarfod y BGC ganol mis Tachwedd.

Mae ymatebwyr BAME, dynion a phobl o dan 24 oed yn parhau i gael eu tangynrychioli yn y broses ymgysylltu a gofynnodd RS am gymorth oddi wrth y ddwy Brifysgol a Choleg Ceredigion i helpu i gasglu barn y genhedlaeth iau.

CAM GWEITHREDU: Rob Starr i gysylltu â Vanessa Cashmore, Rhodri Llwyd Morgan a Gwilym Dyfri Jones i ofyn iddynt ddosbarthu arolwg yr Asesiad o Lesiant Lleol i'w myfyrwyr.

# 27.9 Cynllun Adleoli pobl o Affganistan

Ar 7 Medi, cymeradwyodd aelodau Cabinet Cyngor Sir Ceredigion y penderfyniad i gynnig adleoli o leiaf dau deulu o dan gynllun Adleoli Staff a Gyflogwyd yn Lleol yn Affganistan. Mae dau eiddo bellach wedi'u nodi o'r sector rhentu preifat ac mae gwaith bellach ar y gweill i baratoi ar gyfer dyfodiad dau deulu i Geredigion. Gwahoddwyd aelodau'r BGC i gefnogi'r cynllun a chael diweddariadau drwy grŵp BGC Ceredigion, 'Adleoli Ffoaduriaid'.

Penderfyniad: Cytunodd yr Aelodau i gefnogi'r cynllun adleoli yng Ngheredigion a'i fod yn cael ei fonitro gan grŵp BGC Ceredigion, Adleoli Ffoaduriaid.


## 27.10 Unrhyw fater arall

Nid oedd yr un mater arall. Daeth y Cadeirydd â'r cyfarfod i ben drwy ddiolch i bawb am fod yn bresennol ac am eu cyfraniadau parhaus i'r trafodaethau.

# 27.11 <u>Dyddiadau'r cyfarfodydd nesaf:</u>

**18fed o Dachwedd 2021**, 13:30-15:30 **7fed o fis Mawrth 2022**, 13.30-15.30







# CEREDIGION ASSESSMENT OF LOCAL WELL-BEING

**Ceredigion Public Services Board** 

2021









### **Contact us**

**⊠** By Post:

Ceredigion Public Services Board Canolfan Rheidol Rhodfa Padarn Llanbadarn Fawr Aberystwyth Ceredigion SY23 3UE

## **)** By Telephone :

01545 570881

A **Plain Text Version** or **Easy Read Version** of this document is available from Ceredigion County Council

Status: Draft

**Approved by PSB:** N/A **Publication date:** N/A

(Front cover has been designed using resources from Freepik.com)

# **Contents**

	What do we know about Well-being in Ceredigion?	5
	What have we learnt from the Assessment?	9
	Key Regional Well-being Themes	13
	Future Trends Affecting Ceredigion	14
	Introduction	
1.1	The Well-being of Future Generations (Wales) Act 2015	16
1.2	About the Assessment of Local Well-being	19
	How did we undertake the assessment?	
2.1	A regional approach	22
2.2	Role of the Third Sector	22
2.3	How is the assessment structured?	23
2.4	Gathering data and evidence	24
2.5	The impact of the COVID-19 pandemic	25
2.6	Engagement and consultation	25
2.7	How we have applied the sustainable development principle	27
2.8	The Assessment and the Seven National Well-being Goals	28
	About Ceredigion	
3.1	Ceredigion Geography	32
3.2	Population	32
3.3	Natural Environment	33
3.4	People and Environment	34
3.5	Economy	35
3.6	Brexit	35
3.7	Connectivity	36
3.8	Welsh Language and Culture	36
	New Beginnings	
4.1	Welcome to the world	39
4.2	First Years	43
	Childhood	
5.1	Growing Up Healthy	48
5.2	Strong Foundations	53
5.3	Adverse Childhood Experiences	57
5 4	Coming Together	58

# Youth

6.1	Growing Independent	64
6.2	Out and About as part of the Community	69
6.3	Broadening Horizons: First Home and Job	74
	Adulthood	
7.1	Being An Adult	85
7.2	Part of a Community	89
7.3	Close to Nature	101
7.4	Home and Family	107
7.5	Caring and Responsibilities	111
7.6	Health for the Future	114
7.7	Job, Career and the Economy	119
7.8	Workplace Well-being	128
	Older People	
8.1	Ageing Well	133
8.2	A Suitable Home	137
8.3	Maintaining Independence	140
8.4	Needing Help	142
8.5	At the End	144
	Next Steps	
9.1	Publishing the Assessment	148
9.2	Using the Sustainable Development Principle	148
9.3	Stakeholder Engagement	148
9.4	Developing Understanding	149
9.5	Future Plans	149
	Endnotes	150
	Appendices (available as separate attachments)	
1	Joint Regional Methodology	
2	Organisations Consulted	
3	Engagement and Consultation Events	
4	Data Sources	
5	Data Gaps  Classary of Torms	
6 7	Glossary of Terms Community Areas in Ceredigion	
8	Community Area Profiles	
9	National Well-being Indicators	
10	Regional Framework for Engagement and Consultation	
11	Well-being Survey Feedback Report	
12	Feedback from PSB Project Group Workshops	

# WHAT DO WE KNOW ABOUT WELL-BEING IN CEREDIGION?

Our assessment has told us a great deal about the social, economic, cultural and environmental well-being of people and communities in Ceredigion. Here are some examples of what we know from each life stage:

# **New Beginnings**



- The cost of living is increasing and there is a strong link between poverty and longer-term health.
- It is essential that mothers are able to access the correct support that they need for their health and mental well-being and recognising **perinatal mental health conditions**.
- Aberystwyth South is the only area in Ceredigion with a higher percentage of **low birth weights** than the national average.
- Long-term trends in childhood **immunisation** uptake in Ceredigion are improving and remain positive.
- Mothers in Ceredigion are significantly more likely to **breastfeed** their babies at 10 days following birth, and the rate of those breastfeeding who live in the Flying Start areas of Ceredigion is the highest in Wales.
- Ensuring that parents have **adequate paid leave** for the birth of a child is important for the well-being of both the infant and the parents.
- Low socio-economic status can affect **parental self-esteem**, self-confidence and the quality of parenting. Average incomes in Ceredigion are lower and therefore the cost of raising children are challenging for some parents. Cardigan & Aberporth is the community area with the highest proportion of its population in income deprivation at 19%.
- Flying Start provides **childcare** of the highest quality and has been highly effective in Ceredigion for families in our most deprived areas.
- There is a need to attract more **Welsh speaking childminders** to Ceredigion, especially in the north and mid areas of the county, in particular the Aberystwyth and Aberaeron community areas.
- Ensuring that **Welsh speakers** pass on the language down the generations and that children have the opportunities to **socialise in the language of their local area** is beneficial to their well-being and the promotion of the Welsh language.

# Childhood



- Childhood obesity has decreased in Ceredigion and the county has the highest proportion of children taking part in sport outside of school across Wales. However, secondary age children are less likely to undertake at least three occasions of activity per week, and increasing participation of females in sport, particularly since the COVID-19 pandemic, has been recognised as a national issue by Sport Wales.
- **Child poverty** in Ceredigion is higher than average and has seen the second highest increase nationally since 2014/15. In Ceredigion 3,459 children are living in poverty. This is key a **regional issue** affecting Carmarthenshire and Pembrokeshire as well.
- The data available suggest that **in-work poverty** is increasing and remains a key challenge for households, particularly in Aberystwyth North, Cardigan & Aberporth and Aberystwyth South.
- The Ceredigion **education system** is one of the strongest in Wales and one of the County's primary assets. The additional **life-skills of Welsh medium education** are wide-reaching to all aspects of well-being.
- The gap between the top GCSE results of pupils from deprived backgrounds and those from non-deprived

- backgrounds had widened.
- It is unlikely that the childcare provision available is sufficient in meeting the needs of parents in Ceredigion.
   Provision of childcare in the county will need to adapt to meet the changing needs and more flexible working patterns in the future.
- Attitudes of children towards **outdoor play** in Ceredigion are positive. The provision and encouragement of children to take part in outdoor activities is essential during the short term recovery period from COVID-19.
- Our engagement with younger people highlighted their **desire for more play areas** and **recreational facilities** in Ceredigion.
- Children feel connected to their **local natural environment** and recognise the importance of protecting the environment for theirs and future generations. **Climate change** was recognised by children as the biggest challenge being faced currently, more than twice as great as any other threat.
- Further research is needed to understand the full impact of the **COVID-19 pandemic** and associated isolation on the **well-being of children** within the different communities of Ceredigion.

# Youth



- Ceredigion has long been an **exporter of its younger population** to other parts of the UK in search of education, career and social opportunities and higher salaries. The impact is more than just economic it has longer-term implications for culture, language and the demographics of the Welsh heartlands.
- Younger people in Ceredigion identify connectivity, employment opportunities and affordability of housing as key to making a difference to their future.
- The **student population** is integral to the county's economy, but the number of students has been decreasing since 2014/15.
- The rate of **under 18 conceptions** per 1,000 females in Ceredigion is much lower than the national average, and has been gradually declining since 2014.
- Continuing to upgrade digital infrastructure facilities and investment in public transport will enable young people to stay connected and improve well-being.
- It is essential that younger people can access mental health support and the COVID-19 pandemic has likely exacerbated many mental health issues in young people.
- **Environmental awareness** and concerns over protecting the environment continues to grow amongst our younger population. Young people were most concerned about fly-tipping and the loss of green spaces.
- The top three things that young people wanted to be put in place to improve the environment, was for recycling
  to be made easier, better routes connecting towns/villages and affordable transport.
- Despite the low crime figures in Ceredigion, feeling safe features prominently in the well-being survey and stakeholder events. When considering the future, younger people were most concerned by Prejudice and Community resources being closed down.
- While there have been concerns that the **Welsh language** is being spoken less outside of educational settings in general daily life, our survey results indicate a **strong connection** to Welsh **language and culture** amongst younger people, and an equally strong desire to actively maintain that for future generations.
- Housing affordability remains a key driver in the well-being of future generations in Ceredigion.
- The COVID-19 pandemic has highlighted the way in which younger people have been **disproportionately affected**.
- The mismatch between **jobs and skills** in the county, in sectors where there may be a skills gap or skills shortage will be a key challenge for the local economy.

# **Adulthood**



- The number of people attending or participating in arts, culture or heritage activities is declining in Ceredigion. Despite the decline in visitor numbers, our Well-being Survey demonstrates that people value the role that arts and culture plays in their lives.
- Ceredigion residents are the most **satisfied with their local area** as a place to live across Wales. However, just under 1/5th of residents feel that they can **influence decisions**. More needs to be done to work coproductively with communities to ensure their **voices are heard**.
- **Hate crime** incidents have increased across the Dyfed-Powys region during 2020-21, which may partly explain the decline in perceptions of safety.
- The decline in **Welsh speakers** presents one of the most significant challenges to the socio-cultural and economic landscape in Ceredigion. Opportunities to learn Welsh or improve existing Welsh skills are essential, as are the ongoing initiatives to promote the use of the Welsh language
- To enable a well-connected Ceredigion, greater public transport availability, better digital connectivity and shorter distances to access services is required. We must ensure that certain groups are not are not disproportionally affected by these challenges and that the infrastructure can support and adapt to the new ways of working.
- Access to nature and green spaces emerged as the key priority during our engagement with the general
  public on the environment. Further work is required to encourage and enable people, without a private outdoor
  space, or through lack of transport or disability to access public green space in their communities.
- The **Climate and Nature Emergencies** combined are the greatest challenges of our time. Rising temperatures, flooding, coastal erosion, ash dieback, increase in ammonia air pollutions and phosphate levels, and biodiversity loss are the key challenges that Ceredigion faces now and in the future. Ynys Las and Borth are particularly at threat from rising sea levels and coastal erosion.
- The declaration of the **climate emergency** and **nature emergency** is a significant positive step that underlines the urgency with which we must tackle the problem our county and the world faces.
- Ceredigion's air quality is very good.
- Additional support for first time buyers, better quality and more affordable housing and an increase in better
  paid jobs will be required in the future in order to make buying or renting a home more affordable for local
  people in Ceredigion.
- Encouragingly, the number of alleged victims of **emotional and psychological abuse** and **domestic abuse** has decreased in Ceredigion since 2016-17. However, **violence against the person** incidents are increasing.
- Work-life balance featured prominently in our Well-being Survey. Mental health and well-being support and
  flexibility of working will need to continue in order to build resilience within the workforce and improve wellbeing.
- It is likely that the number of unpaid carers will increase in the future. Continued recognition of the vital role
  played by unpaid carers and effective support services to prevent carers from reaching crisis point will be
  needed.
- **Smoking rates** and **alcohol consumption** in Ceredigion will need to be carefully monitored to ensure that they do not deteriorate long-term following the pandemic.
- The COVID-19 pandemic is likely to have affected the **well-being and mental health** of residents in Ceredigion, who already have the 5th lowest score for mental well-being across Wales.
- **Poverty** remains one of the biggest challenges for the county. Low earnings and incomes, affordable childcare, Universal Credit reduction and high housing costs/ housing affordability are the drivers of poverty in Ceredigion.
- **Better access to health care services** was one of the most important things identified by survey respondents to maintain their **physical and mental well-being** over the next ten years.
- **Greater availability** of, and **access to**, **affordable leisure services** in Ceredigion was also key to improving the **physical and/or mental well-being** of our survey respondents over the next ten years.

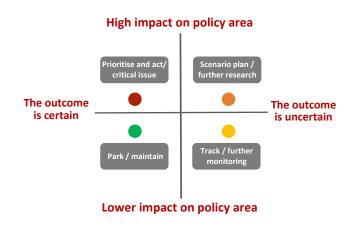
# **Older People**



- Creating the conditions for Ceredigion's older residents to use their skills, knowledge and experience to help others in the community and remain **actively engaged in the economy**.
- Our Well-being Survey and stakeholder events highlight that provision of opportunities to volunteer, be active
  in the local community and keep in touch with others are all essential in achieving a healthier and cohesive
  Ceredigion, now and in the future.
- A higher level of provision will be needed in Housing for Older People, Housing with Care and Nursing Care in the county, in order to meet the needs of the older people's preferences to stay independent and live in their home.
- The cost of **residential and nursing care** is expensive, financial support is provided to those under the £50,000 threshold. Further data is needed at a local level to understand the proportion of self-funders across Ceredigion who would typically pay £33,500 £37,000 annually.
- The number of people aged 65+ in Ceredigion with **dementia** is expected to increase significantly, which is a key local and regional issue for West Wales as higher levels of support will be needed.
- Ceredigion has an ageing population. It is expected that this will put a significant strain on our public services (particularly our local health service) and on our local labour market.
- Not having access to healthcare or other support was the single most important thing identified by Ceredigion
  respondents aged 65+ when looking ahead at how to maintain their physical and mental well-being over the
  next ten years.
- Buildings without **level access** and lack of **disabled parking** were identified as particular barriers to accessing venues and services by Ceredigion's disabled residents.
- The lack of adequate public transport was also high on the list of factors that determines well-being.
- For many, the high costs make it impossible for people to be **cared for in a home**, without financial support. This highlights the specific problem faced by people living in poverty in Ceredigion when needing care.

# Tudalen 129 WHAT HAVE WE LEARNT FROM THE ASSESSMENT?

We have used the *PSB Futures Impact/Certainty Matrix* to provide an indicative assessment of the main themes identified in the Assessment. The aim is to provide context to the findings by providing an initial assessment based on the core data set and the engagement conducted during the summer of 2021. The matrix assesses the themes according to the level of *priority* and their *certainty* of happening, as defined in the sample to the right.



### **Indicative Assessment of Main Themes**

five years

In-work poverty increasing and remains a key issue

Ceredigion education system is a primary asset in Ceredigion

Description	Park or Maintain	Track/ Further monitoring	Scenario plan/ Further research	Prioritise/ Critical issue for area
NEW BEGINNINGS				
Cost of living is increasing				
The need for access to perinatal mental health conditions				
<b>Low birth weights</b> better than average, except in Aberystwyth South	•			
Childhood immunisation is high in Ceredigion				
Breastfeeding rates are high in Ceredigion				
<b>Adequate paid leave</b> is important for the well-being of both the infant and the parents				
Average earnings and incomes are below average				
<b>Flying Start</b> has been highly effective in Ceredigion for families in our most deprived areas	•			
There is a need for more Welsh speaking childminders				
Ensuring children have the opportunities to socialise in the language of their local area			•	
CHILDHOOD				
Childhood obesity decreasing and better than average				
Children <b>taking part in sport</b> outside of school is the highest across Wales	•			
Secondary age children are less likely to undertake at least three occasions of activity per week			•	
Participation of <b>females in sport</b> needs increasing				
Child poverty higher than average and increasing over the last				

Tudalen 1	30		
Welsh medium education is an asset to Ceredigion's pupils	•		
<b>Gap between the top GCSE</b> results of pupils from deprived backgrounds and those from non-deprived backgrounds has widened			
<b>Childcare provision</b> unlikely to be sufficient, and will need to adapt to more flexible working patterns in the future			
Positive attitudes of children towards <b>outdoor play</b>			
Younger people would like more play areas and recreational facilities			
Children feel connected to the <b>natural environment</b> and very aware of the need to <b>protect the environment</b>	•		
<b>Climate change</b> was identified by children as the single biggest challenge being faced currently			
<b>Impact of COVID-19</b> on the well-being of children not fully understood		•	
YOUTH			
Outward migration of young people			
Younger people in Ceredigion identify <b>connectivity</b> , <b>employment opportunities</b> and <b>affordability of housing</b> as key to making a difference to their future.			

YOUTH			
Outward migration of young people			
Younger people in Ceredigion identify <b>connectivity</b> , <b>employment opportunities</b> and <b>affordability of housing</b> as key to making a difference to their future.			•
The <b>student population</b> of the county has been decreasing since 2014/15			
The need to upgrade <b>digital infrastructure</b> facilities and investment in <b>public transport</b> will enable young people to stay connected and improve well-being.			•
<b>Under 18 conceptions</b> in Ceredigion is much lower than the national average and decreasing			
Young people need access to mental health support			
<b>Environmental awareness</b> and concerns over protecting the environment continues to grow			
Young people were most concerned about <b>fly-tipping</b> and the <b>loss of green spaces</b>			
The top three things that young people wanted to be put in place to <b>improve the environment</b> , was for recycling to be made easier, better routes connecting towns/villages and affordable transport.			•
<b>Feeling safe</b> features prominently in The Well-being Survey and stakeholder events.			
Younger people are most concerned by <b>Prejudice</b> and <b>Community resources being closed down</b>			
There is a <b>strong connection</b> to Welsh <b>language and culture</b> amongst younger people	•		
<b>Housing affordability</b> remains a key driver in the well-being of future generations in Ceredigion.			•
Younger people have been <b>disproportionately affected</b> by the COVID-19 pandemic		•	
Mismatch between <b>jobs and skills</b> in the county, in sectors where there may be a shortage will be a key challenge for the local economy			•

ADULTHOOD			
Attendance or participating in arts, culture or heritage activities is declining in Ceredigion Ceredigion residents value the role that arts and culture plays in their lives and well-being Ceredigion residents are the most satisfied with their local	•		
area as a place to live in Wales Only 1/5th of residents feel that they can influence decisions		•	
Opportunities to learn Welsh or improve existing Welsh skills are essential, as are the ongoing initiatives to promote the use of the <b>Welsh language</b> To enable a well-connected Ceredigion, greater public transport availability, better digital connectivity and shorter		•	•
distances to access services is required  Preventing the 'digital divide'			
The <b>Climate and Nature Emergencies</b> combined are the greatest challenges of our time.			•
The declaration of the Climate Emergency and Nature Emergency is a significant positive step in tackling the problem Ceredigion's air quality is very good	•		
Additional support for first time buyers, better quality housing and more affordable <b>housing</b> are needed			•
Victims of emotional and psychological abuse and domestic abuse has decreased in Ceredigion  Violence against the person incidents are increasing			
The need for greater work-life balance and flexible working in the future	•		
The number of <b>unpaid carers</b> will likely increase in the future and will require support		•	
Smoking rates and alcohol consumption in Ceredigion will need to be carefully monitored to ensure that they do not deteriorate long-term following the COVID-19 pandemic	•		
The COVID-19 pandemic is likely to have affected the well- being and <b>mental health</b> of residents in Ceredigion <b>Poverty</b> remains one of the biggest challenges for the county.		•	
Better <b>quality</b> of, and <b>access</b> to <b>health care services</b> was one of the most important things identified by survey respondents to maintain their physical and mental well-being			
Greater availability of, and access to, affordable leisure services in Ceredigion was key to improving the physical and mental well-being of our survey respondents		•	
Ceredigion has some of the best business survival rates across Wales, the workforce has much higher than average skills and qualifications, the economy has grown at a faster rate than the Wales average over the last five years.			
Ceredigion's residents have a strong desire to support local businesses and buy local produce  Renewable energy production is an important part of the green			
economy in Ceredigion			

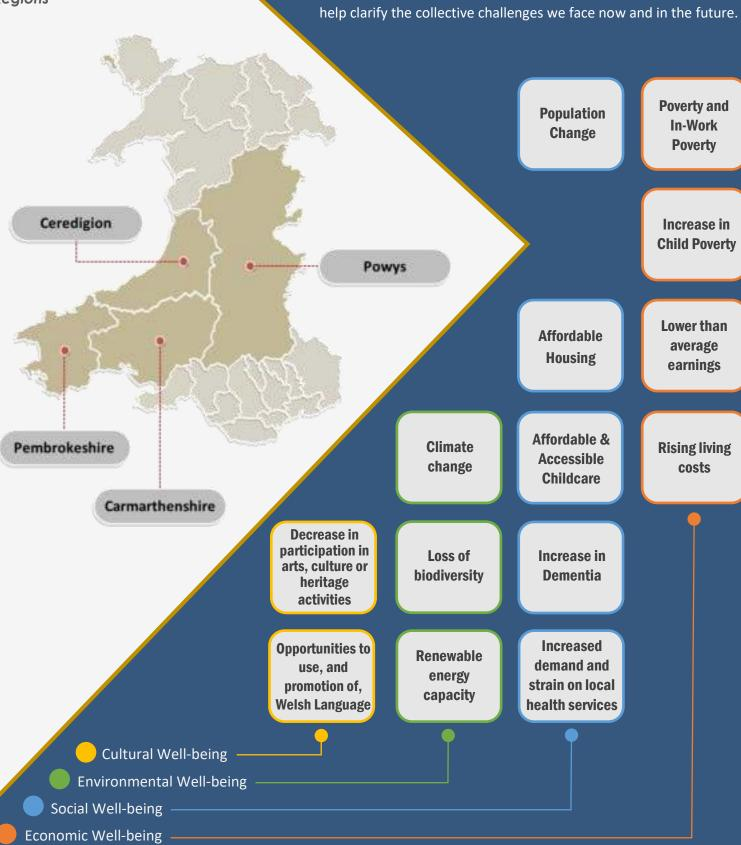
The key challenges facing the local economy to attract <b>new businesses</b> and <b>grow existing businesses</b> , create more and <b>higher paid job opportunities</b> , provide <b>opportunities for younger people to remain in the county</b> , and <b>increase average earnings</b> of the County in comparison to Wales as a whole.	
There is a need to monitor the <b>impacts of the COVID-19</b> on the economy to support the recovery and provide insight into future trends.	
OLDER PEOPLE	
Opportunities for older residents to remain actively engaged in the economy	•
Opportunities to volunteer and be active in the local community	
A higher level of provision will be needed in <b>Housing for Older People</b> , Housing with Care and Nursing Care in the county	
The cost of residential and nursing care is expensive	•
Increase in dementia in Ceredigion	•
Access to healthcare or other support was the single most important thing identified by older people to maintain their physical and mental well-being over the next ten years	•
Buildings without <b>level access</b> and lack of <b>disabled parking</b> were identified as particular barriers to accessing venues and services by Ceredigion's disabled residents.	
The lack of adequate <b>public transport</b> was also high on the list of factors that determines well-being for many disabled people.	
For many, the high costs make it impossible for people to be cared for in a home, without financial support.	•
Ceredigion's <b>ageing population</b> will place a significant strain on our <b>local health service</b> and on our <b>local labour market.</b>	

# Tudalen 133 KEY REGIONAL WELL-BEING THEMES

The collaborative working we have undertaken during the production of this assessment with regional partners has given rise to a number of cross-boundary or regional issues affecting the whole of the West Wales or Mid-Wales Regions. Ceredigion has regional partners in both **West** and **Mid Wales** - Carmarthenshire and Pembrokeshire in the West and Powys in the Mid Wales region.

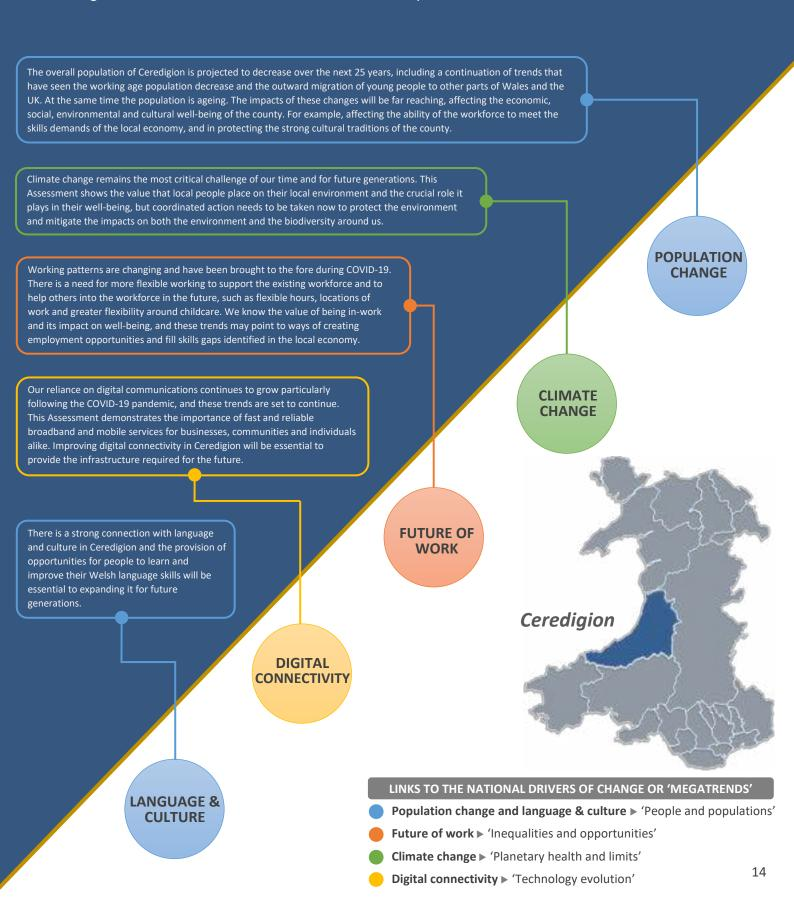
The Regional Data Group, responsible for the analysis and writing of this round of assessments, has identified the following key regional themes based on the data available, the results of the regional well-being survey and the findings of the stakeholder events conducted during the summer of 2021. The aim is to help clarify the collective challenges we face now and in the future

The West Wales and Mid Wales Regions



# **FUTURE TRENDS AFFECTING CEREDIGION**

The Well-being of Future Generations Act (2015) requires us to look at the longer term trends in well-being that will affect future generations in Ceredigion. Throughout this Assessment we have described both the recent trends and suggest how possible future trends may look based on the intelligence available to us currently. The following lists some of the more certain and quantifiable trends particularly relevant to Ceredigion, all of which align with the national drivers of change or 'megatrends' identified in the Future Trends Wales Report 2021.





# Introduction

# 1.1 Introduction: The Well-being of Future Generations (Wales) Act 20215

The Well-being of Future Generations (Wales) Act 2015 requires each Public Services Board (PSB) to prepare and publish an Assessment of the state of economic, social, environmental, and cultural well-being in its area no later than a year before it publishes its Local Well-being Plan. The Act identifies seven well-being goals which provide the vision and ambitions for the Wales We Want for today and in the future and recognises the importance of collaboration between bodies in achieving them (Figure 1.1).

Figure 1.1: The Seven National Well-being Goals



#### A PROSPEROUS WALES

An innovative, productive and low carbon society which recognises the limits of the global environment and therefore uses resources efficiently and proportionately (including acting on climate change); and which develops a skilled and well-educated population in an economy which generates wealth and provides employment opportunities, allowing people to take advantage of the wealth generated through securing decent work.

### A RESILIENT WALES

A nation which maintains and enhances a biodiverse natural environment with healthy functioning ecosystems that support social, economic and ecological resilience and the capacity to adapt to change (for example climate change).

### A HEALTHIER WALES

A society in which people's physical and mental well-being is maximised and in which choices and behaviours that benefit future health are understood.

- A MORE EQUAL WALES
  - A society that enables people to fulfil their potential no matter what their background or circumstances (including their socio economic background and circumstances).
- A WALES OF VIBRANT CULTURE AND THRIVING WELSH LANGUAGE
   A society that promotes and protects culture, heritage and the Welsh language, and which encourages people to participate in the arts, and sports and recreation.
- A GLOBALLY RESPONSIBLE WALES

A nation which, when doing anything to improve the economic, social, environmental and cultural well-being of Wales, takes account of whether doing such a thing may make a positive contribution to global well-being.

#### The Public Services Board

The Act established Public Services Boards (PSBs) in each local authority area. The purpose of the PSB is to 'improve the economic, social, environmental and cultural well-being of the area by contributing to the achievement of the national well-being goals. The Ceredigion PSB is comprised of senior representatives from the following organisations who have worked together to develop this assessment and improve our understanding of our communities:

#### STATUTORY MEMBER ORGANISATIONS

- Ceredigion County Council
- Natural Resources Wales

- Hywel Dda University Health Board
- Mid and West Wales Fire & Rescue Service

### INVITED PARTICIPANT ORGANISATIONS

- Welsh Government
- Dyfed Powys Police & Crime Commissioner
- Dyfed Powys Probation Service
- Public Health Wales
- Aberystwyth University
- Coleg Ceredigion
- One Voice Wales

- Dyfed Powys Police
- Wales Community Rehabilitation Company
- Department for Work and Pensions
- University of Wales Trinity St David
- National Library of Wales
- Ceredigion Association of Voluntary Organisations

# Sustainable development principle

In Wales, sustainable development is the central organising principle that shapes what it does and how it works. The Well-being of Future Generations Act (Wales) 2015 places a duty on the PSB to utilise the sustainable development principle in planning and delivery of the well-being objectives. This means that the body must strive to ensure that the needs of the present are met without compromising the ability of future generations to meet their own needs.


Sustainable development can mean different things to different people. Welsh Government defines sustainable development as:

"The process of improving the economic, social, environmental and cultural well-being of Wales by taking action in accordance with the sustainable development principle, aimed at achieving the well-being goals"

- Well-being of Future Generations Act (Wales) 2015, Section 2

The Well-being of Future Generations (Wales) Act 2015 was published just ahead of the United Nations Sustainable Development Goals (SDGs) which 196 countries are signed up to deliver by 2030. These 17 goals address the global challenges we face, including poverty, inequality, climate change, environmental degradation, peace and justice. The Well-being of Future Generations (Wales) Act 2015 is one of the most comprehensive pieces of legislation promising to deliver the SDGs. It articulates and translates the 17 SDGs into the 7 National Well-being Goals for Wales. Therefore, the statutory role of the PSB's in delivering the Assessments of Local Well-being and Local Well-being Plans in accordance with the sustainable development principle is important on a local, national, and international scale.

Figure 1.2: The relationship between the United Nations Sustainable Development Goals (SDGs) and the Well-being of Future Generations (Wales) Act 2015 National Well-being Goals

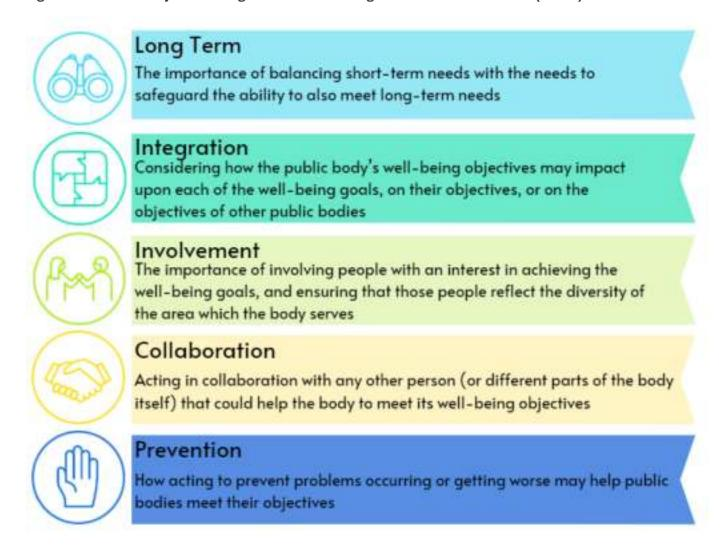


Source: Adapted from Public Health Wales (2019)

## **Five Ways of Working**

To help us to apply the sustainable development principle to our planning and decision-making, the WFG Act requires public bodies to evidence the "Five Ways of Working", displayed in Figure 1.3. These ways of working help us work better together as one public service in order to address the challenges we face as a county, whether it is to reduce poverty, improve inequality, create a low carbon economy or contribute to viable, safe and well-connected communities.

Figure 1.3: The Five Ways of Working under the Well-being of Future Generations Act (Wales) 2015



# 1.2 About the Assessment of Local Well-being

This Assessment of Local Well-being has been produced by Ceredigion Public Services Board. The purpose of the assessment is to gain a comprehensive picture of the state of well-being of Ceredigion's local people and communities, now and for the future. The assessment seeks to capture a broad spectrum of economic, social, environmental and cultural factors that impact on people's daily lives. This includes identifying the strengths, assets, challenges and opportunities that Ceredigion's citizens face.

The purpose of this assessment is to be used as the evidence-base to set the objectives in the Local Wellbeing Plan. The Plan will set out how we will improve the well-being of Ceredigion and its communities against seven national well-being goals over the next 5 years. PSB's are required to set these objectives in a

way that accords with the sustainable development principle. Therefore, producing a robust and accurate assessment of well-being, which places the residents of Ceredigion at the forefront, is critical. Figure 1.4 displays the PSB's planning cycle under the WFG Act (2015).

Figure 1.4: The Well-being of Future Generations (Wales) Act 2015 Planning Cycle





# How did we undertake the Assessment?

## 2.1 A Regional Approach

Partners on the Ceredigion PSB have worked collaboratively at both a local and regional level to produce this assessment. At a regional level, Ceredigion, Carmarthenshire and Pembrokeshire PSB's have worked in partnership to plan and deliver the assessments. This approach was taken in order to share resources, expertise and reduce the duplication of work across the three PSBs.

The existing "Public Services Board/Regional Partnerships Board Network", consisting of representatives from the three PSBs and the RPB, oversaw the delivery of the assessments. Under this network, three regional working groups and a sub-group were set up at different stages of the assessments' delivery to lead on specific elements of work:

- Joint Methodology Sub Group
- Regional Engagement Group & Survey Sub-Group
- Regional Data / Writing Group

Working in this way ensured that the assessments production was collaborative (between public sector partners and the third sector) in terms of data provision, analysis and interpretation.

A **Regional Framework Methodology** was developed, highlighting how we undertook the assessments regionally and the ways in which the well-being themes for each PSB area were identified. Please refer to Appendix 1 for further information.

A **Regional Engagement and Consultation Framework** was produced which outlines how we conducted the engagement and consultation on the assessment at a regional level. Please refer to Appendix 10 for further information.

Ceredigion County Council has led on the production of the Assessment on behalf of the Ceredigion PSB. The role of the Council was to coordinate all steps in the process – the engagement, the situation and response analysis and the writing, and this approach was also adopted regionally in Carmarthenshire and Pembrokeshire.

The following section will briefly explain how our assessment was undertaken and the methods used to gather data and evidence (both qualitative and quantitative). For further information on the research approach, the data collection and data analysis methods used by Ceredigion PSB to conduct this assessment, please refer to the *Joint Regional Methodology* in Appendix 1. The gaps in data and knowledge highlighted during the Assessment are listed in Appendix 4.

#### 2.2 Role of the Third Sector

Our thriving and active third sector is one of Ceredigion's key assets. Ceredigion Association of Voluntary Organisations (CAVO) (who promote and support voluntary community action throughout Ceredigion) have been instrumental in the production of this Assessment. CAVO chair the 'Understanding Our Communities' PSB Sub Group and have provided vital local and community based data which has helped enrich and complement the findings. They have also played an essential role in advertising the engagement campaign through their extensive networks and organising and running the stakeholder events. This has been fundamental to our engagement with the harder-to-reach groups within Ceredigion. Our third sector

will also play an important role in the on-going dialogue with the communities of Ceredigion as we move from Assessment to Local Well-being Plan.

#### 2.3 How is the assessment structured?

We have considered how best to present the data in this well-being assessment in order to ensure that it can be used effectively by the PSB to develop the well-being plan and also to ensure that the document is user friendly and a source of useful information for anyone wanting to know about well-being in Ceredigion.

### i. Life Stages

The three PSB's adopted the 'Life Stages' approach to assess the state of well-being and provide structure to the assessment. This approach provides a unique insight into the differences and similarities in experiences of well-being throughout a person's life. The assessment is structured under these five life stages, namely, New Beginnings, Childhood, Youth, Working Age Adults, Older Adults (see Figure 2.1), and providing consistency with the last round of Assessments published in 2017.

Figure 2.1: The Life Stages Approach adopted by the West Wales Public Services Boards



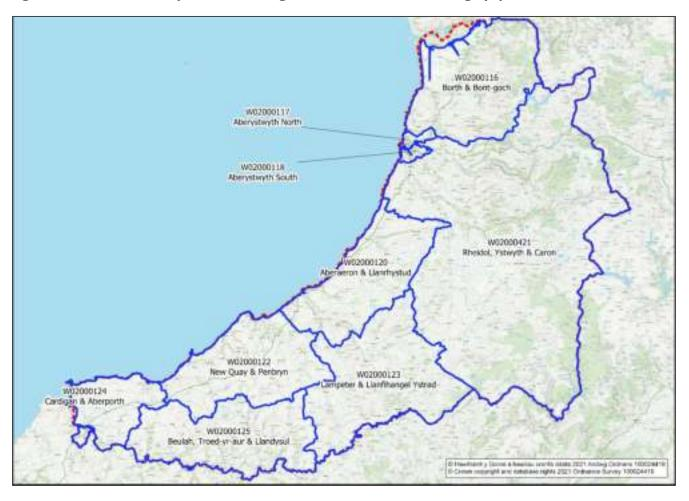
This approach enabled the integration of cross-cutting themes, for example, in considering the relationship between deprivation, housing quality and health. These stages are broad and indicative stages and not everyone's experience will fall neatly into these age groups, but they help us understand the different facets of well-being in Ceredigion.

### ii. The Communities of Ceredigion

Ceredigion's communities and neighbourhoods have been shaped by our unique landscape and rich social history. This assessment is based on the county as a whole, and on nine specific geographical areas within Ceredigion, known as our community areas. The community areas are based on Middle Super Output Areas (MSOAs), and will allow us, where it adds value, to present comparable statistical information to a lower geographical level and reflect the economic, social and cultural differences across the county. Figure 2.2 displays the location and boundaries of the nine community areas of Ceredigion. To support the assessment, a profile of each area has been created and are included at Appendix 8. The community areas

are made up of smaller geographical areas such as Lower Super Output Areas (LSOAs), and where the data is available, the assessment considers these smaller areas as part of its analysis.

Figure 2.2: The 9 Community Areas of Ceredigion based on the 9 MSOA Geography



# 2.4 Gathering data and evidence

Ceredigion, Carmarthenshire and Pembrokeshire's PSBs worked together on a desktop data gathering exercise to understand well-being in the three local areas. A wide range of local, regional and national sources were considered. Ceredigion also held virtual workshops with PSB partners to obtain local level data and insights for the situation and response analysis, to help validate data and themes. This included an Enterprise and Innovation Project Group workshop with representatives from the private sector, to gain their unique views on well-being in the workplace and the local economy. The data review exercise helped to build an understanding of the area's context, challenges and priorities to be considered as part of the situation and response analysis. It also began to highlight the areas needed to prioritise in the assessment and which were included as part of our futures thinking.

By working collaboratively across the West Wales region, we were also able to identify cross-boundary well-being issues across the three PSB areas, such as climate change, child poverty and housing affordability. The identification of these regional issues will support regional well-being planning across West Wales following publication of the assessments in 2022.

It is important to note that survey and consultation 'fatigue' was identified as a concern during this round of assessments, and therefore, we made sure to make use of existing consultations and primary data already collected by some of our partners (see Appendix 4 for the list of data sources used in the Assessment).

#### 2.5 The Impact of COVID-19

The COVID-19 health pandemic has had an impact on the production of the Assessment of Local Wellbeing, and in particular the ability to assess well-being. The pandemic has raised some new issues relating to well-being and brought some existing issues to the fore. For example, the claimant count in Ceredigion increased by 132% between March and April 2020 as a result of the nationwide lockdowns and the closure of whole sectors in the local economy.

In assessing well-being, there is a trade-off between the short-term COVID-19 impact and the longer-term future trends that existed prior the pandemic. To help to counter the skewing of trends towards the immediate COVID-19 response, the assessment draws reference to the specific impacts of the pandemic separately where they are known. At the time of writing we are still learning about the impacts, which presents one of the largest data gaps in the assessment as noted in Appendix 5. In addition, an assessment of the impact and timescales has been provided in the "Indicative Assessment of Main Themes" summary to support the PSB in identifying the opportunities and priorities to improve well-being.

Whilst the impacts of the pandemic are mainly negative, the recovery period from COVID-19 also provides opportunities to build the Ceredigion we want in the future. It could, for example, be the catalyst for a paradigm shift in thinking towards tackling some of the challenges facing future generations, build greater resilience and better support well-being in the future. As noted by the Wales Centre for Public Policy report on COVID-19 and Brexit, "Interventions to support jobs and stimulate growth in local economies could also have wider social, cultural and environmental well-being effects."

## 2.6 Engagement and consultation

The assessment was 'engagement led' to ensure that the views of our citizens were the main drivers for producing the document, placing them at the heart of the next Well-being Plan. In preparing for the engagement, workshops were held with regional PSB partners in May and June to explore their ideas on how to conduct the engagement and the actual content of the regional Well-being Survey and stakeholder events. The engagement activities were developed based on these views, some examples of which were the desire to include more open-ended questions in the Well-being Survey, run the Well-being Survey in September after the summer holidays and conduct a specific schools survey to record responses from younger people.

#### Engagement and consultation will be carried out over two steps:

- 1. Initial engagement this was carried out in order to inform the writing of the first draft of the Assessment of Local Well-being. This stage took place from June October 2021.
- **2. Consultation on the draft assessment** a consultation exercise will take place on the draft assessment during the autumn/winter of 2021/22.



We designed a **Regional Well-being Survey** in collaboration with the three PSB areas through holding a series of several workshops with the Regional Survey Sub-Group. The survey was open to all members of the public for 9 weeks (Aug-Oct 2021). The survey was themed around the seven National Well-being Goals and asked respondents views on their personal well-being and well-being in Ceredigion as a county. The survey collected a mix of qualitative and quantitative data. Over 600 individuals from Ceredigion responded to the well-being survey.

Online submissions were encouraged; however, paper surveys were made available on a request basis. The survey was available in Welsh, English, Polish, Romanian and Arabic. An Easy Read version of the survey was also offered and for those who could not complete a paper or online version, a telephone service was available on request. By providing these formats we ensured that everyone had the opportunity to take part whilst we remained under COVID-19 restrictions.



**Virtual Stakeholder Events** were held to capture views on well-being from individuals, groups and organisations in an open and friendly environment. In particular, the stakeholder events targeted groups of people who were seldom heard, those with protected characteristics and people who may suffer socio-economic disadvantage. 17 Virtual Stakeholder events were held in total. (A full list of the organisations consulted and the stakeholder events conducted is contained in Appendices 2 and 3).

A regional stakeholder toolkit was developed so that PSB partners and third sector organisations could facilitate their own stakeholder events. The toolkit included, ice-breaker examples, online polls, virtual whiteboards and a factsheet (providing headline data on what we know currently about well-being in Ceredigion).



We ran a **Well-being School Survey** to capture the views and voices of Ceredigion's younger population. We engaged with primary and secondary school pupils and asked them key questions on personal well-being, what matters to them and what concerns them about the future. There were 214 responses to the survey.



Ceredigion's citizens were invited to share their views through our Engagement HQ software, a web-based engagement platform called "**Dweud eich Dweud / Have Your Say Ceredigion Ceredigion**", launched in August 2021. This platform provided new and innovative ways for residents to get involved and share their views on well-being. We received a further 34 comments via this method.

### 2.7 How have we have applied the sustainable development principle?

To help us apply the sustainable development principle to our planning and decision-making, we have adhered to the five-ways of working throughout the delivery of this assessment. Figure 2.3 provides examples of how we have worked towards the longer-term, acted to prevent problems occurring or getting worse, considered how the well-being themes identified in the Assessment may impact on the well-being goals, acted in collaboration with partners, and involved people with an interest in achieving the well-being goals. This model will continue to shape the well-being process beyond the production of the assessment.

Figure 2.3: How the Sustainable Development Principle has been applied during the development of the Ceredigion Assessment of Local Well-being

#### Long-term



- Continuation of the PSB/RPB Network and Operational Groups
- **Development of "Have Your Say Ceredigion**" provides the opportunity for future concerns and the longer-term needs of citizens to be raised.
- **Development of "Gorwel"** helps bridge the data gaps over the medium and longer-term. Whilst also enabling the assessment to be updated as new information and statistics is made available.
- Horizon Scanning Training aided a better understanding around the future and explored factors that could give rise to possible future characteristics and events.
- Futures thinking questions included in the survey- based on each of the 7 National Well-being Goals.

#### **Prevention**



- Assessment highlights areas where preventative work can be undertaken –
  demographic change, child poverty, housing affordability and responding to
  climate change for example, these will be investigated further in the development
  of the Well-being Plan.
- Partnership working between the three PSBs sharing resources and expertise to
  avoid duplication and regional issues. Regional data gathering exercise to minimise
  data gaps.

#### Integration



- Ceredigion PSB Project Groups structured around the 6 Ceredigion well-being objectives in its Well-being Plan. Each of the objectives support the delivery of the 7 National Well-being Goals.
- Life Stages Model utilised in the Assessment this approach recognises the interrelationships between the well-being goals and themes, for example, in considering the relationship between deprivation, housing quality and health.

#### Collaboration



- Assessment undertaken in collaboration with a wide range of PSB partners (local and regional), third sector organisations and private sector organizations. For example:
- Conducted workshops with regional PSB partners to determine how to undertake the engagement for the assessment along with the content of the regional Wellbeing Survey and stakeholder events.
- Worked as a West Wales Cluster to deliver the Assessment under the PSB/RPB Network.
- Developed regional Well-being Survey and Regional Stakeholder toolkit.
- Close collaboration with Hywel Dda University Health Board and West Wales Care Partnership, particularly during engagement campaign to ensure the Assessment aligned with the Population Needs Assessment.
- Regional Well-being Co-ordinator Officer employed to oversee the delivery of the assessments and ensure consistency in our approach.

#### **Involvement**



- Involving citizens, businesses and stakeholders through our engagement exercises has been extensive and represents the beginning of an ongoing conversation about well-being in Ceredigion:
- Several opportunities for the general public to express their views and attitudes on well-being in Ceredigion. More than 600 residents and stakeholders have been involved in the process.
- Involving and engaging with hard-to-reach groups and those with protected characteristics through mapping exercise and virtual stakeholder events.

## 2.8 The Assessment and the Seven National Well-being Goals

Throughout the Assessment, references are made to how the assets and challenges identified impact on the delivery of the seven National Well-being Goals. The following table indicates which of the seven well-being goals each theme covered in this Assessment supports.

New B	Beginnings	ie				sperous Resilient Healthier More Equal Cohesive Culture Global				
1 P			hapter / Theme Well-being Goal							
		S								
2 P	Parental H	ealth								
	Parental Pr	reparedness								
3 R	Relationsh	ips								
4 F	inancial C	onsiderations								
5 V	Welsh Lang	guage and Cul	ture							
Childh	nood									
6 C	Children's	Physical Healt	h							
7 C	Children's	Mental Health	1							
8 C	Child Poverty									
9 T	ime On-li	ne and Well-b	eing Outcomes							
10 A	A Rich and Rounded Education									
11 C	Childcare Sufficiency									
12 A	Adverse Childhood Experiences									
13 P	Play and Well-being Outcomes									
14 S	Social Isolation									
Youth										
15 D	Demograp	hic Trends								
16 S	Students									
17 F	First Independence									
18 Y	Youth Mental Health									
19 S	Staying Connected • • • • • •									
20 E	Environmental Awareness									
21 F	Feeling Safe									
22 V	Welsh Language and Culture									
23 F	First Independence									

24	Employment, Access to Services and Affordable Housing							
25	Starting Work							
Adu	lthood	thood						
26	Nurturing Creativity							
27	Community Cohesion							
28	Well-Connected Comm	unities						
29	Thriving Welsh Linguist	ic community						
30	Natural Environment							
31	Environmental Issues							
31	Starting a Family							
32	Violence Against Women and Domestic Abuse							
33	Caring and Responsibilities							
34	Healthy Behaviours and Adult Health							
35	Job, Career and the Economy							
36	In-Work Poverty							
37	Workplace Well-being							
Olde	lder People							
38	Continuing to Work							
39	A Suitable Home							
40	Maintaining Independence							
41	Dementia and Age-related Conditions							
42	Staying Connected • • • • •							
43	At the End							
Pro	osperous Resilient Healthier More Equal Cohesive			Cohesive	Culture		Global	



# **Ceredigion Context**



*In this chapter:* Population, Geography, Natural Environment, Economy, Rurality, Well-being and Deprivation, Connectivity, COVID-19

### 3.1 Ceredigion Geography

Ceredigion covers an area of 1,900km<sup>2</sup> and is mostly made-up of agricultural land, moorland and forestry, with the upland areas to the east forming a significant portion of the Cambrian Mountains.

There are six main towns in Ceredigion that are located on the coast or in river valley locations. The towns are Aberystwyth, Cardigan, Lampeter, Aberaeron, Llandysul and Tregaron. The table below shows each town's population, according to the 2011 Census, the Census data is the latest official figures.

Town	Census 2011 Population	2019 Population Estimate (using LSOA boundaries)
Aberystwyth	18,749	10,756
Cardigan	5,301	4,217
Lampeter	2,970	2,926
Aberaeron	1,422	1,331
Llandysul	1,484	1,384
Tregaron	1,213	1,228

Ceredigion has one of the largest accumulative road lengths in Wales at 2,265km in total. Around 51.5% of roads in Ceredigion are B and C roads (1,167km), which are classed as minor roads. There are two primary roads within the county: the A487 that runs from Machynlleth through Aberystwyth to Cardigan and on to Fishguard; and the A44 that runs east from Aberystwyth to the English Midlands, meeting the A470 north-south Wales route at Llangurig and from there the Severn valley at Caersws. The A486/A484 route from Synod Inn through Llandysul to Carmarthen is also considered to be a strategic route linking south Ceredigion with South West Wales and the A40/M4 route. In addition, there is a network of A class roads connecting the coastal towns and routes with inland settlements in the Teifi valley. An extensive network of minor roads connects the smaller settlements and is especially extensive in areas of scattered hamlets and villages in southern Ceredigion.

The southern county border is largely formed by the Teifi River and there is easy communication across the boundary with Carmarthenshire and Pembrokeshire especially at the river crossing towns of Lampeter, Llandysul, Newcastle Emlyn and Cardigan. There are stronger commuter flows across these borders than there are between Ceredigion and Powys. Residents in the Teifi valley and north Pembrokeshire tend to use these valley towns as their main service centres regardless of the administrative area boundary. Furthermore, much of southern Ceredigion looks towards Carmarthenshire rather than Aberystwyth as the main regional retail and service centre.

Public transport, namely bus services are very limited across the county especially for the more rural areas. The main towns are serviced by buses that run throughout the day but these services travel mostly to and from the more urban areas of the county. Access to a car is therefore a necessity for rural residents, which accounts for a high level of car ownership (89% of rural households), even though this is a significant additional household expense.

There is only one rail line in Ceredigion, which links Aberystwyth directly to Birmingham via Shrewsbury and to the Cambrian Coastline north from Machynlleth. According to the Office of Road and Rail, Aberystwyth Train Station received just over 309,000 entries and exits in the year 2018/19 and Borth Train Station received just over 61,000 entries and exits. The beginning of 2021 saw the third train station being opened in Bow Street, to the north of

Aberystwyth. The Bow Street station aims to make it easier for residents to access employment, education, training, health and other services, by connecting Bow Street with the rest of the County.

However, the rail line in Ceredigion does not run to the south; for example, taking a train from Aberystwyth to Carmarthen would take over 6 hours and would mean firstly travelling North to Shrewsbury and then Southeast Wales, eventually linking up with the Carmarthen line. By car this journey would take just under 1 hour 30 minutes.

#### **Population**

The latest Welsh Government figures estimates Ceredigion's population to be 72,895 (2021), which is the fourth lowest in Wales. Ceredigion has experienced a fluctuating population since 2001 and it is estimated to have reduced in each year since its population peaked at 75,900 in mid-2012. The number of deaths has consistently exceeded the number of births each year, although there have been some years of population growth as a consequence of net inward migration (for example, during 2009-2012). Since 2013, there has been a net outward migration, which has resulted in population decline.

The latest Welsh Government projections displayed in Figure 1.1 suggests that the population of Ceredigion will continue to decline over the next 25 years, from 72,895 in 2021 to 68,745 in 2043, a 6% decrease and an estimated reduction of approximately 4,150 people. Out of the twenty two local authorities in Wales, Ceredigion is predicted to have the greatest percentage decrease in population during 2018-2043.

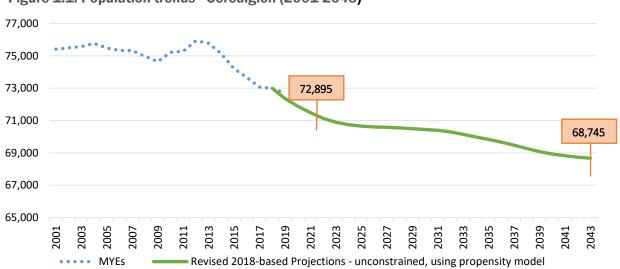


Figure 1.1: Population trends - Ceredigion (2001-2043)

 $Source: Welsh\ Government,\ Local\ Authority\ Mid-Year\ Population\ Estimates\ and\ 2018-based\ Local\ Authority\ Population\ Projections.$ 

Although the population is set to decline, Ceredigion's older population (65+) is expected to grow significantly over the next 20 years (by 23.7% or +4,305 people), whilst the working age population (16-64) and children (0-15) are expected to decrease. The largest projected increase within the 65+ age group will be those aged 75-84. These demographic changes are being driven by an increase in life expectancy, a stalling of fertility rates and the ageing of the 1960's baby boomers. The changes in the population structure are highlighted in Figure 1.2 and Figure 1.3.

Figure 1.2 : Ceredigion population pyramid - 2018 estimate

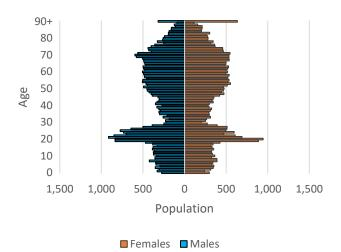
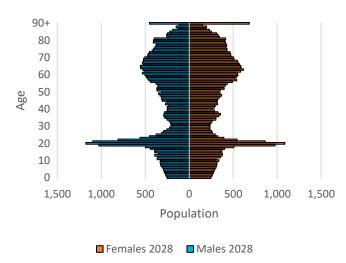


Figure 1.3: Ceredigion population pyramid - 2028 projection



The population pyramids highlight that by 2028 the largest projected decreases in the working age group are those aged 22-28 and 45-54. This reduction is largely attributable to the internal (UK) out migration of these groups to different parts of the UK, which includes a large proportion of students in Ceredigion, who tend to leave the area after graduation to pursue employment and education opportunities outside of the County. These demographic changes have important consequences for the working age population, the resulting impact on the economy and specifically the funding for local public services. Furthermore, it is expected that the ageing population will place further strain on our local health services.

#### **Natural Environment**

Ceredigion has a variety of natural landscapes and habitats: coastal cliffs and beaches and marshlands and open upland. The county's landscapes and natural environment are highly valued by local people with 68% stating that 'nature and green spaces' was what they value the most in their local environment."

Ceredigion has a high proportion of land recognised for its high environmental value through official designations, including two internationally important wetland areas (the Dyfi estuary and Cors Caron); 13 Special Areas of Conservation (SAC); around 100 Sites of Special Scientific Interest (SSSI's) seven National Nature Reserves and three local Nature Reserves. The Cambrian Mountains uplands are important for wildlife as are the wet 'rhos pastures'.

The three local nature reserves in Ceredigion are located near Aberystwyth, which is considered to be the main town of the county. Coed y Cwm, Pen Dinas & Tanybwlch and Parc Natur Penglais have all been designated as nature reserves because of their importance for wildlife value. In addition, these sites are valued because of their value to community and educational enjoyment.

Ceredigion is boarded by over 90km of coastline. Four sections of Ceredigion's coastline (around 35km) are designated as Heritage Coast. Our coasts and seas help to regulate water and air quality by trapping and degrading pollutants. The coastal waters support a rich fish and shellfish resource, attracting harbour porpoise and bottlenose dolphin. Cardigan Bay is also of international importance for its seal populations, reefs, offshore sandbanks and sea caves. Covering much of the marine area, the Cardigan Bay SAC is of primary importance for its resident population of bottlenose dolphins.

The rivers included in the Ceredigion catchment are the Rheidol, Ystwyth, Clarach, Aeron and Teifi rivers. Ceredigion's river catchment is varied and distinctive, with each river flowing through a variety of landscapes, before reaching the sea. The Teifi River is one of the longest rivers in Southwest Wales, at 122km long.

Ceredigion is covered by 173,689,773 square meters of woodland, this is around 15.3% of the County. Woodlands enable people to connect to the environment and experience wildlife.

Ceredigion also supports large areas of lowland and upland peatland, particularly Cors Caron and Cors Fochno SACs, the wider Dyfi Valley floodplain, Cambrian Mountains and Mynydd Bach. Deep peat soils are important in helping prevent climate change as they take up and store atmospheric carbon and can also play an important role in water management, slowing down flood waters and naturally reducing flood-risk. By slowly releasing water during dry periods, peatland helps to reduce the impact of droughts on water supplies and on river and stream flows.

However, evidence shows that our natural environment continues to be put under pressure from a range of factors including climate change, new pests and diseases, pollution, overuse and development pressure: some of our best sites for wildlife are in poor condition; some of our rivers are not meeting European standards for water quality. In the lowlands, changes to agricultural and forestry practices have led to a decline in traditionally grazed semi-natural grassland, increased wetland drainage, overgrazing, and conifer planting on peatlands.

## **People and the Environment**

Ceredigion provides many opportunities for its people to be close to the natural environment. Many people responding to The Well-being Survey identified 'wildlife' (46%), 'clean air' (42%) and 'landscape and views' (38%) as what they valued the most in the Ceredigion environment. III

The attractive landscapes and remote locations in Ceredigion form the basis of 'rural well-being' tourism, which draws in tourists to the area. As well as improving social interaction and cohesion, being close to the natural environment brings health and well-being benefits:

- Individual feelings of well-being from a connection to nature, a subjective response to being close to nature
- Health benefits from opportunities for physical recreation and exercise in nature
- Health benefits from a healthy environment, for example with good air and water quality, or the beneficial effects of exposure to nature
- Mental health benefits from exposure to natural environments such as the restorative effects of walking in the natural environment or observing wildlife

Although the environment has always been a valued feature of well-being, over the past few years protecting the environment has become much more important to people. The adverse effects of climate change on the environment are far more recognised and people seem to want to do more to protect our environment. In 2020 Ceredigion County Council declared a global climate emergency, prior to this the Council had also committed to being a net zero carbon council by 2030.

The desire to protect our environment is evident by looking at Ceredigion's annual reuse, recycle and composting rates. Ceredigion has the second highest annual reuse/recycling/composting rates at 71.6% in 2019-20, just 0.1% behind Pembrokeshire, which had the highest rate in Wales. Additionally, according to a study by the World Wildlife Fund for Nature and the University of York, Ceredigion has the lowest carbon footprint in the UK at just 10.8 carbon dioxide equivalent, and almost 10% of residents have solar panels installed on their homes.

Climate change increases the risk of flooding in Ceredigion. The consequences of flooding are not just financial - even modest flooding events can significantly damage the physical and mental well-being of the individuals for many years after the actual event. In 2019, around 1,741 properties were at risk of River flooding, 2,108 properties at risk of surface flooding and 838 properties were at risk of Tidal flooding in Ceredigion. This amounting to 4,697 properties being at risk of some sort of flooding, equating to around 15% of properties in Ceredigion. Recent years have shown the effects of adverse weather, such as storm Dennis in early 2020 which caused flooding, landslides and disturbances due to high winds and heavy rainfall across the county and the nation.

Rurality is an important factor of life in Ceredigion - 59% (44,761) of the population live outside the main towns, either in the smaller towns or villages or in the open countryside. With rurality comes the benefits of access to, and enjoyment from, the natural environment, a theme that emerged consistently throughout our engagement. But with rurality also comes the challenges of providing and accessing services, longer travelling distances and

#### **Economy**

The economy of Ceredigion is fairly typical of that of many rural and coastal areas. A high proportion of jobs are in the tourism industry (12.9%), wholesale and retail (12.9%) and human health and social work activities (12.3%). Education is the largest sector in the county, employing around 4,300 people and accounting for around 13.9% of jobs in the county.

Unlike many rural areas, the county has two universities at Aberystwyth and the University of Wales Trinity St. David's Campus at Lampeter, and national institutions such as the National Library of Wales. The knowledge economy is strong in Ceredigion and it has a growing 'green economy' focusing on low carbon emissions, efficient use of resources and being socially inclusive.

Self-employment is an important element in the local economy, and Ceredigion often has the highest proportion of self-employed people nationally. Many are farmers with others working in a range of established small-scale enterprises such as building repair and maintenance. Around 14.9% of residents aged 16-64 are self-employed in Ceredigion which is higher than Wales' average of 8.9%, although this has been decreasing during 2021, possibly as a result of the COVID-19 pandemic.

The vast majority (99%) of enterprises in Ceredigion are 'micro' sized, i.e. up to 9 employees or 'small' (10 to 49 employees). Only 1% of enterprises in Ceredigion have fifty or more employees. Whilst this could suggest some enterprises are more risk averse than other areas, it could equally provide a reflection of the level of support and stability for new businesses in the County. The survival rates of businesses in Ceredigion, for example, are consistently above the national average and some of the highest amongst all areas in Wales. This is one of the County's strengths and unique selling points along with a strong knowledge sector, higher than average economic growth in recent years and higher than average skills and qualifications levels.

The latest Annual Survey of Hours and Earnings 2020 that average (median) annual earnings are over £1,637 lower in Ceredigion (£22,028) than the national average (£23,665), and with the exception of Powys, are also lower than the rest of mid and South West Wales.

Along with lower than average earnings, Ceredigion residents are also faced with higher than average house prices and rents. In April 2021 the average property price was £237,450 in Ceredigion which is far higher than the national average of £185,041. The COVID-19 pandemic has had a major impact on the housing market and housing affordability locally. The increase in demand combined with the limited stock has caused a mini housing 'boom' in the County which has subsequently been felt across most of Wales. The increased opportunities for homeworking is one of the drivers behind the increase in demand, along with the pull of Ceredigion's unique natural environment.

However, the economy has several unique selling points that provide the platform to drive economic growth in the future. The survival rates of businesses in Ceredigion are consistently higher than average and some of the best in Wales, the level of skills and qualifications are much higher than average, and the economy has grown at a faster rate than across Wales over the last five years.

#### **Brexit**

In 2016 the UK voted to leave the European Union (EU). However, Ceredigion was one of the few counties in Wales that voted to remain in the EU, by a majority of 54.6%. Since the last Assessment of Local Well-being in 2017, the situation regarding Brexit has become clearer, as at January 2020, the UK legally left the EU with a withdrawal agreement in place.

The EU Settlement Scheme (EUSS) was introduced in 2019 by the Home Office to process the registration of EU citizens resident in the UK. The Scheme enabled EU citizens residing in the UK to continue living, working and studying in the UK. Applying for this scheme is vital for individuals and families, so that they can continue to access employment and services such as, healthcare and schools in the UK.

The delivery of the EUSS was facilitated online, it was anticipated that this would make it difficult for some residents to apply, particularly as the County has an ageing demographic (individuals within the older groups may lack digital

skills), and certain areas have difficulty in accessing the internet. In August 2019, just 300 people in Ceredigion had successfully applied for settled status and it was established that further support was required locally. These measures were successful in enabling residents to apply as by March 2021, 2,380 people in Ceredigion had applied for the EUSS. It is estimated that this accounts for the majority of EU citizens in Ceredigion.

It is unclear what the implications of Brexit will be on Ceredigion's future. The vote to leave the EU provides the most immediate challenge for the local economy. It is expected that certain sectors from Ceredigion's economy will be particularly affected by decisions made in the next few years: agriculture, Higher Education (Aberystwyth and Lampeter Universities) and tourism.

### **Connectivity**

Access to good quality broadband and mobile phone service is essential to 21<sup>st</sup> century living. From keeping in touch with family and friends, to accessing critical services such as online shopping and online medical consultations; broadband and mobile phone service can be an important determinant of well-being. In our Well-being Survey, 33% valued digital connectivity as one of the most important things for a prosperous community, which was the fourth most common response (refer to 4.2 Well Connected Communities for further information).

Ceredigion is preconceived as having poor broadband and mobile phone coverage, partly due to its hilly topography which can affect the standard of services available. According to the National Survey for Wales, it was reported that 12% of households in Ceredigion do not have access to the internet.

The latest data from Ofcom challenges some of the preconceptions about digital connectivity in Ceredigion. Perhaps surprisingly, 20% of premises in Ceredigion receive Full Fibre Broadband (the fastest and most reliable broadband technology), which is higher than the Mid/South West Wales region (8.8%), the Wales average (7.5%) and the average for the UK as a whole (7.1%). Despite this, the overall proportion of premises in Ceredigion unable to receive 2, 5, 10 and 30Mbit/s broadband speeds remains higher than the rest of Mid and South West Wales, with the exception of neighbouring Powys. The evidence available from Ofcom suggests that the real challenge for Ceredigion lies not in connecting Ceredigion, but in increasing existing connectivity through greater access to the faster broadband services.

A similar trend can be seen in mobile coverage. Data from Ofcom again shows a more positive picture of coverage in the county than initially expected. The main mobile phone service provider in Ceredigion, EE, shows that the majority of the county is "likely to have good coverage" of 4G. There are some pockets to the north and on the eastern border where usage "may experience some problems". Similar to broadband technology, investment in mobile communications has also been developing in the county - new Base Transceiver Stations were installed by EE in 2018 to improve coverage in some in the known "not spot" areas, including Capel Dewi in the north and Pontsian in the south.

However, in comparison to other counties in the Mid and West Wales region, the availability of 3G and 4G services in Ceredigion remains low. 3G coverage of all operators reaches 80.2% of premises in Ceredigion, the lowest in the region, whilst the same is true of 4G coverage where 81.5% are covered. Across Wales as a whole, 94% of premises are covered by 3G services and 92% are covered by 4G.

Similar to broadband, the evidence provided by Ofcom suggests that the challenge in Ceredigion is continuing to extend coverage of the latest mobile technology. We know that building the physical infrastructure requires significant upfront and ongoing investment to maintain and upgrade. This is seen with power and road networks and the same is true for communications, satellite and high-power computing infrastructure. It is also crucial that regulatory drivers incentivise well-targeted investment.

#### Welsh Language and Culture

The Well-being Survey indicated that Welsh speaking is highly important for a sense of inclusion and identity, which can have positive well-being outcomes. Ceredigion is considered as being one of the heartlands of the Welsh language, despite a substantial student population.

Results from the 2011 Census showed that 47.3% of Ceredigion residents could speak the Welsh language. Ceredigion had the third highest percentage of Welsh speakers out of all other Welsh local authorities, with Gwynedd (64.3%) and Anglesey (56.1%) being in first and second place.

Further intelligence and studies around the Welsh language indicate that the percentage of Welsh language speakers in Ceredigion has been increasing. For example, the Annual Population Survey revealed that in 2014, 52.7% of Ceredigion's population spoke Welsh, this increased to 59.2% in 2019 and has increase even further to 60.9% in the year ending September 2020. However, these figures should be treated with caution as the Annual Population Survey is a self-assessed survey.

Since the last Census in 2011, it is believed that attitudes towards the Welsh language have changed. More and more people are wanting to learn and speak the language across Wales. The Welsh Government have also introduced a strategy (Cymraeg 2050), which aims for Wales to have 1 million Welsh language speakers by the year 2050.

There are 43 schools in Ceredigion, a mixture of primary, secondary and through age schools. 37 of Ceredigion schools are Welsh medium schools, meaning that a majority of our younger population are learning the Welsh language from a young age.

Ceredigion is a county well known for its cultural and heritage sites. There are castles situated across the county, museums, and Aberystwyth is home to the National Library of Wales. These attractions draw many tourists to the area throughout the year, not only is this economically beneficial for Ceredigion, it is extremely important that people are educated on the history and culture of Wales. In our Well-being Survey, 40% of respondents valued Ceredigion's heritage and history the most hen considering their community's vibrancy and thriving Welsh language, which was ranked third overall (after locally produced food and being able to speak the Welsh language).

The ancient Celtic heritage of Ceredigion and its landscape is explained in a variety of legends and folktales. The history of Wales can be visualised in Ceredigion by visiting hillforts and harbours, mines and mills, churches and chapels and towns and villages. Ceredigion has been put on the map by literature, TV and film across the years, for example the TV programme Hinterland / Y Gwyll was filmed in Aberystwyth and north Ceredigion. Arts, music and performance have all been inspired by the character, landscapes, seascapes and wildlife of Ceredigion. Food culture is strong in Ceredigion, seafood from the Teifi Rivers and lamb from the Cambrian Mountains are just a few well-known local produce.

Results from the National Survey for Wales shows that in during 2019/20, 66% participated or attended in arts, culture or heritage activities at least 3 times a year in Ceredigion. This is considerably lower than the national average of 70% attending arts, culture or heritage activities at least three times a year (see 4.1 Nurturing Creativity for further information).



# **New Beginnings**

In this chapter: Welcome to the World and First Years

The Well-being of Future Generations Act (Wales) 2015, states that every child in Wales should have the best start in life. Families and parents strive to achieve this and we as a Public Services Board have a duty to provide support, information and the skills to enable this to be achieved. A good start in life, our family circumstances, the place where we were born and first days, weeks or months can all affect our well-being now and in the future. During 2019 there were 521 births in Ceredigion.

#### 4.1 Welcome to the World

#### **Parental Health**

In 2019 the fertility rate in Ceredigion was 1.49, this being lower than the national average of 1.54. Low fertility rates is one of the determining factors in Ceredigion's projected decrease in population over the next twenty-five years.

The number of annual births have been decreasing in Ceredigion and estimations show that the population will continue to decrease due to lower levels of birth and other socio-economic factors, such as adults concentrating more on their careers, or adults having fewer children later in life.

Additionally, the cost of living is increasing. Reports by the Child Poverty Action group suggests that the cost of raising a child across 18 years could be over £150,000 for a couple, and even more for a lone parent. This will also be a determining factor in how many children parents choose to have. Improvement and better access to contraception is also having effects on fertility rates and unplanned pregnancies.

Before babies are born, factors can affect their life expectancy. Mother's that are obese, smoke, take drugs or drink alcohol throughout pregnancy are increasing the risk of their child developing serious chronic conditions, affecting their quality of life and life expectancy. All this can affect our well-being as a baby, but can also lead to well-being issues as we grow up.

It is very natural to experience a range of emotions during and after pregnancy. Sometimes these emotional feelings can be very difficult to cope with and can even begin to affect day-to-day lives. Studies suggest that between 10% and 20% of women develop a mental illness during pregnancy or within the first year of childbirth. Some examples of these include antenatal and postnatal depression, obsessive compulsive disorder, posttraumatic stress disorder and postpartum psychosis. When the mental health of a parent is affected, it can lead to significant impacts on infant development.

Research indicates that women and their families feel they lack knowledge around perinatal mental health conditions, and therefore often do not recognise symptoms, which can then lead to them worsening. Additionally, there is a stigma around perinatal mental health problems, which can put women off seeking help. It is essential that mothers are able to access the correct support that they need for their health and mental well-being.

There is also a strong link between poverty and longer-term health - a baby born into poverty is more likely to grow up with poorer health and well-being, and this is shown in the disparity between the healthy life expectancy in the most deprived areas of Ceredigion compared to the least deprived. For example, the gap in *healthy life expectancy* between the most and least deprived is higher for males (9.3 years) than females (6.7 years), see Figure 4.1. Although these are both lower than the national average (18.7 years for males and 18.2 years for females), the gap between most and least deprived remains in Ceredigion.

Figure 4.1: Average healthy life expectancy in Ceredigion

The average healthy life expectancy				
	Male	Female	1	
	<b>67.9</b> years	<b>69.7</b> years	l'	
The gap between the most and least deprived areas				
9.3 years 6.7 years				

The percentage of low birth weight babies is one of the Welsh Governments National Indicators. Low birth weights can affect a baby's health. The chances of developing serious health problems is increased if a baby is born at a low weight, for example very small babies can have trouble eating, gaining weight and fighting off infections. Encouragingly, Ceredigion performs well in this indicator, with low birth weights in Ceredigion remaining lower than the national average. In 2019 just 3.8% of live births were recorded as low birth weights, compared to 5.9% across Wales. Nationally, low birth weights are a concern as highlighted in the Well-being of Wales Report 2021, which shows that 2020 had not only seen an increase in the proportion of low birth weights, but was also the highest on record. Vii

Figure 4.2 demonstrates the percentage of low birth weights by community area. Aberystwyth South is the only area in Ceredigion with a higher percentage of low birth weight than the national average, while the Borth & Bont-goch area has the lowest percentage. Research shows that deprivation levels could be driving the disparity in low birth weights between community areas , which impacts our progress towards achieving **An Equal Wales.** 

Figure 4.2: Low birth weight by Community Area in Ceredigion

Community Area	Low birth weight (live single births less than 2.5kg)
Borth & Bont-goch	3.1%
New Quay & Penbryn	3.5%
Aberaeron & Llanrhystud	4.3%
Rheidol, Ystwyth & Caron	4.7%
Lampeter & Llanfihangel Ystrad	5.2%
Beulah, Troed-yr-aur & Llandysul	5.2%
Cardigan & Aberporth	5.3%
Aberystwyth North	5.5%
Wales	5.5%
Aberystwyth South	5.9%

#### **Parental Preparedness**

As well as being healthy, parents also need to be prepared for parenthood. Studies highlight that **antenatal education** improves well-being outcomes and parent experiences of birth and parenthood<sup>x</sup>. Many different professionals and practitioners in Hywel Dda University Health Board (HDdUHB), Ceredigion County Council, and the third sector lead and provide preparation for parenthood programmes and activities for upcoming parents.

Currently in Ceredigion, community midwives provide antenatal sessions to prospective parents. During the peak of the COVID-19 pandemic in 2020, some face-to-face antenatal appointments continued, however, partners were not allowed to attend certain appointments nor were they allowed to be present during labour and birth. A recent UK-wide study highlighted that the lack of access to antenatal care and reduced perceived social support during the pandemic, potentially intensified pregnancy specific stress<sup>xi</sup>. The impact this short-term change has had on parents' well-being and mental health in Ceredigion is unknown, however, it may have caused some level of distress and anxiety. Further research is required to understand whether there is a potential need for provision of additional

supportive care, both formally and informally in Ceredigion, particularly with prospective parents who may be more vulnerable during a pandemic.

**Flying Start** provides childcare support, early year's health service and early speech and language support to families with children under the age of 4, who live in the most deprived areas of Ceredigion. This initiative has proved to be highly effective for families in our most deprived areas. During 2018-19, the uptake in Flying Start parenting courses was 93%, the highest uptake out of the 22 local authorities and significantly above the national average of 70%<sup>XII</sup>. Furthermore, Flying Start has shown to combat certain inequalities between the less and more deprived areas in Ceredigion. For example, there were no differences between the percentage of children living in Flying Start and non-Flying Start areas who were fully immunised by their 4<sup>th</sup> birthday (89% in 2019-20).

Parents in Ceredigion are more likely to **immunise their children** compared to the national average (91% of children aged 4 were up to date, compared to 88%). Immunisations not only protect children against dangerous diseases, but protects the health and well-being of future generations from *preventable* diseases. Welsh Government have set a target of 95% uptake for childhood vaccinations as this is the level known to be necessary to prevent disease circulating within the community. Uptake rates in Ceredigion are higher than its neighbouring areas in Mid and West Wales, see Figure 4.3. Ceredigion residents frequently travel outside of the county for work, education and leisure purposes, therefore, achieving stable and high immunisation rates at both a local and a regional level is of vital importance.

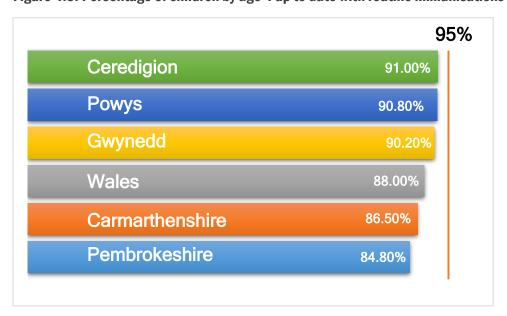


Figure 4.3: Percentage of children by age 4 up to date with routine immunisations 2019-20

Source: Public Health Wales, COVER Report 2019-20

Long-term trends in childhood immunisation uptake in Ceredigion are improving and remain positive, increasing by 5.8 percentage points since 2012-13. However, it is too early to assess the impact of the COVID-19 pandemic on the uptake of childhood vaccinations over the short-term. General Practices (GPs) across Wales anticipated that a disruption to health services and the potential reluctance or inability of people to attend non-urgent health appointments could reduce uptake. Early indicators from the Vaccine Preventable Disease Programme suggests that uptakes have remained high across Wales<sup>3</sup>. In order to progress towards the **Healthier Wales** and **More Equal Wales** National Well-being Goals and to achieve the 95% recommendation, improvements in uptake are required at a local and regional level.

Mothers in Ceredigion are significantly more likely to **breastfeed** their babies at 10 days following birth, than the Welsh average (50.2% compared to 35.2%). Research by Public Health Wales, UNICEF, NHS and others found that breastfeeding is important for the health and development of babies and their mothers, and is linked to the prevention of major health inequalities. The World Health Organisation (WHO) recommends exclusive breastfeeding for the first 6 months of life, followed by continued breastfeeding with complementary feeding up to two-years. It is

acknowledged that breastfeeding may not be every mother's first choice, nonetheless, parents must have access to support and information on how to optimise the health of their new born baby.

The Breastfeeding Network (a national network) has support groups across Ceredigion in Lampeter, Aberystwyth and Newcastle Emlyn. This network holds weekly groups for breastfeeding support and information which can make a big difference to the well-being of new mothers. There are also five Family Centres in Ceredigion situated in the main settlements, with many mother and baby groups located in the rural areas. Flying Start also offers support to families in the most deprived areas of Ceredigion on weaning, nutrition and infant feeding. This support is shown to be highly effective as the percentage of mothers living in Flying Start areas in Ceredigion breastfeeding at 10 days was the highest in Wales during 2019-20 (59%).xiii

Nationally, breastfeeding rates in Ceredigion fare very well, however, the UK has one of the lowest breastfeeding rates globally<sup>xiv</sup>. Surveys show us that most mothers want to breastfeed, but often don't get the support they need. Recent trends highlight that breastfeeding rates in Ceredigion are slowly declining, down 3% from 2016-2018, however, it is too early to say whether this trend will continue longer-term.

Ensuring that parents have adequate paid leave for the birth of a child is important for the well-being of both the infant and the parents. Studies show that adequate **maternal and paternal leave** can lead to lower infant mortality rates, health benefits for infants and parents, increased breastfeeding rates, increased childhood bonding and may also reduce gender inequality.\*\*

In 2015, new rights to allow parents to share leave following the birth or adoption of their child came into effect in the UK. Evidence from HMRC highlights that as little as 2% of fathers or partners in the UK were in receipt of Shared Parental Leave (SPL) in 2020<sup>xvi</sup>. This exceptionally low figure could be due to the fact that the primary earner's income could fall significantly, with some estimates being as little as £600 a month<sup>xvii</sup>, and for many couples, this would make it impossible to support a family.

Data is lacking on the uptake rate of this scheme at a national and local level, however, it is believed to be low. In achieving a more equal and fairer Wales parents regardless of gender will require the same opportunities to access suitable and adequate paid leave. Other opportunities exist in supporting parents during pregnancy and early years through the Welsh Governments commitment for 30% of the workforce to work at or near their home on a regular basis.

#### Relationships

A stable family is considered key to providing a supportive, nurturing and simulating environment for babies. Past research has identified that stable families have the greatest influence on child outcomes and general well-being. xviii

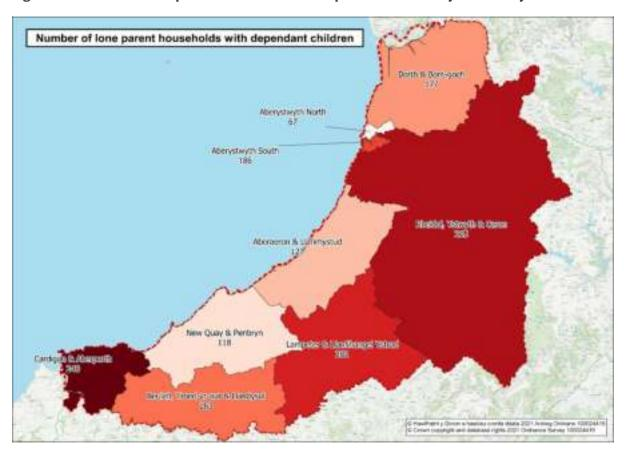
According to research, a fifth of couples break up during the first 12 months after welcoming a baby. Common reasons for separating include, dwindling sex lives, lack of communication and arguments. xix

A family's stability can be affected by poverty, as social, economic and emotional aspects of life can all be affected poorly by poverty and deprivation. Increased parental distress and relationship break-ups have been associated with economic hardship.

Studies suggest, that a third of children in single parent households are living in poverty and are more likely to be at risk of becoming homeless compared to couples with children. With increased pressures on single parent households, mental well-being and health can be affected, resulting in detrimental effects on a baby's well-being and outcomes.

According to the Census, there were 1,514 lone parent households with dependent children in Ceredigion in 2011. 86.3% of lone parents are female in Ceredigion, with 13.7% being male. Cardigan & Aberporth MSOA has the highest rate of lone parent households (240) and Aberystwyth North MSOA has the lowest (67). More recent data collected from the Annual Population Survey revealed that there were around 1,300 lone parent households in Ceredigion (2015-17), and a slight decrease since the 2011 Census.

Figure 4.4: Number of lone parent households with dependent children by Community Area



In the year ending March 2020, the Dyfed-Powys Police force area, (which includes Ceredigion, Powys, Pembrokeshire and Carmarthenshire), recorded 9,244 domestic abuse-related incidents and crimes. Witnessing domestic abuse as a child can increase a child's likelihood of showing violent behaviour later in life and increase the chances of poor mental health and well-being.



"Mums Matter" is an early intervention service, offering a safe, supportive environment to meet with other mums with similar experiences. It is being launched across the Hywel Dda UHB region and is a service for new mothers struggling with mild to moderate mental health issues during the perinatal period across Carmarthenshire, Ceredigion and Pembrokeshire. This service has been trialled in other parts of the UK and Wales, with some parents describing it as 'life changing'.

#### 4.2 First Years

#### **Financial Considerations**

Low socio-economic status can affect parental self-esteem, self-confidence and the quality of parenting. Average incomes in Ceredigion are lower and therefore the cost of raising children are challenging for some parents.

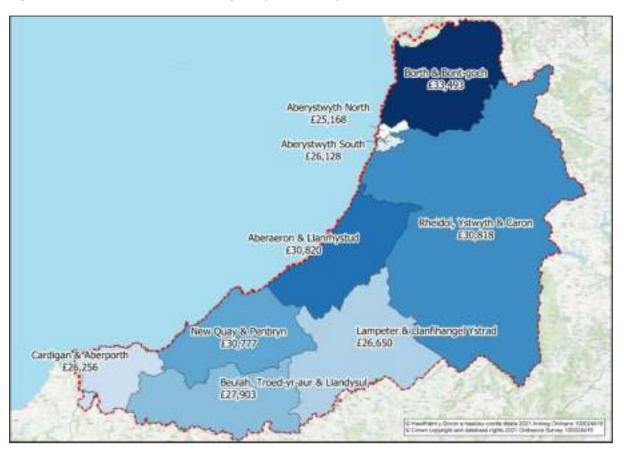
According to the Welsh Index of Multiple Deprivation, the Cardigan & Aberporth area has the highest proportion of its population in income deprivation at 19%, which is higher than the national average (16%) and equates to 1,685 people. At the other end of the scale Aberystwyth North has the lowest percentage at 6%, see Figure 4.5.

Figure 4.5: Percentage of people in Income Deprivation

Community Area	People in Income Deprivation
Cardigan & Aberporth	19%
Beulah, Troed-yr-aur & Llandysul	14%
Aberystwyth South	13%
Lampeter & Llanfihangel Ystrad	12%
New Quay & Penbryn	12%
Aberaeron & Llanrhystud	11%
Rheidol, Ystwyth & Caron	10%
Borth & Bont-goch	10%
Aberystwyth North	6%

Median incomes in Ceredigion are £28,595, which is £404 below the national average for Wales and £4,529 below the UK. Income includes income from not only salaries but other sources such as pensions and other investments. There are also large differences between the different community areas of Ceredigion. Figure 4.6 shows that Borth & Bont-goch has the highest median income at £33,493, some £7,237 higher than Cardigan and Aberporth, and over £8,000 higher than Aberystwyth North (£25,168), although the latter area is where many of the Aberystwyth University students reside during term time and likely to skew the income figures downwards.<sup>xxiii</sup>

Figure 4.6: Median Income in Ceredigion by Community Area



Having a baby is expensive. The Child Poverty Action group suggest that the cost of raising a child across 18 years could be over £150,000. This is around £8,333 a year and amounts to 29.1% of income across Ceredigion, rising to 33.1% in Aberystwyth North where incomes are lowest in the County. These figures are before household bills and other expenditure are factored in.

Figure 4.7: Estimated percentage of median gross income spent on raising a child per year

**Aberystwyth North** 

Ceredigion

**Borth & Bont-goch** 

33.1%

29.1%

24.9%

The changes in priorities that naturally arise from becoming a parent can also affect the level of household incomes in Ceredigion. For some, careers feel less important than before, and parents often decide to reduce their working hours or move to part-time employment, placing a strain on household finances. \*\*x\*v\* The high cost of childcare means changes to working patterns can make economic sense and look after children. The Childcare Survey 2019 noted that prices for childcare were on the rise in Wales - parents pay an average of £117 a week or over £6,000 a year for just a part time nursery place in Wales. \*\*x\*v\*i\* Flying Start provides childcare of the highest quality and has been highly effective in Ceredigion for families in our most deprived areas, which, according to WIMD 2019 is Cardigan & Aberporth. \*\*x\*v\*i\*

#### Welsh Language and Culture

**Early language acquisition** is very important. In a globalizing world, having a particular identity, such as being Welsh, can be both exciting and enriching. Research shows that Welsh language development in early years can encourage feelings of belonging and offer a path into new cultural and social opportunities such as literature, music, film and theatre later on in life<sup>xxviii</sup>. Furthermore, ensuring that Welsh speakers pass on the language down the generations and that children have the opportunities to socialise in the language of their local area is essential to the survival of the Welsh language.

There is a good amount of **Welsh-medium provision** available in the county for pre-school age children due to the number of 'Cylchoedd Meithrin' in operation. According to the Childcare Sufficiency Data 2017-2022, there are 872 pre-school/nursery/'Cylch Meithrin' places for 3 year olds in Ceredigion and 81% are in Welsh-medium settings<sup>xxix</sup>. Welsh-medium childcare is the most commonly used of all types of childcare in Ceredigion, this is highest for sessional care through the 'Cylchoedd Meithrin' and free breakfast clubs available in schools. Families residing in the Flying Start areas in Ceredigion receive free sessional childcare for 2-3 year olds. All of these placements are through the Welsh medium, including provision at 'Ffrindiau Bach yr Eos' (Penparcau/ Llwyn yr Eos – Aberystwyth), an area with one of the lowest proportions of Welsh speakers in the county. Table 4.1 provides a breakdown of the type of childcare used and the language medium in Ceredigion.

Table 4.1 Number of childcare providers by language of provision (December 2019)

	Welsh	Welsh and English	English with elements of Welsh	English	Total settings
Number of registered child minders	12	12	16	11	51
Number of registered Day Nurseries	3	4	0	1	8
Number of registered Care Sessions	25	2	0	0	27
Number of registered after school sessions	9	6	0	0	18
Total	49	24	16	15	104

Source: Ceredigion County Council, Welsh in Education Strategic Plan (2021)

There is a need to attract more Welsh speaking childminders to Ceredigion, especially in the north and mid areas of the county (Aberystwyth and Aberaeron). *The Welsh Language Strategic Plan (WESP) 2022-2032* is currently in development and will look to address this issue to encourage more Welsh speaking childminders to the county.

## Summary of themes: Childhood



The **cost of living** is increasing and there is a strong link between poverty and longer-term health.

It is essential that mothers are able to access the correct support that they need for their health and mental well-being and recognising **perinatal mental health conditions**.

Aberystwyth South is the only area in Ceredigion with a higher percentage of **low birth weights** than the national average.

Long-term trends in **childhood immunisation** uptake in Ceredigion are improving and remain positive.

Mothers in Ceredigion are significantly more likely to **breastfeed** their babies at 10 days following birth, and the rate of those breastfeeding who live in the Flying Start areas of Ceredigion is the highest in Wales.

Ensuring that parents **have adequate paid leave** for the birth of a child is important for the well-being of both the infant and the parents.

**Low socio-economic status** can affect parental self-esteem, self-confidence and the quality of parenting. **Average incomes** in Ceredigion are lower and therefore the **cost of raising children** are challenging for some parents. **Cardigan & Aberporth** is the community area with the highest proportion of its population in income deprivation at 19%.

Flying Start provides **childcare** of the highest quality and has been highly effective in Ceredigion for families in our most deprived areas.

There is a need to attract more **Welsh speaking childminders** to Ceredigion, especially in the north and mid areas of the county, in particular the Aberystwyth and Aberaeron community areas.

Ensuring that Welsh speakers pass on the language down the generations and that children have the opportunities to socialise in the **language of their local area** is beneficial to well-being.



## **Childhood**



**In this chapter:** Growing up healthy, Strong Foundations, Adverse Childhood Experience, Coming Together, Play and Well-being Outcomes, Social Isolation

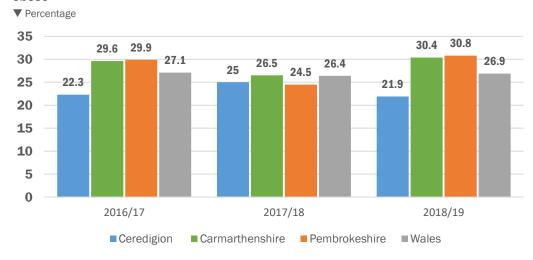
## 5.1 Growing Up Healthy

### **Children's Physical Health**

Overweight or obese children are far more likely to develop obesity or be overweight as adults, which can lead to further health implications, such as diabetes and heart disease. According to Hywel Dda University Health Board 8 out of 10 obese teenagers go on to become obese adults.

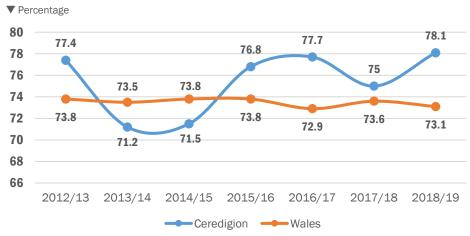
The latest data from the Child Measurement Programme (2018/19) shows that the proportion of children aged 4 to 5 that are overweight or obese has decreased from 30.1% during 2014/15 to 21.9% during 2018/19, which is lower than the national average for Wales at 26.9%.\*\* Obesity had been increasing in Ceredigion and across the region prior to this, and is continuing to increase in the neighbouring counties in West Wales (Figure 5.1).

Figure 5.1: % of Children aged 4 to 5 years who are overweight or obese



Children who are a healthy weight, are more likely to be fitter and healthier. Not only this, self-confidence is boosted and a healthy child is more likely to be able to concentrate and learn. These benefits all lead to more positive well-being and a lesser chance of developing complications later in life. In 2018/19, Ceredigion saw its highest percentage since 2012/13 of children aged 4 to 5 years who were a healthy weight or underweight (78.1%), much higher than the national average of 73.1%. xxxi

Figure 5.2: % of Children aged 4 to 5 years who are a healthy weight or underweight



Exercise is important for our well-being. Studies indicate that physical activity helps to reduce symptoms of depression, anxiety, pain and loneliness. Staying active can improve our health and help us maintain a healthy weight.

In Ceredigion, 52.5% of school children participate in at least 3 sporting activities per week, this is higher than the Welsh average of 47.6%. Male children (54%) in Ceredigion are more likely to take part in 3 sporting occasions a week than female children (51.5%).xxxii Increasing participation of females in sport, particularly since the COVID-19 pandemic, has been recognised as a national issue by Sport Wales.

The recent review of Ceredigion's Sport and Recreation Activity Strategy also revealed that whilst Primary school age children are much more likely to undertake at least three occasions of activity peer week compared to the national average, secondary age children are slightly less likely to do so - 47% compared to 48% nationally.

Physical Education lessons in schools are mandatory and most children are encouraged to take part. According to Sport Wales, 87.8% of children in Ceredigion also take part in sport in other settings outside of school. This is the highest proportion across Wales, and suggests that children in Ceredigion are committed to keeping active.

Another commonly used indicator for childhood health is the likelihood of tooth decay. Data from Hywel Dda University Health Board showed that in 2015/16 children in Ceredigion were less likely to have decayed teeth at the age of 5 (0.8%) than the Welsh average (1.2%).\*\*xxiv\* Tooth decay can be a sign of a diet high in sugars and starches or poor oral hygiene. As we get older the chances of experiencing tooth decay increases, practicing good oral hygiene and having a balanced diet at a young age can increase the likelihood of having healthier teeth as adults.

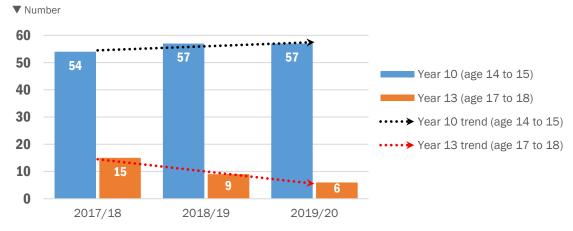
#### **Children's Mental Health**

Leading on from physical health, a child's mental health can also influence well-being. A child's happiness, well-being and development, educational attainment and prospects of living a fulfilling and productive life, can also be affected by mental health issues. According to the School Health Research Network (SHRN)'s biennial Student Health and Well-being Survey, almost 1 in 5 (19%) of young people in Wales report very high levels of mental health symptoms. There is a link between childhood mental health and mental health later in life. Research shows that experiencing mental health issues in childhood makes it more likely to experience mental health issues as an adult. XXXXVI

The number of children and young people (aged 10 to 18) receiving counselling in Ceredigion has fluctuated in recent years, with the latest data showing a slight decrease from 306 to 261 between 2018/19 and 2019/20.xxxvii However, it is very likely that the COVID-19 pandemic will have increased that number significantly during 2020/21, and possibly beyond as the impact of nationwide lockdowns, isolation and loss of in-person teaching and socialising will have taken their toll.

Like most conditions, getting help at the earliest opportunity for mental health conditions is important. Year 10 pupils (aged 14 to 15) are more likely to receive counselling than any other age group, whilst those in year 13 (aged 17 to 18) are the least likely.\*\*XXVIII The number of year 10 pupils receiving counselling has been largely similar over the past few years, while the number of year 13 pupils has been decreasing as shown in Figure 5.3.

Figure 5.3: Number of Pupils Receiving Counselling



Bullying is one example that can affect a child's mental well-being and can lead to long-term conditions like anxiety and depression. The School Health Research Network collect data by local health board; their study in 2019/20 showed that 33% of school children in the Hywel Dda University Health Board region had been bullied at school in the "past couple of months" and that females were more likely (35%) to have been bullied than males (31%).\*\*xxix\*\*

In recent years children's use of the internet has come under scrutiny. Whilst the internet and social media has been beneficial in many ways, concerns such as cyberbullying are more common with increasing use of the internet amongst children at a younger age. Data from the School Health Research Network for the Hywel Dda University Health Board region shows that 17% of participants said they had been cyberbullied in the "past couple of months". In this is an increase of 7% since 2017/18xii, suggesting that it is a growing concern in the region.

Children use the internet for a multitude of different reasons. Recently the number of educational resources available online have increased due to the COVID-19 pandemic, resulting in an increase in children and young people utilising the internet. A study showed that in the UK the prevalence of technology continues to increase with 5% of 5 to 7 year olds now having a smartphone, 37% have their own tablet and 4% of 5-7 year olds have social media accounts<sup>xlii</sup>.

Although children and young people are not considered to be at risk of developing serious health implications from the respiratory disease COVID-19, research has revealed that children's behaviour has been impacted due to isolation and home confinement during the pandemic. School closures, having to quarantine or isolate and general worries about the virus are all factors which are thought to have impacted the mental health of children and young people. Further research is ongoing as to the extent of these impacts, but it is predicted that they will be prevalent for some time to come. For this reason, we need to think creatively about the ways we can help children in terms of human relationships, medical and digital technology that can overcome mental health problems.

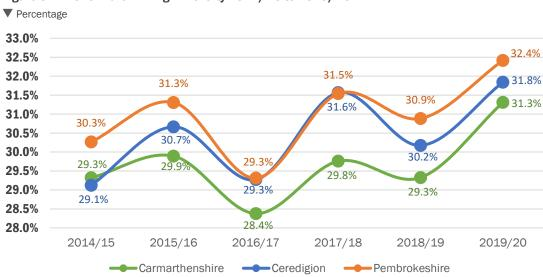
## Case Study ▶

#### **Counselling and Emotional Well-being Support**

A new online counselling and emotional well-being support service for young people in mid-West Wales has been launched by HDdUHB. The Specialist Child and Adolescent Mental Health Service (S-CAMHS) has commissioned Kooth- an award winning online counselling service and is accredited by The British Association of Psychotherapy and Counselling. Young people aged 11-18 will be able to access online counselling through their mobile devise, 365 days a year. They will be able to seek support or advice on any topic they wish, from coping with exam stress or bullying, seeking help for eating issues and body image, dealing with suicidal thoughts or handling sexual abuse.

#### **Child Poverty**

Children are the age group that are most at risk of living in poverty according to research by the Bevan Foundation. The socio-economic circumstances of children are a determining factor in their well-being and have a longer term impact throughout their life. Recently published data by the End Child Poverty Coalition shows that 31.8% of children (or 3,459) are living in poverty in Ceredigion as at 2019/20. This is not only higher than average for Wales, but Ceredigion has also seen the second highest increase nationally at 2.7% points over the last five years. This is a regional trend across West Wales where all areas have seen an increase since 2015 and a particularly marked increase between 2018/19 and 2019/20 as shown in Figure 5.4.xliii



**Figure 5.4 % of Children Living in Poverty 2014/15 to 2019/20** 

Evidence shows that children from poorer backgrounds tend to have lower levels of educational attainment, and the uncertainty of their financial position has an impact on mental health, in addition to the stigma associated with living in poverty.\*

However, the proportion of pupils eligible for Free School Meals in Ceredigion is second lowest nationally at 13.5% compared to 20.9% across Wales, although the actual take-up in pupil numbers has increased consistently over the last five years. \*Iv Furthermore\*, the proportion of children living in workless households is estimated to be 9.9%, which is noticeably lower than the national average for Wales (13.5%). This, combined with the lower than average earnings across the County, suggest that in-work poverty is increasing and remains a key challenge for households. The areas affected the most in Ceredigion, and who have the largest proportion of households living in poverty, are Aberystwyth North, Cardigan & Aberporth and Aberystwyth South, as shown in Table 5.1.\* Households living in poverty is defined as less than 60% of the Great Britain median income, which in 2020 was £19,967.

Table 5.1: Percentage of households living in poverty by community area

Community Area	% of households living in poverty (below 60% GB median income £19,967)
Aberystwyth North	37.8%
Cardigan & Aberporth	36.7%
Aberystwyth South	36.6%
Lampeter & Llanfihangel Ystrad	35.9%
Beulah, Troed-yr-aur & Llandysul	33.8%
Rheidol, Ystwyth & Caron	29.0%
Aberaeron & Llanrhystud	28.9%
New Quay & Penbryn	28.4%
Borth & Bont-goch	25.6%

There are other factors at work of course, such as freezes to in work benefits, increases in housing costs and more recently the COVID-19 pandemic, which is likely to have exacerbated some of this at least in the short term through its impact on many of the key employers in the tourism, food service and hospitality sectors, and the resulting impact on household finances through loss of income and/or employment. The Future Trends Report Wales 2021 expects the increase of deprivations brought about by COVID-19 could set global poverty levels back by 9.1 years. Addressing in-work poverty, and specifically the increase in child poverty, is clearly one of the biggest challenges facing the County if these trends are to be reversed and thus reduce the longer term impact on children.

#### **Time Online and Well-being Outcomes**

Children's use of digital technology has increased rapidly over the past decade, raising important questions around how the time spent on digitally mediated activities might affect children in positive or negative ways. In the last year, the use and dependence on technology has increased dramatically due to the COVID-19 pandemic, as school classes and resources were moved almost entirely online into a virtual environment, and during periods of national lockdown online entertainment was one of the few forms available to children and young people. "Screen time" is the amount of time spent using a device with a screen such as a smartphone, computer, television, or video game console

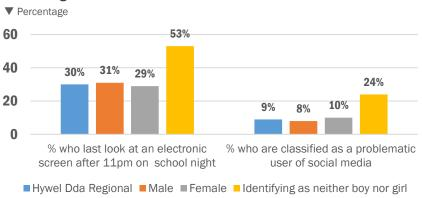
Very little local data is available on the use of technology in this way, but we do know nationally in Wales that there is some evidence that over-using screens can be damaging to health, for example by reducing physical activity levels, unhealthy eating habits and disruption of sleep patterns. XIVIII These concerns are shared with parents — a Welsh Government survey revealed that parents with young children aged under five were concerned about their child's use of technology. XIVIIII

Research by OFCOM, the UK's communications regulator, showed that parents in Wales are most likely to have concerns about their child's time spent gaming in particular. This included concerns over the *content* of the games, *how much time* the child spends gaming, the pressures to make *in-game purchases*, the possibility of their child being *bullied*, and the *amount of advertising* in games.\*

In the Hywel Dda University Health Board region, the proportion of children who reported last looking at an electronic screen after 11pm on a school night was 30%, very much in-line with the trends across Wales, although boys were more likely to do so than girls (31% compared to 29%). Those who identified as neither a boy nor a girl were much more likely to use screen time after 11pm, at 52%, which is also similar to the national trends. The likelihood of reporting screen use after 11pm on a school night increases with age and declining family affluence.

Problematic social media use has been associated with lower adolescent well-being across countries, as well as greater risk of both cyber-bullying victimisation and perpetration. A problematic user of social media is defined as having scored 6 or higher on the Social Media Disorder Scale. In the Hywel Dda University Health Board region, 9% of children and young people are classified as a problematic user of social media, which is also in-line with the national average, although girls more likely than boys to be classified as a problematic user (10% compared to 8%). Problematic social media use increases with age up until year 10, before falling in year 11. For those identifying as neither a boy nor a girl, this proportion increases to almost a quarter at 24%. Figure 5.5 provides a comparison of these figures across the Hywel Dda University Health Board region.

Figure 5.5: Screen Use in Hywel Dda University Health Board Region



The proliferation of new communication technologies such as smartphones and tablets, combined with social media platforms bring great opportunities for children and young people to keep in touch and relaxing, but at the same time bring new potential risks to their health and well-being. Further work will be needed to understand the immediate impacts arising from the COVID-19 pandemic and the longer-term impacts. Clearly achieving a healthy balance between learning and relaxing, and between screen time and non-screen time will be an important consideration for future generations in achieving a healthier Ceredigion and a healthier Wales. In particular, will be the need to tackle screen time activities that prevent children and young people from doing things that keep them healthy.

## **5.2 Strong Foundations**

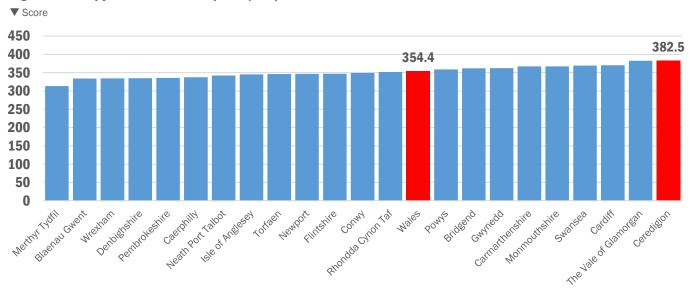
#### A Rich and Rounded Education

As well has having a healthy start to life, building and maintaining strong foundations is crucial to a child's development and future well-being. The Ceredigion education system is one of the strongest in Wales and one of the County's primary assets. There is a mixture of primary, secondary and all-age schools across the County, with the majority ranked as 'Good' or 'Excellent' by Estyn, the education and training inspectorate for Wales. ("Good" = strong features, although minor aspects may require improvement; "Excellent" = very strong, sustained performance and practice). |||

Being enrolled in a good school is considered essential for a child's well-being and development, not only through supporting them educationally and through the provision of educational resources, but also emotionally, through building confidence and developing social skills with peers. ||||

Higher achievement in school can dramatically increase our chances of being able to enrol in University or College and determine our future career prospects. Since 2014/15 Ceredigion has consistently performed above average in educational attainment at all ages and qualification levels. In 2018/19 the capped 9 score was introduced for pupils as the new measure for GCSE performance, and in that year the County achieved the highest average capped 9 score points in Wales (382.4), much higher than the national average (353.8). [iv

Figure 5.6: Capped 9 Point Score (2018/19)



There are increasing pressures on the school curriculum in Wales, especially when considering that a new curriculum is to be introduced in 2022. According to the Arts Council for Wales, pressure on the core subjects of Welsh, mathematics, science and English are still increasing and it is likely that other 'softer' subjects, like drama and art will no longer be as popular in schools.\(^{\text{V}}\) This could result in subjects like art or drama not being taught in schools due to low levels of uptake.

Children and young people from deprived backgrounds are more likely to lack the daily essentials of life, which unfortunately can affect their ability to learn or even attend school. Fewer pupils in Ceredigion are eligible for Free Schools Meals compared to the national average; 11.4% of pupils aged 5 to 15 were eligible for free school meals in Ceredigion compared to 18.4% nationally (2019/20), and the take-up in Ceredigion has been increasing over the last five years.

Furthermore, in 2021, the gap between the top GCSE results of pupils from deprived backgrounds and those from non-deprived backgrounds had widened in Wales<sup>lvii</sup>, and this trend has also been seen locally. Whilst the overall results in Ceredigion remain higher than average, those eligible for Free School Meals in Ceredigion achieving Level 2 (GCSE at grade A\*–C or equivalent) was 31.5% in 2018/19 down from 34.9% in 2016/17, Table 5.2.<sup>lviii</sup> Reversing this trend and reducing the disparity between educational attainment is inherently linked to levels of poverty and deprivation, and clearly remains a priority for the county if we are to create a more prosperous and more equal Ceredigion and Wales. Indeed, the Well-being of Wales Report for 2021 reveals that this is a national issue – it notes that whilst the qualification profile of working age people in Wales has been improving, children from deprived backgrounds still have poorer outcomes. lix

**Table 5.2: Level 2 qualifications in Ceredigion** 

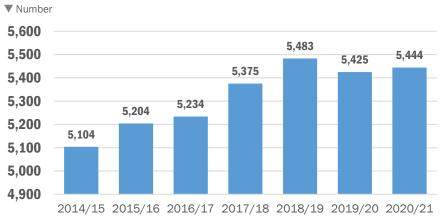
	Eligible for FSM	Not Eligible for FSM	Difference
2016/17	34.9%	68.2%	33.3% pts
2017/18	33.3%	65.0%	31.7% pts
2018/19	31.5%	65.5%	34.0% pts

In 2020/21 there was a school population of 9,305 (primary, middle and secondary schools) in Ceredigion. Around 3,125 or 33.6% pupils in Ceredigion are considered to have special educational needs (SEN). Having the right support in place to help children with special educational needs is vital. Ceredigion County Council's schools are able to provide support for the majority of pupils with special educational needs, with a specific member of staff (SENCo) based in each school that co-ordinates this support.

Ceredigion's Youth Service also has designated Youth Workers at all Ceredigion Secondary Schools. The Youth Workers provide advice, guidance and monitoring for young people who require additional support. An independent registered charity in Ceredigion, called Area 43, provides support and training to young people aged 16-25 and counselling services to those aged 10-30. Ixiv

The Welsh language is a central part of education in Ceredigion - of the 43 schools in the County 37 are Welsh medium or bilingual schools. Ixv The number of pupils in years 1 to 11 taught Welsh as a first language has been increasing in recent years, reaching a peak of 5,483 in 2018/19 and although slightly lower in 2020/21 is reflective of the lower number of pupils in those years, see Figure 5.3. Ixvi

Figure 5.3: Pupils taught Welsh as first language in primary, middle and secondary schools in year groups 1-11



The additional life-skills of Welsh medium education are wide-reaching to all aspects of well-being. Apart from the cultural benefits of being part of Welsh-language communities and furthering Welsh culture, it also makes the change from primary to secondary education much easier and provides greater employment opportunities later in life.

The global pandemic COVID-19 has greatly affected education. Schools were closed for in face teaching for a large part of 2020, with classes and work being moved online. Because of this children are likely to have lost educational experiences, regressed in basic skills and seen an increase in mental distress.

Deprived families were more likely to be negatively affected by this; for example learning online meant that all students needed access to either a computer or tablet, but 12% of households in Ceredigion do not have internet access. Funds were allocated by the Welsh Government to provide those who were digitally excluded to access online learning materials and classes. Reports suggest that those receiving free school meals, those from a single-parent household, those with less-educated parents and those with Black, Pakistani and Bangladeshi heritage spent less time on schoolwork at home than others during the school closures as a result of the pandemic. Ixviii

The pandemic is likely led to children losing basic educational and social skills, as well as setting them back because of the time lost. The Education Endowment Foundation has noted that school closures are likely to reverse the previous 9 years of progress made to reduce the learning gap between the most and least deprived.

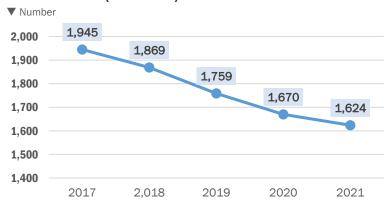
#### **Childcare Sufficiency**

Accessible and affordable childcare in early childhood is essential for both the well-being of the parents and the child. Access to childcare is critical from a social and economic stand point as it allows the parent to return to work, whilst also providing the foundation of education and early experiences for the child's healthy development. Research shows that the early childhood period is extremely sensitive to outside influences, therefore positive caretaking relationships and enriched daily experiences set the grounds for a healthy and happy child. [kviii] Furthermore, knowing that your child is in safe hands results in a more productive working day for parents.

The number of **registered childcare places in Ceredigion continues to decline**. During the last year the number of registered childcare places declined from 1,670 in March 2020, to 1,624 in March 2021, a reduction of 3% (or 46 places)<sup>|xix|</sup> (see Figure 5.4), due to the closure of the two after school clubs (Cardigan Play Scheme and Clwb Mes Bach – Ysgol Y Dderi). The Out of School sector is now in a fragile state, with the likelihood of more closures in the coming year. This is concerning, particularly if we are to ensure that parents in Ceredigion can access training, education or employment.

The Full Day Care sector in Ceredigion experienced one of the steepest declines in childcare places during the 5 year period, a reduction of 146 places (or a 30% decline). Childminders tend to be more expensive than full-day care nursery, which presents a problem to parents, particularly those on a low income in Ceredigion.

Figure 5.4: Number of registered childcare places based on CIW list (2017-2021)



Source: Ceredigion County Council (2021): Progress Report 2020-21

As the number of births is continuing to decline in the county the **overall demand for childcare in Ceredigion is declining**. However, it is unlikely that the provision available is sufficient in meeting the needs of parents in Ceredigion. According to the last Childcare Sufficiency Assessment in 2017, the sector lacked: childminders in the main towns (particularly welsh speaking childminders), full day care nurseries, flexible childcare services and affordable childcare. Earnings also continue to be lower in Ceredigion than across Wales, which impacts parents' ability to afford childcare provision. These concerns were reflected in our Well-being Survey, and also featured in the Carmarthenshire and Pembrokeshire surveys, indicating that childcare is an issue regionally (Table 5.4).

Table 5.4: Well-being Survey comments in relation to childcare provision

"More support, resources and funding is needed for childcare sectors/ settings"	"I need access to affordable childcare outside school hours. Alternatively, an option to reduce working hours."
"To be able to improve my own physical and/or mental well-being I need access to more affordable childcare."	"Available childcare (preferably affordable too, but let's just start with there being any at all!)"

The Ceredigion childcare sector is currently experiencing a **staffing crisis**. As a result of additional funding for classroom assistants, the qualified staff are taking up employment within the schools as the benefits are better, such as better pay and longer holidays. Not only does this impact the number of staff available, but also the Welsh Education Plan as many welsh speaking staff are leaving. In addition, Childcare staff did not receive the £500 bonus that was given to health and social care staff as an appreciation for their support during the COVID-19 pandemic, leaving many feeling undervalued. Day nurseries, Cylchoedd Meithrin and After School Clubs are all reporting recruitment as an issuel<sup>lxx</sup>.

The COVID-19 pandemic **altered the working patterns** of parents, and removed the safety net of schools and day care, which had a detrimental impact on the parent's ability to work or study. The reliance on non-formal childcare in Ceredigion increased as some parents had to work from home, whilst others were furloughed or had lost their jobs<sup>lxxi</sup>. Of particular concern was the lack of availability of childcare during the school holidays in Ceredigion during 2020-21, leaving many parents relying on family members or were forced to change their working patterns.

In light of the Welsh Government ambition of 30% of the Welsh workforce to work either from or near their home in the future, provision of childcare in the county will need to adapt to meet the changing needs and more flexible working patterns in the future. Consultation is currently underway with families on the next Childcare Sufficiency Assessment, which will provide further insight into the needs for formal childcare in the future, whilst also taking into consideration the high reliance on non-formal childcare since the onset of the COVID-19 pandemic.

## **5.3 Adverse Childhood Experiences**

As reflected in the last chapter, a strong foundation in the early years of childhood increases the probability of positive well-being outcomes. Conversely, Adverse Childhood Experiences (ACEs) are potentially distressing events that have negative, lasting effects on the health and well-being of children and young people. Experiencing an ACE as a child can negatively impact the child's physical and mental health, educational outcomes, relationships with others and economic prosperity.

There are a range of experiences that can be defined as an ACE, such as physical, emotional or sexual abuse of the child, parental separation, parental substance misuse, domestic violence, parental mental illness or imprisonment of a parent/guardian.

A study by Public Health Wales revealed that 47% of adults in Wales suffered at least 1 ACE in their childhood whilst 14% suffered 4 or more. Division Other studies indicate that those experiencing ACE's are 4.7 times more likely to have **low mental well-being** and increased risk of developing a mental illness as an adult. Division In particular, disadvantaged children and children growing up in poverty are more likely to experience multiple ACE's. Division Division Other Studies of Studies and Company of the sufficient of the s

Being exposed to an ACE can increase a child's likelihood of displaying concerning behaviours and effect how children regulate their emotions. This can lead to reduced self-control and difficulty with social interactions. Often, coping mechanisms are used such as drinking alcohol, smoking tobacco, taking drugs and even illegally offending. Starting to drink alcohol and smoking at a young age can increase the likelihood of developing addiction problems.

In Ceredigion, 8% of children aged 11 to 16 years old are 'using' alcohol, according to Public Health Wales. This is marginally higher than the national average of 7.9%, but slightly lower than Ceredigion's regional neighbours in Carmarthenshire and Pembrokeshire, both at 8.1%. The percentage of children aged 11 to 16 years old who smoke is equal to the national average of 3.6% (2017/18). Carmarthenshire have lower rates than Ceredigion (2.8%) but Pembrokeshire have slightly higher rates (3.8%). Lexivi

Experiencing an ACE can increase the likelihood of coming into contact with the criminal justice system. The number of offences committed by children in Ceredigion was 54 in 2019/20, the lowest number across Wales<sup>bxvii</sup>. The most common offence groups noted were drugs (less serious category) where there were 11 offences and violence against the person (less serious category) where there were 12 offences.<sup>lxxviii</sup>

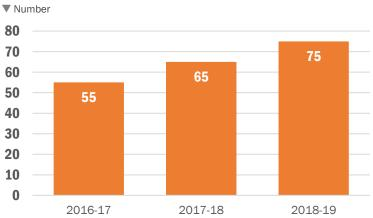
In some extreme cases ACE's can lead to the strongest official action, including taking children into care. Looked after children (LAC) are known as children in care; 75 children in Ceredigion were looked after in 2020. The number of LAC in Ceredigion has been gradually increasing since 2018 (60) and this number is likely to increase further due to the detrimental effects of the COVID-19 pandemic. Ixxix

The percentage of LAC that had 3 or more placements during 2020 (9%), has decreased slightly since the previous available data in 2018 (10%), and the Ceredigion statistics remain in line with the national average. Although sometimes necessary, moving from one placement to another can make it difficult for a child to adapt and settle.

The number of children on the Child Protection Register has also been increasing since 2016-17 in Ceredigion. The latest figures show that in 2018-19 approximately 75 children were on the Child Protection Register, an increase of

20 children (Figure 5.5). Local The child protection register includes all children in a local authority area who are suffering or likely to suffer significant harm and that are currently on a care and support protection plan. This is another area likely to be impacted by the COVID-19 pandemic and these numbers will most likely increase over the coming years.

Figure 5.5: Number of Children on the Child Protection Register in Ceredigion



Children in need are defined by law as children under the age of 18 that need local authority services to achieve or maintain reasonable standards of health or development and/or services to prevent further harm to health or development and/or children who are disabled. The latest figures from 2016, showed that 465 children were in need in Ceredigion. The most likely cause of need in Ceredigion was due to abuse or neglect. This number has been increasing in Ceredigion, in 2013, 410 children were in need. https://doi.org/10.1001/j.j.children.

Minimising Adverse Childhood Experiences in Ceredigion clearly remains a priority for the county and for local services in supporting well-being and providing the best start in life. In particular, the increase seen in the number of children on the child protection register, looked after children and children in need is a concern.

Young carers provide unpaid care for a family member, friend or partner who is ill, frail, disabled or struggling with mental health, drug or alcohol issues. Research indicates that young carers often experience poor emotional or social problems, which can have detrimental effects on their livelihood and well-being.

The West Wales Population Assessment published in 2017 estimated that there were 3,436 young carers/young adult carers (aged under 25) in the Hywel Dda University Health Board region. We know that between 2001 and 2011 there was a 7.6% increase in the number of young carers in Wales. There is a need for more up to date data on young carers in the county to ensure that in the future they can receive the level of support needed to counter some of these issues.

## **5.4 Coming Together**

## **Play and Well-being Outcomes**

Research shows that play, and specifically outdoor play, is very beneficial for children. Not only can play improve a child's physical health and fitness, it can also have an impact on a child's mental well-being. General health is benefited from being outdoors; fresh air can inhibit the spread of germs and promote healthy immune systems. Playgrounds specifically can enable a child to develop their motor skills and the derived social interaction with others helps to build confidence and social networks.

Children face different pressures that previous generations may not have faced and can be exposed to adulthood at a younger age because of modern technology. Outdoor play can help reduce these stresses and improve well-being.

Children's connection to nature and the great outdoors is also considered essential for healthy development – for example, research by the Wales Biodiversity Partnership concludes that there are an array of health and social

benefits to be derived - children are happier, healthier and more creative when they are connected to the natural world. being Survey stated that "access to nature and green spaces" was what they valued most about their local environment, much higher than any other option.

According to the latest Ceredigion Play Sufficiency Assessment (2019), there were 74 play spaces in the county. When considering that there are 151 towns and villages across Ceredigion, it is clear that not everyone has access to the green space required to maintain physical health and well-being. According to the last Play Sufficiency Assessment, there was room for improvement in the actual provision - 38% of children said that provision was good but could be even better, and 14% said its ok, not good or rubbish and needs improvement.

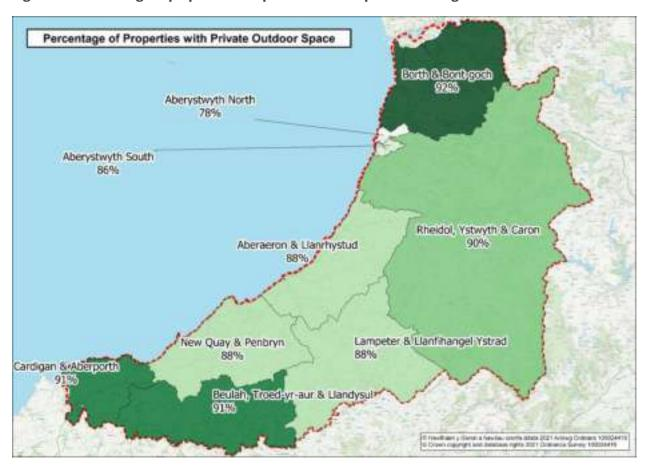
In addition to the lack of provision in some rural locations, limited funding has been raised as a future challenge for the delivery and maintenance of play areas, as has transportation issues for parents from rural communities and those with children who are disabled or vulnerable in order to get to play and recreational opportunities. The written comments to our Well-being Survey also revealed a growing need for accessible play equipment to ensure play areas are inclusive for all children.

In the Give Us Support group, stakeholder event, which was facilitated by RAY Ceredigion, the concerns around sufficiency of play were reiterated. The young people that were part of this group noted that there were a lack of things to do in their area because there was no hall or park to meet other people and another noted that they did not feel part of their community because there was nothing to do. Additionally, these concerns were also mentioned in another stakeholder event with the Ceredigion Children and Young people Services Provider Forum. In this forum clear social and cultural issues were that there was a lack of play and leisure facilities for young people, which was preventing them from participating in arts and culture activities.

However, the latest Ceredigion Play Sufficiency Assessment (2019), shows that attitudes of children towards play in Ceredigion are largely positive - 95% said they always, or usually, feel safe when playing or hanging out, and 90% said they had loads of time, or just about enough time, for playing.

Aberystwyth North (shown in Figure 5.6) has the lowest percentage of properties with a garden at 78%, which is mainly due to the larger number of flats and town houses located in the town centre of Aberystwyth that do not have their own private garden. Borth and Bont-goch has the highest percentage of properties with a garden at 92%. It is more likely that children from a deprived background live in homes without a garden, such as a flat.

Figure 5.6: Percentage of properties with private outdoor space in Ceredigion



The nationwide 'lockdowns' during 2020/21 in response to the COVID-19 pandemic has raised the importance of play for children – many play areas and parks were closed to prevent the spread of the virus and for those without a garden playing outdoors was not only more difficult to do, but also difficult to do safely. Furthermore, travelling longer distances in order to play in a safe outdoor space meant that they are less likely to do so. A study involving Natural Resources Wales looking at why society needs nature, found that 6 in 10 children reported spending less time outdoors since the beginning of the pandemic. IXXXXVI

Clearly, the provision and encouragement of children to take part in outdoor activities is essential during the short term recovery period, and for the longer term health of the nation. Whilst COVID-19 has had an impact on outdoor activities for children, the perceptions amongst younger people is positive – in our School's Service 21% said that the environment (green spaces ad beaches) was the best thing about their community and 90% of pupils recognised that the future of the environment is important, the latter being essential if future generations are to continue to tackle the environmental issues that will affect them.

#### **Social Isolation**

Children in Ceredigion have experienced prolonged periods of **physical and social isolation** from their peers, teachers and extended families as a consequence of the national lockdowns and school closures during 2020-21. Schools play a fundamental role in children's development and well-being, particularly the environment and culture of the schools, opportunities for extra-curricular activities and spending time with peers<sup>lxxxvii</sup>. However, research shows that children who experience social isolation tend to have lower educational attainment and are more at risk of developing mental health problems in adulthood. lxxxviii

The 'How Are You Doing in Wales' study run by Public Health Wales showed that at August 2021 more than half of the respondents (65%) were worried about their child's well-being. The relatively high level of concern amongst parents, even when Wales as a nation had moved out of lockdown and into tier zero, could be linked to fears as to whether their children would bounce back from falling behind academically, socially and emotionally and avoid the

harmful longer-term impacts of the pandemic. There is a legitimate reason for concern in Ceredigion, as the north of the county has seen a surge in children presenting to the General Practice with mental health issues in 2021. The North Ceredigion Primary Care Cluster have forewarned a tsunami of children with mental health issues following the pandemic.

Further research is needed to understand the full impact of the COVID-19 pandemic and associated isolation on the well-being of children within the different communities of Ceredigion. The longer term impacts of the pandemic are predicted to continue for years after the pandemic, and for that reason the development of children's mental health issues will need to be monitored closely in the coming years.

# Summary of themes: Childhood



**Childhood obesity** has decreased in Ceredigion and the county has the highest proportion of children **taking part in sport** outside of school across Wales. However, **secondary age children** are less likely to undertake at least three occasions of activity per week, and **increasing participation of females in sport**, particularly since the COVID-19 pandemic, has been recognised as a national issue by Sport Wales.

**Child poverty** in Ceredigion is higher than average and has seen the second highest increase nationally since 2014/15. In Ceredigion 3,459 children are living in poverty. This is a regional issue affecting Carmarthenshire and Pembrokeshire as well.

The data available suggest that **in-work poverty is increasing** and remains a key challenge for households, particularly in Aberystwyth North, Cardigan & Aberporth and Aberystwyth South.

The **Ceredigion education system** is one of the strongest in Wales and one of the County's primary assets. The additional life-skills of Welsh medium education are wide-reaching to all aspects of well-being.

The **gap between the top GCSE** results of pupils from deprived backgrounds and those from non-deprived backgrounds had widened.


It is unlikely that the **childcare provision** available is sufficient in meeting the needs of parents in Ceredigion. Provision of childcare in the county will need to adapt to meet the changing needs and more flexible working patterns in the future.

Our engagement with younger people highlighted their **desire for more play areas** and **recreational facilities** in Ceredigion.

Attitudes of children towards **outdoor play** in Ceredigion are positive. The provision and encouragement of children to take part in outdoor activities is essential during the short term recovery period from COVID-19.

Children feel connected to their local **natural environment** and recognise the importance of **protecting the environment** for theirs and future generations. **Climate change** was recognised by children as the biggest challenge being faced currently, more than twice as great as any other threat.

Further research is needed to understand the full impact of the **COVID-19 pandemic** and associated **isolation** on the well-being of children within the different communities of Ceredigion.



# Youth



**In this chapter**: Growing Independent Adults, Out and About as Part of the Community, First Home and Job, Broadening Horizons

## **6.1 Growing Independent**

As children grow they become more independent, some will want to start their careers, seek further education, or move away from home.

## **Demographic Trends**

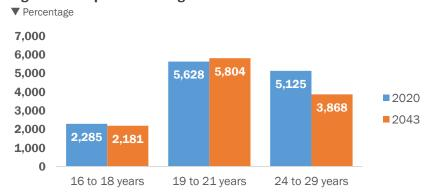
In 2020, there were 2,285 people aged 16 to 18 in Ceredigion, representing 3.1% of the county's population. This figure is projected to decrease over the longer term to 2,181 by 2043 which is a 4.6% reduction. For those aged 19-21 the population is much larger at 5,628 primarily due to the significant number of students studying at the two universities, and which is projected to increase by 3.1% up to 2043.

However, the initial years after college or university when younger people start their careers and enter the workforce show a marked decline in population. The 24 to 29 year old population are the most likely to move away from Ceredigion in search of opportunities and these trends are projected to continue. In 2020, this age group numbered 5,125 but is projected to decrease by a staggering 24.5% by 2043, a reduction of 1,257. Table 6.1 and Figure 6.1.

Table 6.1: Population change 2020 to 2043

	2020	2043	Difference	% Difference
16-18 years	2,285	2,181	-104	-4.6%
19-21 years	5,628	5,804	176	3.1%
24-29 years	5,125	3,868	-1257	-24.5%

Figure 6.1: Population change 2020 to 2043



It is well-known and an often discussed issue that many young people leave the county to pursue opportunities elsewhere in Wales or further afield across the UK. This is partly as a result of a decline in public sector jobs, which have always been an important part of the Ceredigion economy, but also in search of career opportunity and higher value jobs.

These trends have potentially serious consequences for the future economy of Ceredigion and its cultural heritage. The ageing population and decreasing working age population that is projected over the next twenty five years has

serious ramifications for the strengthening the local economy and interventions to reverse this trend are already in place.

Our stakeholder event with Give Us Support (GUS), facilitated by RAY Ceredigion, reflect these trends. The majority of the younger people in attendance said that they didn't want to stay living in their local area, as they wanted to seek work or education opportunities outside of the county or move to be closer to their family.

Furthermore, a survey of younger people in Ceredigion conducted in 2020 revealed that just 22% of respondents said they would stay in Ceredigion after finishing school or further education, with 38% saying they would leave and 40% undecided. bxxix

Whilst the reasons for younger people leaving the county are varied, they are not complex. When asked what would make a difference to their future in Ceredigion, the main themes identified were connectivity, employment opportunities and affordability of housing.

Connectivity
Improved transport links,
public transport and
general connectivity with
the rest of Wales

Employment

Availability of good
quality jobs, variety of
jobs and better paid jobs

Affordable Housing
Availability and
affordability of housing
for young people

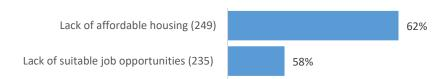
These themes have been high on the agenda for some time, but the COVID-19 pandemic has exacerbated each — digital connectivity in particular has become essential over the last twelve months where online access has largely been the only way to keep in touch, the impact on the economy has heightened concerns over job losses at the end of the furlough scheme, and the housing boom being witnessed across West Wales is also making the already limited housing stock in Ceredigion less affordable, particularly for younger first time buyers.

These same themes emerged from the stakeholder events. The key concerns raised were around the lack of; affordable housing, higher paid jobs and job opportunities. Similar responses were also given in our Well-being Survey and School's Survey. Amongst the responses to our schools survey, jobs were identified as the biggest concern in their local area as they grow up, followed by housing, ahead of the global concerns around the environment and climate change. Less than half, 40.5% said that they can do the type of job that they want in their local area, and only 43% said they want to stay living in their local area.

These issues were also reflected in the general Well-being Survey. Lack of affordable housing and suitable job opportunities were the two biggest concerns amongst respondents on the economy in the future. While 60% recognised young people moving out of the local areas as being their second biggest concern in relation to the thriving language and culture of Ceredigion, through the loss of Welsh speakers (Table 6.2).

#### Table 6.2 Future concerns regarding the loss of younger people

Looking ahead, what concerns you the most about prosperity in the county? (Please tick all that apply)



Looking ahead, what concern you the most about your County's vibrant community and thriving Welsh language? (Please tick all that apply)



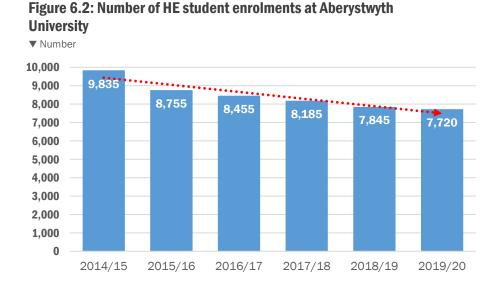
Retaining young people is essential, economically, socially and culturally. This age group is most likely to include economically and socially mobile people who are looking for work, education and other social opportunities. The young people of today will be vital in filling key roles in the local economy, taking up jobs in healthcare, and to answer to general caring and well-being needs of their senior generation.

But there is also a fundamental link to culture and language, for retaining younger people is essential to continuing the long-held traditions of the county as one of the bastions of Welsh language and culture. Young people leaving the county will most likely lead to a loss of Welsh speakers and the sense of connection they have with their county's history.

These are not new issues, but they do remain of critical importance in moving forward. There are already interventions in place in the county to reverse this trend by focusing on developing the local economy to creating improved job opportunities and attracting better paid jobs, along with investment and schemes to improve connectivity with the rest of Wales either physically or digitally. But, these are longer term ambitions that will need to be monitored over decades rather than years.

#### **Students**

At the same time, the challenging environment for Higher Education has meant that the student population of the county is also decreasing. Ceredigion's 18 to 24 population is dominated by students enrolled at the two universities - Aberystwyth University and University of Wales Trinity St David's (Lampeter Campus). Up to 9,000 students have been known to enrol in both universities collectively, but trends show that the number enrolling at Aberystwyth University has been decreasing since 2014/15 (Figure 6.2). This comes despite the University continually being ranked the highest in Wales for student satisfaction over the last six years.



The student population is an integral part of the County's economy. A report by London Economics revealed that in the academic year 2018/19, a single first year student in Ceredigion boosted the economy by over £87,000. It is thought that Ceredigion's economy has benefited from almost £80 million because of the impact new international students also. xcii Education in Ceredigion also employs 3,500 people or 14% of the jobs in the county and is one of the largest sectors.

## **First Independence**

Between the ages of 16 and 24, young people are expected to develop their independence. As a result, this life stage is often associated with risk-taking behaviours.

Although it isn't legal to buy or drink alcohol until the age of 18, young people often begin drinking before this. 11.1% of adults reported very heavy (binge) drinking in Ceredigion according to Public health Wales data<sup>xciii</sup>, which is in-line with the rest of Wales. Although these figures do include all those aged 16+, binge drinking and heavy drinking are often seen in younger people, particularly students.<sup>xciv</sup>

The COVID-19 pandemic has increased anxiety and stress levels which are also linked to an increase in alcohol consumption during the pandemic period. Various sources such as the British Liver Trust suggest there have been substantial increases in consumption during the last eighteen months<sup>xcv</sup>, and the Public Health Wales' ongoing "How are we doing in Wales?" survey recorded a 22% increase in alcohol consumption as at February 2021. \*\*CVI

Excessive alcohol consumption can have detrimental effects on our health and well-being. Many chronic health problems including mental ill health, cardiovascular conditions and many more, can be associated to excessive alcohol consumption. The earlier we start drinking alcohol, the more likely it will affect our health and well-being later in life.

Much like alcohol, drug misuse can negatively affect our health and well-being but it is also a criminal offence to use drugs. In 2020-21 the Aberystwyth North community area had the highest drug possession offences in Ceredigion with 12.7 per 1,000 population (114 offences), and although this area has a larger population overall, is possibly linked to the large number of students and young people in that area, although data is not available by age. Borth & Bont-goch has the lowest number of offences, 1.1 per 1,000 population (8 offences) Figure 6.3.

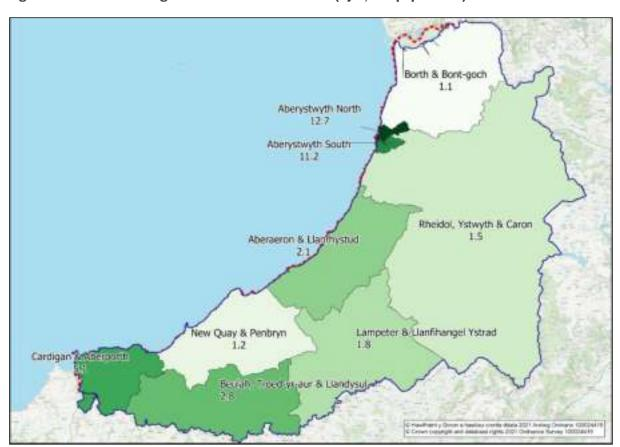


Figure 6.3 Number of Drug Related Offences 2020-21 (by 1,000 population)

Having a child at a young age can negatively affect our health and mental well-being as well as the health and mental well-being of the child. Young people tend not to have the financial and/or social needs to enable us to look after an infant. This can not only cause stress on the mother, it can also affect the baby's upbringing.

The rate of under 18 conceptions per 1,000 females aged 15-17 in Ceredigion (9.1) is much lower than the national average (18.9). Trends indicate that since 2014 there has been a gradual decline in the number of females aged 15-17 having a baby in Ceredigion. \*\*cvii\*

#### **Youth Mental Health**

28.6% of the 17-24 year old respondents to our Well-being Survey noted that 'Feeling healthy and happy' was one of the most important things that they valued in relation to their physical health and/or mental well-being.

As reflected in the last chapter, the beginning of independence is often associated with taking on certain responsibilities. Adolescence is a unique and determinative time for a young person and can often be a period when young people are at heightened risk of experiencing poorer mental health. It is a time when we are exposed to many physical, emotional and social changes. Much like children, the young people of today can feel more pressures to succeed in ways previous generations did not. These pressure include succeeding at examinations throughout school and higher education.

The use of social media has been increasing in all age groups. Often, young people can feel pressured to meet expectations of stereotypes on social media, causing severe anxiety when expectations are not met. Additionally, online trolling or cyber bulling is on the rise across all online social media platforms, effecting many young people's mental health and well-being. It is within the student population where mental health issues appear to be most prevalent, where studies show that the vast majority of Universities (94%) have experienced a sharp rise in the number of people accessing support services. The most commonly reported conditions were anxiety and depression.<sup>c</sup>

The COVID-19 pandemic has likely exacerbated many mental health issues, and increased the number of young people suffering with a mental health issue. COVID-19 has meant that most people have been subject to restrictions; young people have been isolated from friends and family, anxiety caused by exams being cancelled and education changing completely. A study by Young Minds revealed that 67% of respondents agreed that the pandemic would have a long-term negative effect on their mental health.<sup>ci</sup>

Young people who experience a mental health condition are more likely to experience mental health problems later in life. Therefore, it is essential that support is available to young people. Area 43 is an independent charity and plays a key role in the third sector in Ceredigion and West Wales, by providing information, support and training to young people aged 16-25 and counselling services to those aged 10-30.

#### **Staying Connected**

Many young people struggle with loneliness. The Loneliness Experiment (2019) revealed that 40% of 16-24 year olds said they "often" or "very often" felt lonely compared to just 17% of over 75's. cii Additionally, a study by ONS revealed that almost 10% of 16-24 year olds felt lonely "always or often". ciii

Connectivity is fundamental to the well-being of young people, and is also a fundamental part of both a young person's leisure time and culture. The ability to stay connected is simply considered essential in today's world.

In Wales, 99% of 16-24 year olds said they used the internet 'several times a day' according to the National Survey for Wales (2020/21). The majority of young people use the internet to stay connected with friends and family, including through the use of social media. Mobile phones, tablets, computers and laptops are the most common devices used to access the internet, with the majority of young people owning at least one of these.

However, Ceredigion has one of the lowest levels of 4g coverage in Wales (53%), according to OfCom, the communications regulator, compared to an average of 60% across Wales. Additionally, just under 20% are estimated to be unable to receive standard broadband speeds of 30Mbit/s, despite having one of the highest proportions able to receive full fibre services.<sup>civ</sup>

The need to improve coverage across Ceredigion and other parts of rural Wales is widely recognised and there are a variety of schemes and funds available to improve this. Locally, a Digital Development Officer employed by the Local Authority is working with individuals, communities and businesses across Ceredigion who have limited or no access.

For example, Ceredigion has been chosen for a fibre broadband pilot scheme called the "Broadband Upgrade Fund" which aims to support businesses, employees and rural communities to benefit from faster and more reliable internet.

Our engagement with younger people highlighted variations in the level of concern about the future of digital infrastructure in Ceredigion. In our Well-being Survey, just over a fifth (21.4%) of the 17-24 respondents identified 'Poor digital infrastructure' was something that concerned them the most about the prosperity in Ceredigion, compared to 41% amongst all respondents. Whilst, during a stakeholder event with the Youth Council, members said that faster, reliable and affordable digital connectivity was key to meeting their future needs, particularly as schools now use digital platforms for homework and other activities.

The COVID-19 pandemic has of course brought these issues to the fore, and for younger people the nationwide lockdown and moving of teaching online meant a greater reliance on good broadband access.

However, staying connected with others doesn't just mean over the internet, as exactly 50% of the 17-24 respondents to our Well-being Survey noted that 'Lack of transport' was something that concerned them the most about future prosperity in Ceredigion.

In Ceredigion and many rural areas, public transport is infrequent to and from some of the most rural areas of the county. For a young person being able to drive and owning a car can therefore be essential, but this comes with costs that young people often may not be able to afford. This can result in making travelling to see friends and socializing difficult, leaving some feeling lonely and isolated, which negatively affects their well-being.

Continuing to upgrade digital infrastructure facilities and investment in public transport will enable young people to stay connected and improve well-being.

# 6.2 Out and About as Part of the Community

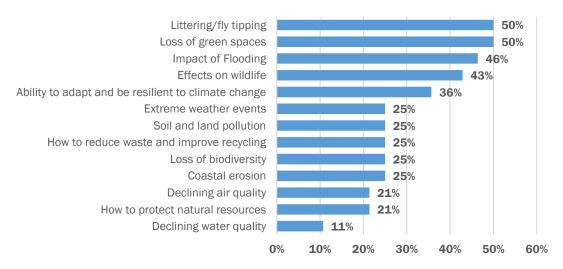
#### **Environmental Awareness**

Environmental awareness and concerns over protecting the environment continues to grow amongst younger generations, and this is visible in the results to our Well-being and School Survey's. In particular, young people not only value their local environment but are also more vocal in expressing their concerns, particularly in relation to climate change as we saw in the School Survey results.

There are many studies showing a growing trend in 'climate anxiety' amongst young people in Wales, where they feel increasing anxiety about the impact of climate change. Place2Be, a charity offering counselling and mental health support in schools have reported on this in Wales and further afield. While the tangible impact of climate is widely known and understood, the impact on people's well-being and mental health requires more attention. Amongst the 17-24 age group in Ceredigion, 36% highlighted the ability to adapt and be resilient to climate change as their biggest concern in relation to the environment in the future.

However, in our Well-being Survey we found that the biggest causes for concern amongst this age group were the more local issues of *loss of green spaces* and *littering/fly-tipping* (Figure 6.4) where exactly half of respondents identified these concerns. Closely behind was the *impact of flooding* on Ceredigion's communities where 46% identified this concern. In all three of these scenarios, Ceredigion has witnessed growing concerns in recent years and it is perhaps not surprising that these have come to the fore. For example, in the last six years there have been several storms causing widespread flooding and damage in the county, and most recently storms Ciara and Dennis in 2020 that would have been witnessed by many respondents in our survey.

Figure 6.4: Looking ahead, what concerns you the most about your local environment? (Responses from 17-24 year olds)



According to our Well-being Survey, by far the most common thing young people (aged 17-24) would consider doing to improve their local environment is recycle more (78.6%). Closely followed by use locally produced food (67.9%), reduce waste (64.3%) and walk more (64.3%).

It follows that the top thing that young people think needs to be in place to enable them to do things that will help improve their environment, is that recycling needs to be made easier (53.6%), that there are more routes for connecting towns/villages (53.6%), that there is affordable sustainable transport (46.4%) and more litter-pick schemes in the community (46.4%).

In Ceredigion there are a number of strategies in place to help encourage our younger people to better our environment. Caru Ceredigion is one example which encourages and inspires every generation to get involved and work together to make Ceredigion a healthier environment to live in and promote sustainable living. Additionally, The Environmental Partnership Grant which is being hosted by CAVO, will offer funding from £250 to £1,000 towards any individuals, groups, professionals, students, UK institutions or charities that can demonstrate a drive to make an impact on the environment.

## **Feeling Safe**

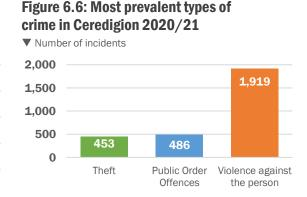
Feeling safe is a topical and perhaps surprising issue of late in Ceredigion. Overall, the crime rate in Ceredigion continues to be low and the county continues to be one of the safest places to live in Wales and across the United Kingdom. The overall number of offences committed in the county in 2020/21 decreased by 8% on the previous year and, when calculated per 1,000 population, is the lowest in the West Wales Region. (Figure 6.5)

Figure 6.5: Crime rate per 1,000
population 2020/21

▼ Number per 1,000 population

70

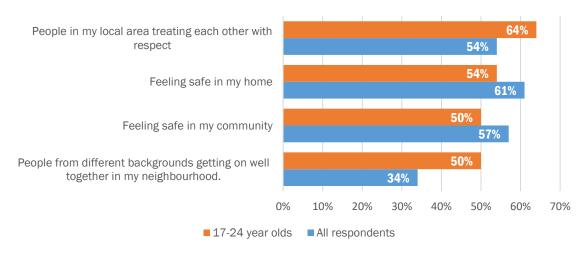
65
60
64.1
55
Carmarthenshire Ceredigion Pembrokeshire



By far the most prevalent type of crime is "violence against the person", which includes a range of offences from minor offences such as harassment and common assault, to serious offences such as actual bodily harm and grievous bodily harm (Figure 6.6).

Despite the low crime figures in Ceredigion, feeling safe is still essential to well-being and features prominently in The Well-being Survey and stakeholder events. Younger people, however, tend to be slightly less concerned than across the population at large. For example, amongst the 17-24 age group, 54% stated that *feeling safe in their own home* was what they valued the most about their community, behind *people treating each other with respect* (64%). But across all responses feeling safe in their own home was identified as the single most important theme, identified by 61% of respondents (Figure 6.7).

Figure 6.7: Which three things do you value the most in relation to the community that you live in?



When considering the future, younger people were most concerned by *Prejudice* and *Community resources being closed down*. There were still 43% identifying *people feeling unsafe and afraid of crime*, which was noticeably higher than all respondents where 29% selected this option.

We found during the production of the assessment that feelings of safety have come to the fore, possibly as a result of concerns around the impact of COVID-19. This is visible, not only in the results to the well-being survey, but also during the stakeholder events and workshops run during the summer of 2021. The findings reveal a number of comments in relation to a much wider definition of 'feeling safe' that includes general community cohesion, safe travel, access to services and safe environments. This was raised in the Climate Change and Natural Resources workshop and appeared throughout the engagement, some examples of the variety of comments raised are shown in Figure 6.8.

Figure 6.8: Sample comments regarding community safety

"We need more <b>safe</b> , <b>green spaces</b> for our children to exercise and play especially since the pandemic".	"Cycle paths. We live in a wonderful area, yet if we want to commute to work we have to do so on busy roads. Until such time <b>safe cycle paths</b> are in place, I would not feel safe on cycling to work".
"A <b>safe and caring community</b> as we now have will help to achieve my aims."	"Safe environment, steady and sufficient income."
"I am inspired by being outdoors surrounded by nature. We must also halt the biodiversity loss and climate crisis to maintain the outdoor spaces as <b>safe</b> <b>and nice places to be.</b> "	"I find it frustrating that I can't use Welsh in my community and that it's difficult to walk to other communities safely."

The breadth of views suggests that when new implementing services and new schemes, safety must always be a fundamental concern in their design to ensure not only the physical safety, but also the well-being, of those using them. Safety in this broad sense has been clearly identified as a key determinant of well-being and strongly links to the **Healthier**, **More Equal** and **Cohesive** Well-being Goals. However, this is an area that requires further investigation to fully understand the nature of people' concerns and exactly *why* it featured so prominently in the engagement activity.

People who leave prison are less likely to reoffend if they have strong foundations in place, such as a stable home, a steady job, and good health free from substance misuse. Those who leave prison and don't have stable accommodation are nearly 50% more likely to reoffend. As well as this, supporting offenders with training and education can mean that they go on to secure employment and are up to 9% less likely to reoffend.

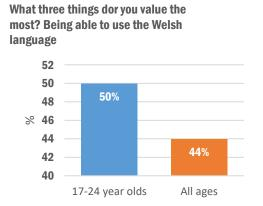
Substance misuse is also a key priority in Wales, and it is important to educate offenders on the outcomes of substance misuse, which can just can be offence in itself, but under the influence of drugs or alcohol people can be unaware of their actions and more likely to offend. Although there are no prisons in Ceredigion and no female prisons in Wales, the HM Prison and Probation Service Reducing Reoffending Plan (2021-2024) works on a national, divisional and local level and aims to keep communities safer in Wales by reducing reoffending risks.

#### Welsh Language and Culture

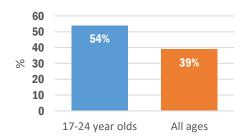
Of the responses to our Well-being Survey from 17-24 year olds, 46% said they could speak Welsh and 32% noted that Welsh was their main language. While there have been concerns that the Welsh language is being spoken less outside of educational settings in general daily life, the results indicate a strong connection to Welsh language and culture amongst younger people, and an equally strong desire to actively maintain that for future generations. In order to meet this desire and ensure a Ceredigion of vibrant culture and thriving Welsh language we must provide the opportunities to enable them to use the Welsh language whenever they want.

For example, exactly 50% said that being able to use the Welsh language was the most important thing in relation to a vibrant community and Welsh language, higher than the overall results for this question. Furthermore, over half (54%) identified "traditions being lost" as the thing that concerns them the most in relation to language and culture, followed by 32% identifying the "lack of Welsh education in schools and colleges", and a further 25% identifying "not being able to use the language of their choice". In all questions relating to language and culture, options relating to Welsh language scored higher than across the survey results as a whole (Figure 6.9)

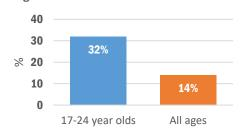
Figure 6.9: Well-being Survey Results 17-24 year olds



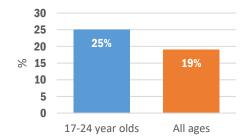
What concerns you the most about your County's vibrant community and thriving Welsh language? Traditions being lost



What concerns you the most about your County's vibrant community and thriving Welsh language? Lack of Welsh education in schools and colleges



What concerns you the most about your County's vibrant community and thriving Welsh language? Not being ale to use the language of my choice



Activities through the medium of Welsh with other young people are essential for to ensure that they continue to use the Welsh language and develop skills, outside education. Young Farmers Clubs are a good example of this and very popular across Ceredigion - there are 19 clubs in total with over 700 active members. The Clubs provide young people, living in rural areas, between 10 and 26 years old a variety of opportunities and experiences.<sup>cvii</sup>

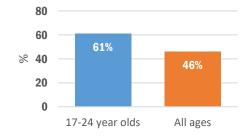
The National Eisteddfod is due to take place in Tregaron in 2022 and a holds great opportunity for young people in Ceredigion to take part and celebrate Welsh language and culture. Although the Eisteddfod attracts people of all ages, Maes B, is a campsite dedicated to young people that showcases Welsh bands, enabling young people to experience Welsh language music and culture. CVIII

According to the National Survey for Wales, 66% of Ceredigion people are attending or participating in arts, heritage and culture activities at least 3 times a year, which is lower than the national average (70%). This data is not available by age cohort and therefore it is difficult to establish how many of the 66% in Ceredigion are young people.

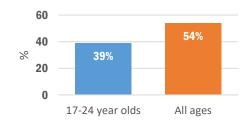
However, from our Well-being Survey, we do know that younger people not only have a connection with language and culture, but also have a desire to maintain it for future generations and support the vibrant culture and thriving Welsh language well-being goal. For example, 61% said they would consider "learning or improving their Welsh language skills" to help achieve a vibrant Ceredigion with thriving Welsh language, 39% said they would "visit their local museum or other heritage establishments", and a further 39% would "watch a TV programme in the medium of Welsh using sub-titles to assist". The question of what support is needed to achieve this revealed that "opportunities to learn and improve my skills" was identified by exactly 50% of respondents, closely followed by "opportunities to use Welsh informally" at 43%.

Table 6.10 Well-being Survey Results 17-24 year olds

What would you consider doing to help achieve a vibrant community with a thriving Welsh language? Learning or improving your Welsh

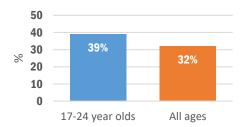


What would you consider doing to help achieve a vibrant community with a thriving Welsh language? Visit your local museum or other heritage establishments



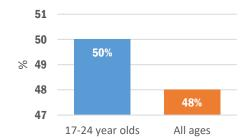
# What would you consider doing to help

achieve a vibrant community with a thriving Welsh language? Watch a TV programme in the medium of Welsh using sub-titles to assist



## Tudalen 194

What support would need to be in place to do these things? Opportunities to learn and improve my skills



# Case Study >

# Ceredigion representative on National Youth Board for well-being and mental health

A pupil from Ysgol Gyfun Aberaeon has been selected to join 10 other young people from across Wales to sit on a National Youth Board. The board has been formed to support Welsh Government (WG) to design a whole-school approach to emotional well-being and mental health. The board will meet with WG officials, AMs, Health Board officials and other key figures, such as the Children's Commissioner to improve mental health and emotional wellbeing services for young people across Wales. The pupil will have the opportunity to feedback the board's developments to other young people through the Ceredigion Youth Council.

# 6.3 Broadening Horizons: First Home and Job

Access and opportunity are inextricably linked to money. Low income, whether due to unemployment, reliance on benefits or low paid work, limits access to adequate housing, education and other services or facilities, as well as to essentials such as food, fuel and clothing. In Ceredigion, like anywhere, this age group is particularly at risk of reduced access and opportunity.

Finding a home of one's will be a defining step for many young people. This may mean moving to one of the local towns, with Aberystwyth being especially attractive due to its larger range of employment opportunities.

## **Employment and affordable housing**

Finding a home of one's own is a defining step for many young people, but finding suitable and affordable accommodation in Ceredigion can be difficult. The growth in demand and limited stock has kept house and rental prices high in the county, and housing affordability has been a concern for many years, particularly for younger people.

Whilst it is true that housing affordability affects every local authority in Wales, the issue is particularly acute in Ceredigion due to consistently high demand, limited stock and lower than average earnings. For example, the Housing Affordability Ratio, which is the ratio of median house price to median gross annual work placed based earnings has consistently ranked one of the highest across Wales for the last twenty years, never dropping out of the "top 5" during that time. The latest data for 2020 shows that this trend is continuing as Ceredigion ranks 4th highest nationally.

Demand for properties in Ceredigion have also increased noticeably over the last 15 months, and average house prices in Ceredigion are currently at their highest on record, reaching £212,987 by March 2021, rising from £185,484 just twelve months prior. In the previous year (2019), prices remained relatively stable between £182,000 and £187,000. However, immediately following the arrival of the COVID-19 pandemic, prices started to increase as demand for properties in the county grew, and have continued on the same trajectory since, Figure 6.11.<sup>cix</sup>

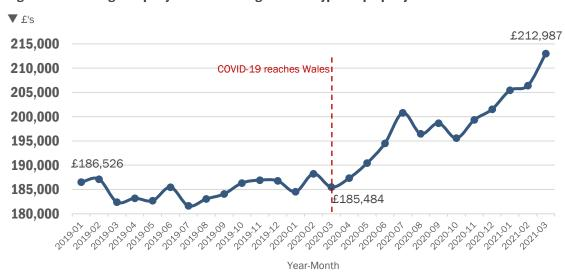


Figure 6.11: Average Property Price in Ceredigion for all types of property

This 'housing boom' looks set to continue as the imbalance of demand versus supply continues to push prices up and place additional pressure on the housing market both locally and nationally.

The extent of the increase in Ceredigion is perhaps better reflected in the yearly percentage change in prices, which shows that in March 2021 property prices in Ceredigion had increased by 14.8% compared to just twelve months earlier. To put this into perspective, this is the highest increase in Ceredigion for a decade.

Whilst these are issues that affect all of us, evidence has long pointed to specific challenges faced by younger people in the local housing market in Ceredigion, and one of the reasons why some look to move away from the area. Since the last census in 2011, the population of Ceredigion has shown a marked decline, particularly in the 16-64 age profile. In short, Ceredigion has experienced outward migration of young people, partly as a result of a decline in public sector jobs, which have always been an important part of the Ceredigion economy, but also in search of career opportunities and higher value jobs.

This view was shared by representatives of the Town and Community Councils. During the stakeholder event, the affordability of housing, particularly for the younger population in Ceredigion was recognised as a key concern.

The 18-24 population, for example, has decreased by 3.7% or 3,198 during this period, and these trends are projected to continue. Of particular note is the 20-29 age group, which is projected to decrease by 21% by the end of the decade, which equates to the loss of 2,595 people. The impact is of course more than just economic, it has longer-term implications for culture, language and the demographics of the Welsh heartlands. <sup>cx</sup>

In January 2020, engagement with younger residents on economic and employment related issues revealed the importance of jobs and housing in the local economy, as both employment opportunities and availability of affordable housing were two of the top three priorities identified, as show in Figure 6.12.<sup>cxi</sup>

Figure 6.12: Younger Persons Economic Survey 2020 - Top Three Priorities

Connectivity
Improved transport links,
public transport and
general connectivity with
the rest of Wales

Employment
Availability of good
quality jobs, variety of
jobs and better paid jobs

Affordable Housing
Availability and
affordability of housing
for young people

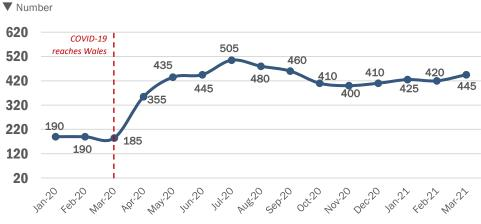
The COVID-19 pandemic and the subsequent lockdowns in Wales have also played their part in the growing need for action in tackling the challenges faced in accessing the housing market. Two of the main themes emerging from the pandemic are the way which young people have been disproportionately impacted, particularly in relation to employment, and the way in which the concerns over housing affordability have been exacerbated.

For example, the increase in demand for properties in Ceredigion since the pandemic began, and the subsequent increase in house prices highlight the struggle many first time buyers face in trying to gain a footing on the housing ladder. Although Wales as a whole is witnessing a housing boom, the growth in the more rural and coastal regions during the pandemic has been profound - Carmarthenshire, Ceredigion, Gwynedd and Anglesey have all witnessed significant growth during this period.

During 2020, Wales also saw the largest increase in first time buyers' deposits across all regions of the United Kingdom at 25%. In cash terms this was an increase of £6,634, although the number of first time buyers in Wales also decreased from 15,890 to 12,190 between 2019 and 2020.<sup>cxii</sup>

Furthermore, the challenges of gaining and maintaining employment as they embark on their careers is equally important, and one that has also been exacerbated by the impact of lockdown in Wales. Younger people under the age of 25 are, for example, two and a half times more likely than those over 25 to have been working in sectors such as hospitality and (non-food) retail that closed entirely as a response to the COVID-19 outbreak. The impact can be seen in the sharp increase in the Claimant Count for people aged 18-24 in Ceredigion, which has been disproportionately larger than the population at large, rising 92% between March 2020 and April 2020 alone, and has risen still further to 141% as at March 2021, see Figure 6.13. (The Claimant Count is the number of people claiming benefit principally for the reason of being unemployed).

Figure 6.13: Claimant Count 18-24 Year Olds
The number of people claiming benefit principally for the reason of being unemployed aged 18-24



Office for National Statistics, Claimant count by sex and age

Recent research by The Prince's Trust and the Learning and Work Institute has warned that young people will increasingly bear the brunt of the unemployment crisis. Call Their study, demonstrates that while some areas of the economy might begin on the road to recovery following the pandemic, young workers are under-represented in

these sectors, and the industries that typically employ young people will be hardest hit in the long-term, singling out hospitality and leisure as examples of this, both central to Ceredigion's economy.

More recently in Ceredigion, there have been growing concerns over the impact of second homes on not only affordability, but also the resulting impact on language and culture if younger people and local people are unable to live in their local area and subsequent move away. These issues sparked a strong response in the Well-being Survey and have brought these issues to fore, even more so than prior to the COVID-19 pandemic. Representatives of the Town and Community Council's also shared this view, highlighting that protecting the Welsh language for future generations needs to be a priority.

The results largely speak for themselves and confirm that housing affordability generally, but particularly for younger people and first time buyers, is rapidly ascending the agenda in Ceredigion. For example, when asked which three things they valued the most in relation to a Prosperous Ceredigion, the majority (61%) of those aged 17-24 identified affordable housing opportunities, over and above a stable income and a living wage. The importance placed on the ability to access and afford decent accommodation was highlighted by the fact that this was noticeably higher than the result for all respondents at 47%. (Figure 6.14)

Affordable housing opportunities

A stable income

A living wage

A good transport network that meets the needs of rural and non-rural areas

A good transport network that meets the needs of rural and non-rural areas

A good transport network that meets the needs of rural and non-rural areas

All respondents

Figure 6.14: Q18. Which three things do you value most in a prosperous community?

When looking ahead to the future *lack of affordable housing* was also identified by those aged 17-24 as being the biggest concern in relation to a Prosperous Ceredigion with 61% also identifying this option. (Figure 6.15)



■ 17-24 year olds

Figure 6.15: Q19. Looking ahead, what concerns you the most about prosperity in the county?

Lack of transport

The longer term impacts on culture and language were also reflected in the results. Amongst the 17-24 age group the majority (64%) identified *house prices being unaffordable for local people* as the most important challenge in relation to a vibrant community and thriving Welsh language in Ceredigion. Amongst respondents off all ages, this

■ All responses

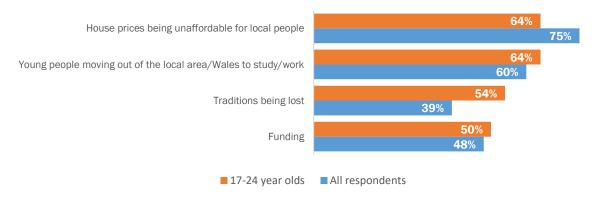
**58**%

**50**%

50%

was even higher at 75% (Figure 6.16). This was jointly the most important issue highlighted, along with young people moving out of the local area/Wales to study/work, both of which are inextricably linked.

Figure 6.16: Q44. Looking ahead, what concerns you the most about your County's vibrant community and thriving Welsh language?



The written comments to the survey provide a greater insight into some of these issues and highlight a variety of angles, some of which highlight the need for additional support for first time buyers, some highlighted the need for more affordable homes, some focused on the need for affordable rental accommodation and others highlighted the concern over second homes and holiday homes in the county. A sample of these comments is shown in Figure 6.17.

Figure 6.17: Sample comments from the Ceredigion Well-being Survey

"Hoffwn fynd i fyw i dy rhatach i'w brynu a'i gadw ond nid oes lleoedd tebyg i'w cael. Mae angen tai fforddiadwy i bobl 50+ yn ogystal a'r ifanc - 'first and last time housing' "	"Some houses in the village have doubled in price in 4 years. Whenever they do come on the market or renters leave, they get turned into holiday homes and AirBnbs."
"If you don't stop people buying up all the property for second homes/holiday lets there will be no need for your plans. Younger people will have nowhere to live and older people can't downsize freeing up houses for younger people/families."	"Provide funding schemes to assist local first time buyers to buy a home in the area - too many homes in Wales are being sold to people from outside the area and that is damaging the language and the communities."
"If we really want to build a fairer society we need to ensure that there are houses available for all e.g. all new developments are £150k+ 2-storeydetached houses. This makes it especially difficult for people from other backgrounds, because normally they can't afford to live in a nice area and are forced to either move away or struggle to survive financially without having time and opportunity to integrate and share their culture."	"We really need affordable rented accommodation particularly for single people."

Housing affordability is a multifaceted issue with a number of causes and effects. The evidence available and The Well-being Survey results confirm that it remains a key driver in the well-being of future generations in Ceredigion, and is recognised across all age groups, but particularly for younger people. The COVID-19 pandemic has brought some of these issues to the fore, and in particular the way in which younger people have been disproportionately affected. This is a regional as well as local issue, although the impacts are particularly acute in Ceredigion. Figure 6.18 summarises the main challenges around housing affordability.

Figure 6.18. Summary of issues affecting housing affordability

Increase in demand for property in Ceredigion

Increase in house prices and rents

Impact of second homes / holiday homes Impact of COVID-19

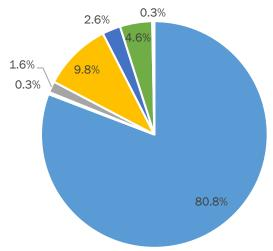
Impact on demographics, language and culture

## **Starting Work**

**Leaving school** is usually followed by attending **Further Education or Higher Education** or by **finding a first job**. Over a third (38%) of 16-19 year olds in Ceredigion are economically active, whilst 62% are economically inactive, which means that they were not working, not seeking work and/or not available to start work.

Figure 6.19 outlines the **destination of school leavers** (Year 13) in Ceredigion in 2020. The majority of school leavers (80.8%) continued in full time education, of this cohort, 6.2% remained in school, 9.8% went to college, 62.8% went to higher education and 2% took a gap year, but intended to study higher education the following year. There were 5 (or 1.6%) who decided to undertake work-based training and 30 school leavers (9.8%) secured employment. Only 2.61% (or 8 school leavers) were known not to be in Education, Training or Employment (NEET), which is the third lowest nationally.

Figure 6.19 Destination of school leavers (Year 13) in Ceredigion - 2020



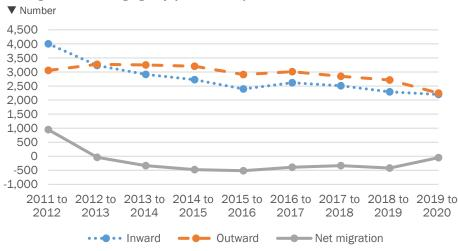
- Continuing in Full Time Education
- Continuing in Part Time Education (Less than 16 hours a week)
- Work Based Training Employment status
- Employed other
- Known not to be in Education, Training or Employment
- No response to survey
- Left the area

Source: Careers Wales (2021)cxv

Ceredigion has long been an **exporter of its younger population** to other parts of the UK in search of an education, career and social opportunities and higher salaries. Although Ceredigion has a net gain of inward migration among the 15-19 year old age group due to Aberystwyth University and UWTSD Lampeter Campus drawing many young people from across the UK to study, this number is exceeded by those leaving in the 20-24 age group. This is largely due to university students moving away after completing their studies or school leavers seeking jobs further afield.

Figure 6.21 below shows migration between Ceredigion and the rest of the UK (internal migration) amongst the 16-24 age group over the last decade. Since 2012-13, outward migration of the younger population has exceeded the number moving into the county, resulting in a **negative net internal migration**.

Figure 6.20: Migration between Ceredigion and the rest of the UK amongst the 16-24 age group (2011-2020)

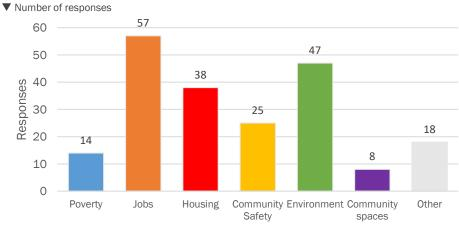


Source: Stats Wales (2021)cxvi

The outward migration of Ceredigion's younger population can be partly explained by the **perceived lack of job opportunities** and **limited number of high paid jobs** within the county. Ceredigion's economy relies heavily on the public sector, however, jobs have decreased in recent years due to service and funding cuts. Similarly, there are limited opportunities in vocational and career choices such as engineering or manufacturing, financial and other high-value services. As reflected in the 2021 Future Trends Report, job creation has occurred unevenly across local authority areas in Wales, with Ceredigion experiencing the second largest decrease in job creation between 2001 and 2008.

Concerns about securing jobs within Ceredigion was highlighted by school pupils in our School Survey. Jobs came out as the top concern when school children were asked – 'What are your biggest concerns about your local area as you grow up?' 57 pupils (or 28%) selecting this option, see Figure 6.21 below.

Figure 6.21: School Survey responses to the question – 'What are your biggest concerns about your local area as you grow up?'



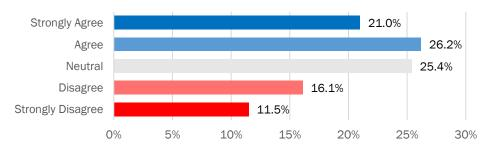
Source: School Survey (2021)

Ceredigion has a **highly qualified workforce**, 51.6% of residents (18-64 year olds) have a NQF level 4 or above (equivalent to the first year of a Bachelor's degree programme), resulting in its workforce being the second most

qualified in Wales, after the Vale of Glamorgan<sup>cxvii</sup>. However, Ceredigion's labour market suffers a **skills miss-match** (such as, over- or under qualification, skill gap or skill shortages). Engagement with the Enterprise and Innovation PSB Project Group (which includes representatives of Ceredigion's private sector), highlighted that one of the key issues is the absence of skilled workers in certain sectors, such as the Hospitality Sector which is experiencing a significant shortage of skills and labour in the county.

According to our School Survey, just under half of respondents (47.2%) felt that they could secure a job that they wanted in their local area, a quarter were unsure (25.4%), and just over a quarter (27.6%) felt that they couldn't (see Figure 6.22). Analysing this data further highlights that those who completed the survey in Welsh were more optimistic about securing a desired job in their local area than those who completed the survey in English. This could due to a number of reasons, for example, the ability to speak Welsh provides a greater advantage to secure certain jobs in Ceredigion, particularly within the public sector.

Figure 6.22: School Survey responses to the statement- 'I can do the type of job I want in my local area'



Source: School Survey (2021)

According to HESA, the **average starting salary for graduates** working in the UK is £24,217, which is higher than the average starting salary in Wales (£22,270)<sup>cxviii</sup>. Although there is limited data on the average starting salary for graduates in Ceredigion, it is expected to be lower. As over half of Aberystwyth University graduates in 2018/19 were earning less than £21,000 a year, with 10% earning less than £15,000 annually<sup>cxix</sup>. In addition Ceredigion workers tend to earn on average significantly less per week than the Welsh and UK average (£504.4 compared to £541.7 and £587.1)<sup>cxx</sup>. The lack of higher paid jobs in the county, particularly for young graduates is one of the causes identified for the out-migration to other parts of the UK with better paid jobs.

Ensuring that the younger population and future generations of Ceredigion have a good start in adult life is vital. We want Ceredigion to be an attractive place that is full of opportunities for young people to stay and develop a career. The Ceredigion Economic Strategy (2020-35)<sup>cxxi</sup>, outlines the steps we must take in order to do so, such as, raising awareness of the range of rewarding career pathways available in Ceredigion, to working with partners to ensure that our enterprises know they can access a pool of people with the right skills to enable growth. Further work needs to be done to overcome the mismatch between jobs and skills in the county, in sectors where there may be a skills gap or skills shortage. We also need to ensure that people's need for housing, connectivity and social opportunities are met.

It is essential that the voices of young people are heard in Ceredigion, and providing the opportunity for this to happen will be essential in delivering the seven national well-being goals and creating the Ceredigion we want now and in the future.

# Summary of themes: Youth



Ceredigion has long been an **exporter of its younger population** to other parts of the UK in search of education, career and social opportunities and higher salaries. The impact is more than just economic - it has longer-term implications for culture, language and the demographics of the Welsh heartlands.

Younger people in Ceredigion identify **connectivity**, **employment opportunities** and **affordability of housing** as key to making a difference to their future.

The **student population** is integral to the county's economy, but the number of students has been decreasing since 2014/15.

The rate of **under 18 conceptions** per 1,000 females in Ceredigion is much lower than the national average, and has been gradually declining since 2014.

Continuing to upgrade **digital infrastructure** facilities and investment in **public transport** will enable young people to stay connected and improve well-being.

It is essential that younger people can **access mental health support** and the COVID-19 pandemic has likely exacerbated many mental health issues in young people.

**Environmental awareness** and concerns over protecting the environment continues to grow amongst our younger population. Young people were most concerned about fly-tipping and the loss of green spaces.

The top three things that young people wanted to be put in place to **improve the environment**, was for recycling to be made easier, better routes connecting towns/villages and affordable transport.

Despite the low crime figures in Ceredigion, **feeling safe** features prominently in The Well-being Survey and stakeholder events. When considering the future, younger people were most concerned by Prejudice and Community resources being closed down.

While there have been concerns that the **Welsh language** is being spoken less outside of educational settings in general daily life, our survey results indicate a **strong connection** to Welsh **language and culture** amongst younger people, and an equally strong desire to actively maintain that for future generations.

**Housing affordability** remains a key driver in the well-being of future generations in Ceredigion.

The COVID-19 pandemic has highlighted the way in which younger people have been **disproportionately affected**.

The mismatch between **jobs and skills** in the county, in sectors where there may be a skills gap or skills shortage will be a key challenge for the local economy.



# **Adulthood**

In this chapter: Being an Adult, Part of a Community, Close to Nature, Home and Family, Caring and Responsibilities, Health for the Future, Job, Career and The Economy, Workplace Well-being, Core Infrastructure

## 7.1 Being an Adult

## **Nurturing Creativity**

To lead fulfilling adult lives, it is important to retain the creativity and imagination that we developed in our childhood, which can be aided through **participating in cultural life**. Culture in this context includes the arts, heritage and the historic environment, including museums, libraries and the media. Culture enriches our lives - adults who participate in cultural life tend to have better physical and mental health, higher self-efficacy and higher life satisfaction<sup>cxxii</sup>. The Welsh Government recognises the importance and value of culture through the inclusion of a National Well-being Goal; 'that promotes and protects culture, heritage and the Welsh language, and which encourages people to participate in the arts, and sports and recreation'.

Ceredigion is considered a **centre of Welsh culture**, rich in art, music, food, Welsh language, 19<sup>th</sup> century buildings and more recently film and TV. The county has a strong network of arts organisations and facilities, such as, the regionally important Aberystwyth Arts Centre, Cardigan's Theatr Mwldan, the National Library of Wales and the Arad Goch centre. It is therefore, surprising that the **number of people attending or participating in arts, culture or heritage activities is declining** in Ceredigion.

During 2017-18, 76% of people in Ceredigion attended or participated in arts, culture or heritage activities at least three times a year, this declined to 66% during 2019-20, which is below the national average (70%) (See Figure 7.1). This decline is also a regional and national trend. The reduction in attendance and participation rates could be attributed to the reduced levels of funding to the Art's Council for Wales, which was £2.503m in 2018-19, 6.6% less than the previous year. It could also be linked to the competing demands of new technologies.

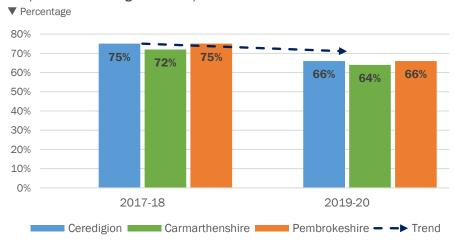


Figure 7.1: The number of people attending or participating in arts, culture or heritage activities, 2017-2020

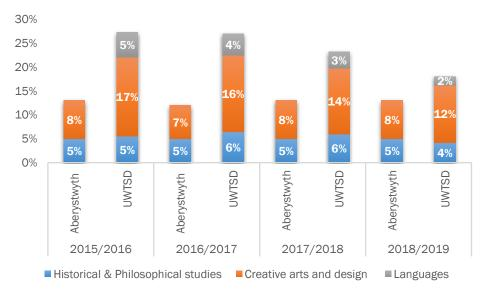
Source: Stats Wales, National Survey for Wales (2021)

Moving forward, we will need to keep a close eye on these trends, particularly as participation/attendance in arts, cultural or heritage activities is one of the National Indicators which measures progress towards the achievement of the National Well-being Goals.

Conversely, the **Ceredigion Museum in Aberystwyth** saw a significant increase in visitor figures from approximately 25,000 per year prior to 2017, to over 70,000 per year thereafter, a significant increase of 56%<sup>cxxiii</sup>. This is likely due to the £1.3 million Heritage Lottery Fund redevelopment project that the Museum benefited from, resulting in a shop, a café and an extensive community engagement programme. Unfortunately, the COVID-19 pandemic halted this encouraging trend as the Museum had to shut its doors from March 2020 to August 2021. Although the museum has now re-opened, it is likely that the visitor numbers will be significantly down this year as social distancing measures have imposed a restriction on visitor numbers.

The University of Wales Trinity St David (UWTSD) has experienced a **reduction in the number of students enrolling in humanities and arts courses** since 2015 (Lampeter, Carmarthen and Swansea Campuses). However, enrolment in these subjects for Aberystwyth University students have remained stable (Figure 7.2). The largest reduction in student enrolment in UWTSD humanities courses was in the languages courses, declining by 61%, from 520 in 2015/16 to 200 in 2018/19<sup>cxxiv</sup>. However, it is difficult to ascertain whether the decline was experienced in the Lampeter Campus.

Figure 7.2: Percentage of student enrolment in arts and humanities subjects for Aberystwyth University and University of Wales Trinity Saint David (UWTSD), 2015-2019



Source: Higher Education Statistics Agency (HESA)

The impact of the pandemic on the arts is clearly very serious. The suspension of live performances and public cultural activity has caused a shock to the society's sense of well-being, as well as the economy. In July 2020, the Welsh Government announced £53 million for a COVID-19 **Cultural Recovery fund** and £2.5 million was reserved by the Arts Council for Wales. £1.3 million of that was allocated to organisations and individuals within Ceredigion.

It is expected that the 2020-2021 participation and attendance figures will demonstrate an even sharper decline as the sudden onset of the global pandemic saw the suspension of the arts and cultural sector overnight. Moving forward, we will need to keep a close eye on these trends, particularly as participation/attendance in arts, cultural or heritage activities is one of the National Indicators which measures progress towards the achievement of the National Well-being Goals. To prevent this trend from unfolding we will need to address the potential drivers of participation and attendance decline. For example, greater use of digital technologies and approaches for arts and culture content could be used to attract new audiences and enable a different type of engagement (as demonstrated in the case study below).


However, local arts organisations and facilities in Ceredigion have used alternative and innovative methods to continue their service and provide support in a creative manner. The Libraries across Ceredigion offered a click and collect service and have recently opened for appointment services, whilst the staff in the Ceredigion Museum (Aberystwyth) utilised projects to stay engaged with local people during the lockdowns (refer to the case study below).



#### Ceredigion Museum – Adapting to the COVID-19 pandemic

The Ceredigion Museum's project 'Human Threads', helped members of the community to record and share their experiences of the pandemic by contributing to a patchwork and digital quilt. The Human Thread's project facilitator worked with the hard-to-reach groups, such as Syrian refugee groups and members of the Asian and Black communities, to ensure that the quilt represented the various communities of Ceredigion. The Interim Evaluation Report highlighted that the Human Threads exhibition had a positive effect on people's well-being, increasing the well-being of visitors by approximately 12% and 27% for those engaging in the workshops. Figure 7.3 below displays a patchwork created by a participant for the Human Threads Exhibition. The patchwork highlights concerns about the pandemic, requesting locals and visitors to 'stay home' for the sustainability and safety of the Local Health Board.

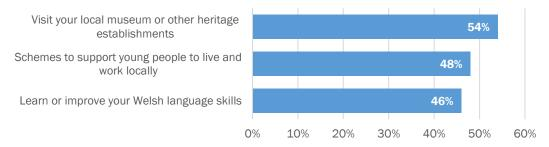
Figure 7.3: A patchwork created by one of the participants as part of the quilt in the new "Human Threads" exhibition at Ceredigion Museum



Source: Ceredigion Museum

Despite the decline in visitor numbers, there is much evidence to demonstrate that **people value the role that arts and culture** plays in their lives. For example, in our Well-being Survey, 54% of respondents said that they would consider visiting their local museum or other heritage establishments to help achieve a vibrant culture and thriving Welsh language in Ceredigion, higher than any other response (Figure 7.4).

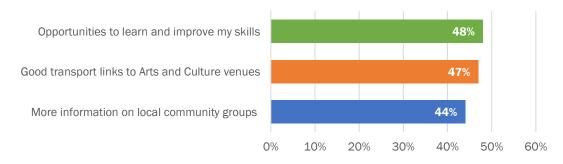
Figure 7.4: Top 3 actions respondents would take to achieve a vibrant community with a thriving Welsh language



Source: Ceredigion PSB, Regional Well-being Survey (2021)

When asked what type of support would need to be put in place to enhance culture and achieve vibrant communities within Ceredigion, opportunities to learn and improve my (Welsh) skills was the most selected response, whilst nearly half of the respondents (47%) selected good transport links to Arts and Culture venues (Figure 7.5a). Inadequate public transport within the county has been identified as a considerable challenge for residents, particularly those who cannot drive or don't own a car, and for individuals who live in the more rural settlements (refer to 4.2 Well Connected Communities).

Figure 7.5a: Top 3 types of support needed to enable vibrant communities in Ceredigion



Source: Ceredigion PSB, Regional Well-being Survey (2021)

The return of the **National Eisteddfod**, originally due to take place in Tregaron in 2020 but pushed back to 2022 due to the pandemic, will play an integral role in re-establishing the arts and culture sector in Ceredigion post-pandemic. It is hoped that the Eisteddfod will bring about greater participation and involvement, which is key to meeting the National Well-being Goal: **'A Wales of Vibrant Culture & Thriving Welsh Language'**, and will leave a lasting legacy for our communities for years to come.

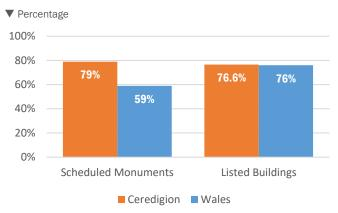
Ceredigion is home to the **National Library of Wales** which is one of six legal deposit libraries in the UK. (A legal deposit library means that by law a copy of every UK print publication must be given to the Library by its publishers). Legal deposit libraries also cover digital and online publications, and provides a national archive of the UK's print and non-print published materials.

The library plays a central role in ensuring culture and heritage is accessible to all and enable people locally and across Wales to learn, research and enjoy. There are a number of services offered within the library which include reading rooms, exhibitions and events. The National Library is of great cultural significance to Ceredigion and provides its residents with excellent opportunities to take part in arts, culture and heritage activities throughout the year.

There are 267 **scheduled monuments** of national importance and 1,946 **listed buildings** of special or architectural interest in Ceredigion. These structures represent the physical embodiment of the county's distinct and rich cultural history, and provide many opportunities to participate in cultural activities. Condition assessment surveys are carried

out on a rolling programme, and show that 79% of scheduled monuments in Ceredigion inspected to date in the current survey cycle beginning in 2011 are in stable or improved condition, much higher than the national indicator score for Wales of 59%. However, the percentage of listed buildings in a stable or improving condition is currently 76.6%, in line with the national figure of 76% (Figure 7.5b). CXXXV

Figure 7.5b: National Well-being Indictor 40 -Percentage of designated historic environment assets that are in stable or improved conditions



# 7.2 Part of Community

## **Community Cohesion**

**Cohesive and connected communities** are an important part of people's individual well-being, as such, the Welsh Government have dedicated one of their National Well-being Goals to achieving 'attractive, safe, viable and well connected' communities.

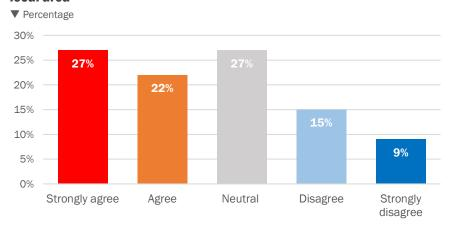
Research by the World Health Organisation indicated that lack of agency, trust, belonging and insecure neighbourhoods explain 19% of the gap in poor health between the top and bottom averages for people in Europe<sup>cxxvi</sup>.

The National Survey of Wales includes three national indicators that relate to community cohesion. According to these indicators, community cohesion in Ceredigion has improved in some areas since 2016-17, (such as, feelings of belonging to the local area; people getting on well from different backgrounds; and people in their local area treating people with respect), and has remained unchanged in others (such as, satisfaction with their local area), and deteriorated in other aspects (such as, feeling safe in their local area after dark).

Ceredigion residents are the **most satisfied with their local area as a place to live**, according to the National Survey for Wales. During 2020-21, 95% of adults were satisfied with their local area as a place to live, which is significantly above the national average (87%). This percentage has remained unchanged since 2016-17 when the questions were first introduced. The high level of satisfaction with the local area is particularly encouraging as it is one of the Welsh Governments National Indicators, and therefore, will have a positive impact on four of the National Well-being Goals (A Resilient Wales, A Healthier Wales, A Wales of Cohesive Communities and A Globally Responsible Wales). However, further data is required to understand if there is a difference between satisfaction with the local community areas and different age groups.

According to The School's Survey, 49% strongly agreed/agreed, 27% were neutral and 24% strongly disagreed/disagreed with the statement 'I want to stay living in my local area'. See Figure 7.6 below for a breakdown of responses.

Figure 7.6: School Survey breakdown of responses according to the statement – 'I want to stay living in my local area'



Source: School Survey (2021)

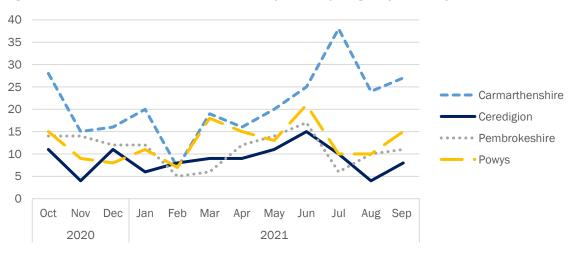
The National Survey of Wales reported that 74% of Ceredigion respondents agreed with the three statements that: they belong to their local area; people in the area from different backgrounds get on well together; and people in their local area treat people with respect (compared to 67% in 2016-17). This the sixth highest percentage out of the 22 local authority areas and is above the national average (70%). This positive trend was also experienced on a national scale and may be linked to the renewed sense of community and togetherness emerging from the COVID-19 Pandemic. Encouraging progress has been made on this National Indicator on both a local and national scale, which will have positively contributed to a number of the Well-being Goals

After dark, 84% **felt safe in the local area: when at home, walking, on public transport, and in their car** (compared to 91% in 2016-17). Although, people in Ceredigion are feeling less safe after dark since 2016-17, residents feel the third safest in Wales under all four situations, slightly behind Bridgend residents (89%) and Gwynedd residents (88%). Over a quarter of our Well-being Survey respondents (29% or 113 respondents) were concerned about *people feeling unsafe and afraid of crime* in the future, however this was the third least selected option.

The COVID-19 pandemic and the nationwide lockdowns have raised concerns over the numbers of scams taking place, particularly as some people have been isolating and feeling more vulnerable. Although quantifying the prevalence of scams is difficult, there is anecdotal evidence that the numbers of scams have increased during this period, and as a result an awareness campaign has been launched to remind residents to be vigilant and signposting to resources by the National Trading Standards Scams Team. CXXXVIII

Evidence from Victim Support indicates that the **number of hate crime incidents** in Ceredigion have remained relatively stable since October 2020 (Figure 7.7). The number of incidents ranged from 4-15 per month, peaking in June 2021. This slight increase was also experienced regionally and may have been driven by the relaxation of COVID-19 restrictions.

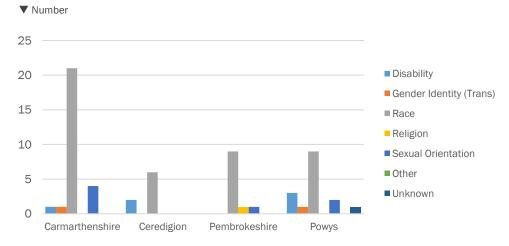
Figure 7.7: Hate crime incidents across the Dyfed-Powys region (2020-21)



Source: Victim Support (2021)

Data on the number of hate crime incidents for September 2021 highlight that racial incidents are still very common across the Dyfed-Powys region (see Figure 7.8). Out of the 8 hate crime incidents in Ceredigion during September 2021, 6 were related to race, whilst 2 were related to disability. Although, the number of incidents seem low, one incident is one too many. These findings indicate that hate is dividing us in parts of Ceredigion and creating distrust in our communities.

Figure 7.8: Hate Crimes by type across the Dyfed-Powys region (September 2021)



Source: Victim Support (2021)

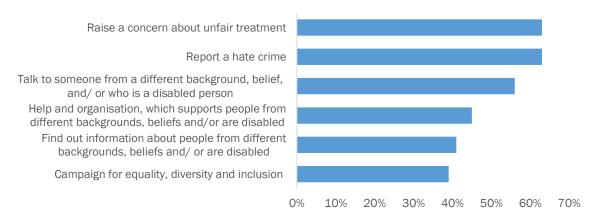
On a national scale, Victim Support saw an increase of 11% in the number of people seeking support after experiencing a hate crime during 2020-21, compared to the previous year crime. The overwhelming majority of the charity's hate crime cases were race and nationality related (71%), which increased by 8% compared to the previous year.

This increase and high prevalence of race and nationality hate crime incidents on a national and local scale can be linked to the UK's referendum vote to leave the European Union and the COVID-19 pandemic. The nation is divided on their views on the impact of immigration on their local areas. Research by Hope not Hate Wales indicate that 57% of Welsh residents say the arrival of immigrants has changed their local community for the better, whilst 43% think it has changed things for the worse<sup>cxxix</sup>. Hope not Hate have found that the economic challenges and deepening inequality exacerbated by the pandemic, is feeding frustrations and resentments in Wales<sup>cxxx</sup>.

The Well-being Survey asked respondents what they'd consider doing to help **make things fairer for everyone in their community**, the top three options selected were – 'raise a concern about unfair treatment' (63% or 238 respondents) 'report a hate crime' (63% or 236 respondents) and 'talk to someone from a different background,

belief, and/or who is a disabled person' (56% or 212 respondents). The figures indicate that the majority of respondents wanted to actively make things more equal in their community (see Figure 7.7 below).

Figure 7.7: What would you consider doing to help make things fairer for everyone in your community?



Source: Regional Well-being Survey (2021)

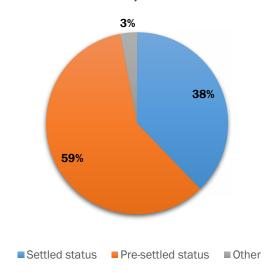
To support residents in doing so, 56% (or 206 respondents) said that they needed support in 'being confident that raising concerns of unfair treatment/ reporting a hate crime would not have negative consequences for me or my family', 55% (or 200 respondents) required the 'availability of accurate information', whilst 45.8% (or 167 respondents) stated that they would need support on 'how to go about raising concerns about unfair treatment/report a hate crime'.

These figures indicate that there is a clear need for a greater awareness of hate crime and more information on the reporting process to the police, online reporting facility or local organisation in Ceredigion, as 70% of the respondents that said they would report a hate crime but needed more information on how to do so. The PSB is committed to preventing hate crime in Ceredigion, as such PSB organisations are working closely with Dyfed-Powys Police and Victim Support to pro-actively prevent hate offences.

EU nationals are hugely important to Ceredigion and its communities. It is estimated that at least 2,000 European Union citizens reside in Ceredigion (4% of its population), which makes it the fourth highest ranked county in Wales. Over the last few years PSB member organisations have been raising awareness of the **EU Settlement Scheme** (**EUSS**) amongst Ceredigion's EU citizen population. Failing to register or not being accepted by the scheme would be life changing for those affected, their families and also on their established relationships within the community.

A total of 2,380 applications were made in Ceredigion, 900 were provided 'settled' status, 1,410 pre-settled' status, whilst 70 were given 'other' status (includes refused, withdrawn, and void or invalid applications) (see Figure 7.8 below)<sup>cxxxi</sup>.

Figure 7.8: Percentage of 'settled', 'pre-settled' and 'other' status provided to EU Settlement Scheme applications in Ceredigion (August 2018-March 2021)



Source: UK Government (2021)

The figures indicate that the EUSS was a great success in Ceredigion. However, it is likely that this process was extremely stressful for those involved, particularly those who lacked digital skills as the scheme was delivered online. Third sector organisations (such as CAVO) and public bodies (such as, Ceredigion County Council and Aberystwyth University) offered support for these groups by providing face-to-face appointments and holding information sessions for those that required further information or were struggling to complete the process online.

The Welsh Government is aiming towards becoming the world's first **Nation of Sanctuary**, to ensure that refugees and asylum seekers are welcomed and supported to settle into communities across Wales. Ceredigion has been successful in hosting refugee's from Syria for over 5 years, with 74 Syrian families settling in the county. There has been a number of refugee led events in Ceredigion which have had a positive impact on community integration. For example, The Syrian Dinner Project (organised by the Red Cross and Syrian Women who had an interest in catering) was very well received by the Aberystwyth community, which resulted in the project developing into a social enterprise. A takeaway service was set up during the COVID-19 pandemic and meals were donated to Aberystwyth's Bronglais Hospital to thank the NHS during the outbreak. Ceredigion County Council has also signed up to the Home Office scheme to resettle 'locally employed' Afghans who worked for the UK.



#### Syrian Refugees re-settled in Ceredigion

The Local Authority and the Community Sponsorship schemes run by community groups - Croseo Teifi and Aberaid, have enabled 74 refugees from war-torn Syria to settle in Ceredigion under the Home Office Vulnerable Persons Resettlement Scheme. Ceredigion County Council pledged to resettle 50 individuals to Ceredigion between 2015 and 2020, and have succeeded in surpassing the target. Some of these individuals have now moved on to other areas within the UK and 66 are currently living in the county.

The percentage of people who feel able to influence decisions affecting their local area is one of the Welsh Government National Indicators. The latest data (2018-19) indicates that Ceredigion is performing poorly on this indicator during with a low proportion of residents (18%) feeling that they can influence decisions affecting their

local area. Residents also feel less able to influence decisions than they did two years previously (2016-17), a 4% point decline. The 2020-21 data is not yet available for Ceredigion, however, the latest data for Wales highlights a significant increase in the proportion of people able to influence decisions since 2016-17 as highlighted in the Wellbeing of Wales Report 2021. Ceredigion it will have a damaging impact on our contribution to achieving A Healthier Wales, A Wales of Cohesive Communities and A Globally Responsible Wales is hindered.

The Well-being Survey indicates that this is likely, as just under one third of respondents (32% or 124 respondents) selected 'having opportunities to influence local decisions' as an asset in their community, which was the least selected asset. This highlights that a significant proportion of respondents do not feel that they can influence local decisions in their area. This could be linked to the COVID-19 Pandemic and its impact on governance, as decision-makers have had to act quickly and make difficult decisions in order to protect the health and well-being of the population. These figures highlight that more needs to be done to work co-productively with citizens and communities to ensure that their voices are being heard. Co-production Network for Wales are currently working with three PSB clusters to implement co-production and involvement into their engagement, key lessons learned will be shared so that we can embed these principles into our processes and practices. Furthermore, our new engagement platform 'Have Your Say Ceredigion' will enable residents to talk openly on key points, through utilising polls, ideas and stories.

#### **Well-connected Communities**

**Social connectedness** is a key driver of well-being outcomes. Socially, well-connected and resilient people and communities are happier and healthier, and are better at positively shaping their lives. Achieving well-connected communities is growing in importance, the Welsh Government launched their first strategy; 'Connected Communities' in 2020, for tackling loneliness and social isolation and building stronger social connection.

This is particularly important in rural areas like Ceredigion, as structural barriers may limit connectedness which could result in perceived loneliness and social isolation. Sparsely populated communities, public transport availability, digital connectivity and long distances to access services are some of the rural-specific barriers that challenge the development of a well-connected Ceredigion.

High quality **road networks** are key to enabling well-connected communities, they provide access to services, employment, training and recreation. Ceredigion has one of the largest accumulative road lengths in Wales at 2,265km in total. Around 51.5% of roads in Ceredigion are B and C roads (1,167km), which are classed as 'minor roads'. The county does not have a motorway, the closest is the M4 in Carmarthenshire, approximately 64.2km from the centre of Ceredigion. The percentage of A and B roads classed to be in 'poor condition' has increased slightly over the last three years. Whilst the percentage of C roads in 'poor condition' has improved slightly (19.4% in 2016-17 to 17.3% in 2018-19), however, this is still not meeting the national target - 12% of roads in poor condition.

CXXXIIII. The composition and condition of Ceredigion's road structure leads to increased travel distances and times, which results in the average person spending a higher proportion of their income on fuel.

**Public transport** plays a central role in supporting local economies, improving the health and well-being of communities and protecting the environment. Recently, an £8 million train station opened in Bow Street, aimed at increasing the connectivity for the communities in north Ceredigion. It is hoped that the addition will open up new employment and education opportunities for local residents in the area. However, the county lacks a train network linking the north to the south of the county, which places the bus service as the main mode of public transport. The bus industry has been in decline since 2009. Public funding cuts and more recently HGV driver shortages, due to post-Brexit migration rules and COVID-19, has led to shrinking transport networks and bus cuts. These changes will have disproportionally affected the minority groups, such as those on low incomes, and those unable to drive, such as the young and elderly.

According to Sustrans Cymru, between 30%-40% of Ceredigion residents experienced **transport poverty** in 2016<sup>cxxxiv</sup>, meaning over a third of people were unable to make the journeys that they need. This is likely a result of the inadequate and infrequent nature of public transport in Ceredigion, leading to a reliance on the private car, which for some is not practical or financially viable. However, the 'Levelling Up Fund' has promised to invest £4.8 million in

high-value local infrastructure to the area's most at need across the UK<sup>cxxxv</sup>. This investment is crucial for the long-term sustainability of the public transportation system in Ceredigion, particularly if we are to meet the needs of a diverse population and reduce the reliance on the private car.

Ceredigion residents travel further to **access services** and employment than the average person in Wales. According to the Welsh Index of Multiple Deprivation (WIMD), access to services in Ceredigion is ranked the second worst in Wales, with 50% of its small areas in the most deprived 10% of Wales. Without access to a car, the long travelling times on public transport can make certain services inaccessible. In some cases, the return journey takes six times longer on a public bus than it would using a private car in Ceredigion. The journey times are significantly longer for those residing in the more rural settlements, such as, Beulah, Troed-Yr-Aur & Llandysul with an average return time of just under 2.5 hours to a sports centre and Rheidol, Ystwyth & Caron with an average return time of over 2 hours to a public library (refer to Figure 7.9 and 7.10). The above figures indicate that the significant percentage of people living in Ceredigion without access to a car (18.4% in 2011), can be a real disadvantage. The situation is exacerbated when difficulty accessing physical services is experienced in conjunction with digital exclusion (refer to the next section).

Figure 7.9: Average public and private return time to ports facility from Beulah, Troed-Yr-Aur & Llandysul

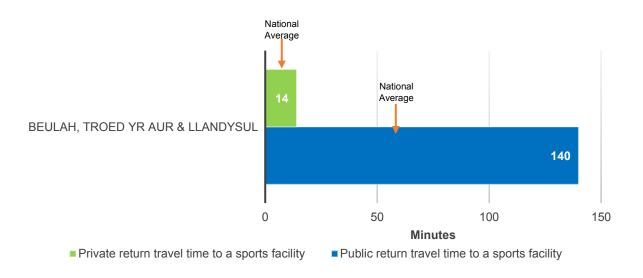
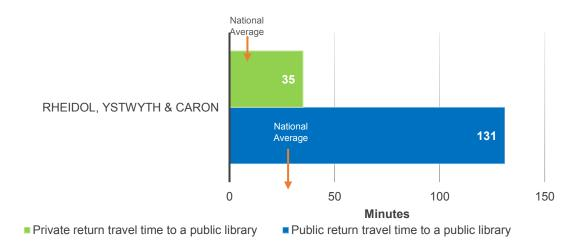


Figure 7.10: Average public and private return travel time to a public library in Ystwyth, Caron & Rheidol



Having access to the internet and mobile phone networks is becoming more of a necessity. Currently, there is a growing social and economic gap between those who are connected and those who are not, known as the 'digitally

excluded'cxxxvii. Ofcom's 2019 Connected Nations Wales Report, found a stark contrast between access to different broadband speeds in Ceredigion. Clustered around the main town towns, in particularly Aberystwyth, the availability of Full Fibre Broadband, the fastest and most reliable broadband technology, is 20% which is much higher than the West Wales region (8.8%) and the Wales average (7.5%).

However, the inconsistency of coverage across the county, particularly in more rural areas is where there are concerns. For example, Ceredigion has the second highest proportion of premises in Wales unable to access internet speeds of 10Mbit/s or more at 12%, which equates to 4,500 premises (refer to Figure 7.11) cxxxviii. The necessity of improving digital connectivity was highlighted during the COVID-19 pandemic, when Ceredigion's residents reported that communication over the internet was vital during COVID-19 and will likely continue to be vital in the future cxxxiix. Figure 7.11 highlights that poor access to broadband is a regional issue, with four mid and west Wales's constituencies each having double percentages of premises without access to basic internet speeds.

▼ Number 6,000 5,000 14% 12% 4,000 **12**% **12**% 3,000 6% 2,000 6% 1,000 4% Cameter West and South. Brecon and Radnorshire Camather Last and Dinghu Presell Perhardkeshire Durfor Mericonnied Montgonershire Chrid West ADECOLMA ■ All premises unable to access services of 10 mbit/s or more

Figure 7.11: National Assembly for Wales's constituencies with the highest percentage of premises unable to access services of 10Mbit/s or more

Source: OfCom (2019) Connected Nations 2019 Wales Report

Older people, disabled people, low income households and households residing in rural settlements are **disproportionately affected by digital exclusion**. According to reports, older people are disproportionately represented among those who do not have internet access, which is particularly concerning as they make up 25.4% of Ceredigion's population. In addition, it is far more likely for the 65+ population and disabled population struggle in mastering basic digital skills<sup>cxl</sup>. Access to broadband and mobile phone network is also impacted by location (refer to Figure 7.12 and 7.13). Figure 7.12 highlights the clustering of Ultrafast (300Mbit/s) and Superfast broadband (30mbit/s) around the main towns, whilst the more rural communities, such as, large parts of Ystwyth, Caron & Rheidol and south Lampeter & Llanfihangel Ystrad have speeds of up to 10Mbit/s, or no broadband access at all. Within these communities, approximately 1,000 properties are unable to receive a broadband service of any kind<sup>cxli</sup>, making them the worst hit in Wales. The situation is worsened when 'not-spots' or 'partial not-spots' (not being able to receive mobile coverage) exist in these remote communities (see Figure 7.13).

Figure 7.12: Availability of Broadband across Ceredigion



Figure 7.13: EE 4G Outside Voice Mobile Coverage across Ceredigion



Ceredigion has been identified as **an area requiring assistance** in receiving better broadband speeds. The Broadband Upgrade Fund is one example of a pilot campaign which provides opportunities for businesses and residents to solve connectivity issues by receiving small grants. Furthermore, the Mobile Network Operators have proposed through the 'Shared Rural Network Programme', to collectively increase 4G mobile network coverage throughout the UK to 95% by the end of 2025<sup>cxlii</sup>.

Economically, research carried out on behalf of Ofcom confirmed the positive relationship between broadband investment and economic growth – their study over a fifteen year period up to 2016 showed how broadband adoption led to a 0.37% increase in GDP per annum or 5.5% over the period of the study. cxliii

Looking ahead, it is expected that the variety of support and funding schemes available to residents will further improve the county's digital connectivity. In addition, it is anticipated that the pandemic will accelerate digital

transformation over the longer-term, due to a new reliance on digital infrastructure and connectivity. Digital infrastructure will need to support and adapt to the new ways of working for example, delivering medical consultations virtually. However, even if Ceredigion experiences an improvement in broadband and mobile network access, for some communities the digital divide will still remain. Poverty, poor digital literacy, and lack of opportunity may constrain take up.

To achieve the National Well-being Goals: 'A Wales of Cohesive Communities,' 'A Healthier Wales' and 'A More Equal Wales,' further work is required to connect local residents to opportunities in Ceredigion, particularly the groups who are disproportionately affected by the structural barriers that limit connectedness.

#### **Thriving Welsh Linguistic Community**

The Welsh language is seen as the bedrock of Ceredigion's **sense of community**. The Well-being Survey respondents ranked the ability to use the Welsh language as the second most valuable asset in relation to the county's culture and language. According to the 2011 Census, the percentage of people aged 3 and over who spoke Welsh in Ceredigion was 47% (compared to 19% nationally), the third highest amongst Welsh Local Authorities.

The ability to speak Welsh is associated with higher subjective well-being, therefore it is unsurprising that it is one of the National Indicators that measures the progress of Wales towards the Well-being Goals. Research shows that there is a direct link between using the Welsh language and higher life satisfaction, strong sense of identity and feelings of belonging<sup>cxliv</sup>. For example, this is reflected in the high proportion of Ceredigion residents that are satisfied with their local area as a place to live (94%), which is the highest in Wales<sup>cxlv</sup>.

The **level of Welsh language skills** differs geographically within the county as different social factors come into play. The more rural settlements, such as, Tregaron (situated in Rheidol, Ystwyth and Caron Community Area) tend to have a higher proportion of residents that can speak, read and write Welsh (56%), than the more urban areas, such as Aberystwyth Penglais (situated in Aberystwyth North Community Area) at 18% <sup>cxlvi</sup>. This can be attributed to the large proportion of students that reside in Aberystwyth (approximately 39% of Aberystwyth's population), who may be attending the University from elsewhere in the UK or from overseas. Table 7.1 below highlights the difference in Welsh skills by Community Area in Ceredigion.

Table 7.1: Percentage of residents with Welsh skills and without Welsh skills in 2011 by Community Area in Ceredigion

Community Area	Can speak Welsh	Can speak, read and write Welsh	No Welsh skills
Borth & Bont-Goch	50.8%	41.5%	37.2%
Aberystwyth North	27.4%	24.1%	63.3%
Aberystwyth South	32.9%	25.9%	51.6%
Aberaeron & Llanrhystud	55.1%	45.2%	35.3%
New Quay & Penbryn	48.6%	39.6%	41.4%
Lampeter & Llanfihangel Ystrad	52.4%	43.2%	39.6%
Cardigan & Aberporth	52.0%	39.7%	36.0%
Beulah, Troed-yr-Aur & Llandysul	54.6%	45.9%	36.9%
Rheidol, Ystwyth & Caron	54.7%	45.8%	35.2%
Ceredigion Total	47%	38.8%	42.2%

Source: Stats Wales, Census 2011

Welsh language skills also vary between age groups. Younger people are more likely to speak Welsh, compared to older people in Ceredigion<sup>cxlvii</sup>. This is likely a consequence of the use of Welsh in schools, as some may use the language less frequently after leaving the Welsh-medium education system.

By looking at census data from 2001 and 2011, the percentage of 3-15 year olds in Ceredigion has increased from 77.2% in 2001, to 78.4% in 2011, an increase of 1.2 percentage points (refer to Table 7.2). This demonstrates that the

Welsh-medium education system in Ceredigion is effective in increasing the use of Welsh language for primary and secondary school children in the county.

Table 7.2: Number and percentage of Welsh speakers in Ceredigion by age group, 2001 and 2011 Census

	3-15 yrs	16-64 yrs	65+	All over 3 yrs
Able to speak Welsh 2001	8,232 <b>(77.2%)</b>	22,195 <b>(45.9%)</b>	13,868 <b>(54.0%)</b>	37,918 <b>(52.0%)</b>
Census	(77.270)	(13.370)	(34.070)	(32.070)
Able to speak welsh 2011	7,175 <b>(78.4%)</b>	20,503 <b>(41.9%)</b>	7,286 <b>(46.4%)</b>	34,964 <b>(47.3%)</b>
Census				

Source: Stats Wales, 2001 and 2011 Census

At the time of the last census in 2011, **the proportion of Welsh speakers** in Ceredigion fell under 50% for the first time in its history. The 2001 Census reported that 52% of the population of Ceredigion over 3 years of age could speak Welsh, this declined to 47% in 2011, a fall of 4.7 percentage points. The steepest decline was in the 65 and over age group, a reduction of 7.6 percentage points. This change occurred during a period when the corresponding population of Ceredigion increased from 72,884 in 2001 to 73,847 in 2011 – an increase of 1.3%.

The decline in Welsh speakers in the county between the census years can be attributed to population mobility and migration patterns in Ceredigion. A greater proportion of the county's population in 2011 (including 9,000 students) were born outside Wales, than in 2001 (refer to Table 7.3 below). Outside the university towns of Aberystwyth and Lampeter the growth in the number of residents born outside Wales is most significant in the older age groups.

Table 7.3: Birth location of the Ceredigion population 2001-2011

	Born in Wales	Born in England	Total
2011	42,005	5,532	75,992
	(55.3%)	(7.3%)	
2001	43,903	27,299	74,941
	(58.6%)	(36.4%)	

Source: NOMIS; Census 2011, table KS204EW & Census 2001, table KS05

Migration patterns also drive the decrease in Welsh speakers within Ceredigion. Approximately 600 international migrants moved to Ceredigion every year (between 2001 and 2011), whilst around 5,700 moved out of Ceredigion per year<sup>cxlviii</sup>. Table 7.4 highlights that the internal out-migration is largely the result of young people moving away from the county, often as a result of wanting to pursue career opportunities, life experiences and other opportunities in neighbouring counties or other parts of the United Kingdom.

Table 7.4: Internal migration 2010-2011 (migration between Ceredigion and the rest of the UK) by specific age groups

	Internal Migration (Total)	20-24 yr olds	25-29 yr olds	45 to 64 yr olds	65+
Ceredigion	Inflow	1,590	390	560	240
	Outflow	2,530	710	500	320
	Net	-940	-322	60	-80

Source: Stats Wales, 2011cxlix

Subsequent surveys in the years since the last Census present a more positive picture, albeit based on surveys rather than the whole population. The Annual Population Survey for instance, suggests that Welsh speakers in Ceredigion

have been increasing in recent years. In 2011, 55.1% of respondents said they could speak Welsh, increasing to 62.3% in 2021. The National situation is also encouraging, as current patterns and trends project an overall increase of Welsh speakers. By 2050 it is predicted that there will be 666,000 people (equivalent to 21%) aged three and over able to speak Welsh (an increase of 100,000 more Welsh speakers than there were in 2011), as reflected in the 2021 Future Trends Report.

The **percentage of residents using Welsh every day** in Ceredigion has also increased over recent years, from 43% in 2016, to 45% in 2021<sup>cl</sup>. It could be argued that increasing the day-to-day use of Welsh could be far more influential to language growth than the numbers that speak it. However, there is no doubt that the pandemic has reduced the opportunities for learners to practice their skills, due to, for example, the cancellation of events such as the Urdd Eisteddfod, National Eisteddfod and the Royal Welsh Show, and a reduction in the number of Welsh language community groups that were able to continue virtually. It is still too early to assess the full impact of the pandemic on the Welsh language and how this will affect well-being.

The Welsh Government set an ambitious target to reach 1 million Welsh speakers by 2050, known as **'Cymraeg 2050'**. In order to facilitate a greater use of the Welsh language in Ceredigion and support the national well-being goal, a variety of schemes and strategies have been implemented across the county, such as:

- The creation of a Culture Service, to co-ordinate community work by promoting culture together with the Welsh language across the County; Menter Iaith Cered, along with Theatr Felinfach are part of this new fabric.
- Ceredigion County Council is implementing the Welsh in Education Strategic Plan, which sets out the Council's intention to promote Welsh medium education within the County.
- Aberystwyth University offers 'Learn Welsh' classes to residents in Ceredigion, Powys and Carmarthenshire, supporting beginners up to fluent Welsh speakers to improve their skills and confidence.
- Hywel Dda University Health Board Welsh Language Scheme
- Ceredigion County Council's Language Strategy (2018-23)

The decline in Welsh speakers presents one of the most significant challenges to the socio-cultural and economic landscape in Ceredigion and to achieving well-being goals of 'A Wales of vibrant culture and thriving Welsh language' and 'A Wales of more cohesive communities'. The figures suggest that the percentage of Welsh speakers in Ceredigion could decline further unless the schemes and initiatives implemented across Ceredigion (highlighted above) trigger a reversal in that trend. The 2021 Census results (to be published in spring 2022), will provide a better indication of whether this decline will continue longer-term or if the trends have been reversed.

The out-migration of the younger population also poses challenges to the socio-cultural and economic landscape in Ceredigion. There is a perception among some that there are few professional opportunities for young people to follow a rewarding career in Ceredigion, and that the only option is to move from the area to study, live and work elsewhere. Furthermore, as shown in The Well-being Survey, there is a growing concern over suitable and affordable housing, particularly for young people and first time buyers in the county. These reasons are largely borne out of necessity, and are sometimes linked to the decline in public sector jobs, which have always been an important part of the local economy.

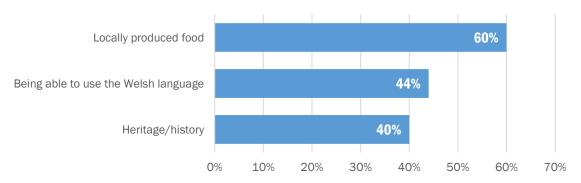
I would really like to learn Welsh, it would be great if this could be done at a local level e.g. community hall or pub, rather than going to a college or doing an online course. By doing it at a local social venue it becomes easier to practice among the local Welsh speaking community and would develop better social cohesion.

- Respondent to the Well-being Survey

It is clear from our engagement with the public that using the Welsh language is essential to the county's vibrant community, as it was the second most common response (44%/171 respondents selected this), after locally

produced food (see Fig 7.14). However, two additional trends emerged from our engagement with the public on the Welsh language. Some Welsh learners had experienced periods of unease whilst learning the language and suggested that they would benefit from a friendly and supportive atmosphere to learn or strengthen their Welsh language skills. Whilst, others were concerned about the emphasis given to the national drive to reach 1 million Welsh speakers by 2050.

Figure 7.14: Top three responses to - which three things do you value the most in relation to your county's vibrant community and thriving Welsh language?



In order to ensure Ceredigion's communities remain vibrant places where our culture and Welsh language thrive, opportunities to learn Welsh or indeed improve existing Welsh skills at any stage in life are clearly essential, as are the ongoing initiatives to promote the use of the Welsh language and the associated cultural benefits. This was supported by our Well-being Survey respondents, with a large number of comments suggesting a variety of different training and promotional options to encourage the use and uptake of the Welsh language.

The unique way in which Welsh language and culture is interlinked with the delivery of all seven National Well-being Goals makes it of key importance to well-being locally and regionally and has been identified as one of our key themes across West Wales.

#### 7.3 Close to Nature

#### **Natural Environment**

Ceredigion's **natural environment** is one of the county's greatest assets. Its rural character features coastlines, reservoirs, remote uplands and mountains, making it a great area to connect people to nature. We know that greater exposure with natural environments is associated with better health and well-being<sup>cli</sup>. This is clearly reflected in the results of our Well-being Survey and engagement events during the summer and autumn of 2021.

Ceredigion offers a wealth of opportunity for residents to connect with nature, the county features:

- A 60 mile Coastal Path
- Two internationally important wetland areas Dyfi estuary and Cors Caron which can be visited anytime, for free
- 14 Special Areas of Conservation
- 100 sites of Special Scientific Interest
- 7 National Nature Reserves

People living in Ceredigion would appear to have a great advantage in the natural environment, however, the county has higher levels of **green space** deprivation than expected due to inaccessibility and proximity issues. People who don't live in, or near, the main towns in Ceredigion are often surrounded by private farmland, few cycle paths or

pavements as well as poor public transport services. Out of the twenty-two local authorities, Ceredigion residents on average travel the second farthest (768 meters) to access their nearest park, public garden or playing fields<sup>clii</sup>.

Distances to access public green space also vary across Ceredigion. The more rural communities, such as, Borth and Bont-Goch and Rheidol, Ystwyth & Caron fare worse, with distances averaging 1.5 km. However, a greater percentage of households in these communities have access to a private outdoor space (90% of households in Rheidol, Ystwyth & Caron and 92% in Borth & Bont-goch), than the county's average (88%)<sup>cliii</sup>, which may act as a substitute for public green space. The importance of having access to public green space and/or a garden was made apparent during the COVID-19 pandemic as we adapted to the restrictions put in place to control the virus. Access to nature and green spaces emerged as a key priority during our engagement with the general public – 68% of respondents to our survey identified this as what they value the most about their local environment, much higher than any other option. Therefore, further support and work is required to encourage and enable people, without a private outdoor space, or through lack of transport or disability find it difficult to access public green space in their communities.

Figure: 7.15 Summary of results to the Ceredigion well-being survey on environmental issues

#### Q23. Which three things do you value the most about your local environment??



#### Q24. Looking ahead, what concerns you the most about your local environment?



### Case Study ▶

### **Re-Connecting Nature**

Green health and access to nature has gained traction within the PSB in recent years. The Climate Change and Natural Resources PSB Project Group commissioned work during early 2020, to identify publically owned land in Ceredigion that would enhance opportunities for people to better understand and enjoy local nature and green spaces, and to improve health and well-being.

The 'Re-connecting Nature' report identifies one hundred and seventy sites and seven potential projects across Ceredigion. Opportunities included: tree planting, gardening, walking and cycling, litter picking, creation of wildlife refuges and community art projects. A key priority of the project was to ensure that the sites were accessible to all, through path improvements and utilising sites close to or within communities. It will be interesting to see which projects will be taken forward by the PSB and the types of well-being benefits this will bring to the surrounding communities in the future.

**Fly tipping and litter** pose a threat to wildlife and can also have a negative impact on people's mental health and well-being<sup>cliv</sup>. Ceredigion recorded the lowest number of fly tipping incidents in Wales during 2019-20 (159), reducing by 59% since 2015-16<sup>clv</sup>. In addition, during 2018-19, the county scored the highest amongst Welsh local authorities on the cleanliness indicator (83.6) and 97.8% of streets were considered to have an acceptable level of cleanliness by the general public<sup>clvi</sup>. However, our well-being survey highlighted that the majority (65%) were concerned about littering and fly-tipping in their future local environments, the highest of all responses to future concerns about their local environment. Early evidence indicates a significant increase in fly tipping instances and littering in the county during the pandemic, a trend also experienced nationally. This could be attributed to the temporary closure of recycling centres in Ceredigion, reduced provision of refuse collectors and the halting of volunteer litter picking groups.

**Air pollution** is considered to be the most important environmental contributor to the burden of human disease in the UK with cost implications valued at more than £20 billion a year. Poor air quality has significant health consequences and current air pollutant concentrations are believed to cause the deaths of around 40,000 people in the UK each year with an order of magnitude greater impact on morbidity. clvii

Ceredigion is known to have very good air quality, for example in 2018 Ceredigion had the second lowest level of NO<sup>2</sup> concentration at just 5 compared to 9 nationally. Concentration at just 5 compared to 9 nationally. Solviti NO<sup>2</sup> is released into the atmosphere when fuels are burned, for example petrol or diesel in a car engine or natural gas in a domestic central heating boiler or power station. There are very few industrial sources of air pollution in Ceredigion and no motorways or heavily trafficked roads, which contributes to good air quality.

With this considered, it is not surprising that just 20% of respondents to our Well-being Survey saw declining air quality as something that concerned them about the local environment in future.

#### **Environmental Issues**

The Climate and Nature Emergencies combined are the greatest challenges of our time. They are both inextricably linked - climate change is driving nature's decline, and biodiversity loss leaves us ill-equipped to adapt to change and reduce carbon emissions. The fallout from both will have extreme impacts on people's health and well-being. By 2050 in Wales it is predicted that the summer average temperatures will increase by 1.34°C. Warming above this level will result in further sea level rise, extreme weather events, and biodiversity loss and species extinction. The greatest impacts will be upon the lives of the younger population and future generations. As reflected in the 2021 Future Trends Report, some people and areas are especially vulnerable to change (such as coastal communities in Ceredigion), which risks exacerbating inequalities. To meet the well-being goal of 'A Globally Responsible Wales', 'A Healthier Wales', 'An Equal Wales' and 'A Resilient Wales', immediate, effective action needs to be taken. We all recognise that we must use our natural assets in a sustainable way and reduce our carbon emissions to address the dual threats from the climate and nature emergencies.

Coastal and fluvial (from rivers) flooding and subsequent coastal erosion are threatening our communities and environment, as observed during the winter of 2020. Ceredigion has an extensive coast and network of rivers and high and low lying land, which when combined with urbanised areas, means it's at risk of flooding from a number of sources. According to our Well-being Survey, 40% respondents are concerned about the impact flooding will have on their local area and 34% are concerned about coastal erosion. Incidents of flooding are expected to become more frequent in Ceredigion as a result of climate change, due to an increase in severe weather events and rising sea levels.

Coastal communities are particularly at threat from rising sea levels and coastal erosion. Climate Central, an independent climate change organisation of leading scientists, predict that a large portion of Aberystwyth and most of Borth and Ynyslas will be underwater by 2030 (see Figure 7.16 below<sup>clix</sup>). This change driven by global warming is reflected in the 2021 Future Trends Report, whereby sea level rise in Aberystwyth is predicted to increase by 22cm by 2050. This could potentially displace people within these communities, destroy acres of land and habitats and generate huge economic losses.

Figure 7.16: Land projected to be below annual flood level in 2030 - North Ceredigion



Source: Climate Central

However, a significant amount of work is being undertaken in Borth and Ynyslas to tackle the challenges that lie ahead. A community-based group, 'Borth 2030' has been established, in order to consider the opportunities and future threats facing the village and to find solutions that will lead to a happier, sustainable and greener future for Borth. In addition, Ceredigion County Council and Natural Resources Wales are working collaboratively with AECOM to develop an outline business case and design a coastal protection scheme to protect communities in north Ceredigion from the risk of coastal flooding and erosion. The scheme will protect many homes, businesses, tourists and local amenities and the road and train networks. The fight against coastal erosion in areas like Borth will be ongoing for future generations.

## Case Study ▶

#### Borth 2030: A Community-Led Response to Future Well-being Challenges

A new community-based project has recently commenced in Borth. At the beginning of 2021, an independent group came together to consider the opportunities and threats facing the village of Borth over the coming years. In identifying the key issues, the group consider two key questions:

"What does a better, happier, safer, sustainable and thriving Borth look like in 2030 and beyond?" and

"What are our biggest opportunities and threats?"

Initial discussions have been aligned with the Well-being of Future Generations (Wales) Act (2015) and aims to facilitate discussions which can lead to a thriving, happier, sustainable and greener future for the village community, and all involved: residents, tourists, businesses and third sector (charities and volunteers) and statutory bodies.

The aim is to bring together a wide range of knowledge, experience and ideas from across Borth to help propose a medium to long-term strategic direction and vision for the village.

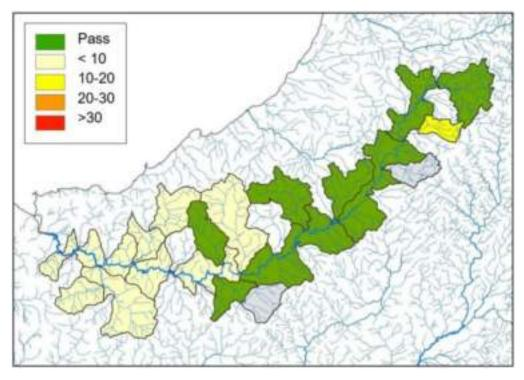
Wales is one of the worst affected nations in the world for **biodiversity loss**. Research by the State of Nature Partnership highlights that one in six species in Wales is threatened with extinction clx. Ceredigion's rich variety of species and habitats are under threat due to the unsustainable management of agricultural land and woodland, climate change, invasive non-species and pollution of freshwater habitats clxi. The loss of such wildlife will have a direct impact on our health and well-being as ecosystem goods and services (such as, fresh water and food, regulation of floods and disease outbreaks, and recreational benefits) will no longer be adequate to meet our needs. The Well-being Survey highlights this concern amongst Ceredigion residents, as *the effects on wildlife* and *biodiversity loss* ranked within the top three future concerns about the local environment.

As reflected in the 2021 Future Trends Report, a trend is appearing towards decreasing ecosystem resilience in Wales (a trend also experienced at a local level), which means that natural resources are less able to resist, recover and adapt to change and thus cannot provide ecosystem services in the same way in the longer term. Without addressing the root causes of biodiversity loss and targeting interventions to help species recovery where necessary, sustainable development, the quality of life of future generations in Ceredigion and the achievement of A Resilient Wales, A Healthier Wales and An Equal Wales will be seriously threatened.

The actions associated with feeding our population have led to significant environmental damage. According to Natural Resources Wales, **ammonia air pollution emissions** have stabilised across the UK, however, they have significantly increased in Ceredigion. Ammonia (NH3), a pollutant largely from agricultural activity has a damaging impact on biodiversity. Disposition of ammonia to the environment can cause large changes to plant communities and affect the animal species that rely on them. The increase in Ceredigion can be attributed to a high prevalence of intensive agriculture and slurry related pollution<sup>clxii</sup>. As a result, the survival of the rich variety of rare lichens in the county are under threat. This is particularly concerning as lichens are a keystone species and are therefore vital to the health and well-being of the entire ecosystem. Immediate action is required if we are to address the long-term threat to our environment and future generations.

New evidence by Natural Resources Wales found that the lower parts of the River Teifi have failed **phosphate level** standards, an outcome also experienced within Special Area Conservation (SAC) rivers across Wales. Too much phosphate can cause a form of water pollution known as eutrophication, resulting in decreased levels of oxygen and the subsequent destruction of plant and animal life. This threatens some of Wales' most special wildlife that inhabit the river Teifi, such as the Atlantic salmon and wild trout. Phosphates can enter river systems from land management practices, sewerage and foul water that contain detergents and food waste. The river Teifi has also suffered several pollution incidents such as those recorded in December 2016 and June 2017<sup>clxiii</sup>. Of the water bodies assessed in the Teifi, eight passed and eight failed phosphate levels. All of the failing water bodies are in the lower catchment (refer to Figure 7.17 below), which includes the towns of Lampeter, Newcastle Emlyn and Cardigan, where farming is more intensive.

Figure 7.17: Map of phosphorus compliance for Afon Teifi SAC. Water bodies shaded green pass their target, other colours fail to meet the target



Source: Natural Resources Wales (2021)clxiv

In light of this new evidence, Local Planning Authorities are required to ensure that all planning applications within the SAC catchment area meet stringent tests. This has created an impasse on certain developments, which could have damaging impacts on the local economy. Public bodies across the region are working together with policy makers, businesses, land managers and residents to identify and implement sustainable solutions to address the issue.

Ash Dieback (ADB) is the most significant tree disease to affect the UK since the Dutch Elm disease in the 1960s & 70's and has the potential to kill 90% of Ceredigion ash trees over the next 5 to 10 years<sup>clxv</sup>. Not only does this present an immediate danger to the surrounding areas, but it also risks the loss of ecosystem services that ash trees provide, such as, improving air quality, mitigating the effects of climate change, carbon sequestration and flood attenuation. The scale of the health and safety risk caused by Ash Dieback is substantial in Ceredigion. As such, Ceredigion County Council have developed an Ash Dieback Action Plan (ADAP) to outline how to manage the anticipated risks and issues associated with the spread of Ash Dieback across the county. Furthermore, residents can report signs of Ash Dieback via TreeAlert (Forest Research) which will support the efforts to protect the nation's trees.

In 2011, Ceredigion had the highest **ecological footprint** in Wales (3.59 gha)<sup>clxvi</sup>. (The ecological footprint is the impact of a person or community on the environment, expressed as the amount of land required to sustain their use of natural resources). Clearly, much has changed over the last decade as Ceredigion's **carbon footprint** has reduced by approximately 40% and operational carbon emissions have reduced by 27% over the last five years<sup>clxvii</sup>. According to a new study by the World Wildlife Fund for Nature (WWF) and the University of York-based research centre, Ceredigion has the lowest carbon footprint in the UK (10.8 CO2e)<sup>clxviii</sup>. This could be attributed the increase use of renewable energy tariffs and installation of solar panels on homes (10% of homes have them installed in Ceredigion, compared to the UK average of 7%). This is a very encouraging trend and contributes positively to achieving 'A **Globally Responsible Wales'** and Ceredigion County Council's and the Welsh Government's aim to achieving net zero by 2030. However, further data is required, in particular local data on the ecological footprint of the county, to truly assess the longer-term impacts.

Following the Welsh Government's declaration of a Climate Emergency in 2019, three out of the four statutory PSB member organisations have followed suit (Ceredigion County Council, Hywel Dda University Health Board and Natural Resources Wales). This means that these organisations have pledged to reduce their emissions and achieve net zero carbon by 2030. However, concerns were highlighted during our engagement with PSB organisations around meeting the 2030 target due to funding challenges. In June 2021, the Welsh Government declared a Nature Emergency and have called for statutory targets to be set and reverse the decline in biodiversity. It has been described as an "historic step", as the Senedd is one of the first parliaments in the world to declare such an emergency. Our engagement with PSB partners highlighted that senior engagement within public sector organisations in Ceredigion has hugely improved as a result. Both declarations are a significant positive step that underlines the urgency with which we must tackle the problem our county and the world faces.

## 7.4 Home and Family

#### **Starting a Family**

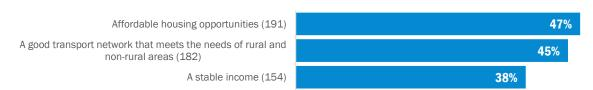
**Finding a partner** is an important life event. Relationships play a central role in shaping an individual's well-being. Research by the ONS has found that people who are married or in a civil partnership in the UK are more likely to report higher personal well-being (measured by life satisfaction, feeling worthy, happiness and anxiety) than those in any other marital status. Widowed individuals report the second highest personal well-being, whilst single, separated or divorced individuals report the lowest personal well-being<sup>clxix</sup>. However, the quality of these relationships matter. Studies have found that poor quality or unhappy relationships have a higher negative influence on well-being than being single<sup>clxx</sup>.

According to the 2011 Census figures, more than half the households in Ceredigion are formed by couples, either married or in a same-sex civil partnership (13,300 or 42%), or cohabiting (3,300 or 10%). Whilst just under half the households do not live in a couple, 19% (6,000) are single, 11% (3,500) are divorced and 13% (4,200) are widowed. It is likely that **living arrangements** in Ceredigion have changed over the last decade and will continue to change in the future as non-marital cohabitation, same-sex families, single-parent households, childfree couples, and having children later on in life are increasingly common in our society.

The well-being of parents and families depends greatly on the **economic circumstances of the household**. The Wellbeing Survey supports this as respondents ranked *a stable income* as the third most valuable asset to their local economy (see Figure 7.18 below). Income poverty relative to the UK median is one of the Welsh Governments National Indicators. This indicator measures income inequality, not living standards. Ceredigion is underperforming on this measure, nearly one third of households in Ceredigion (10,250) are living in poverty (living on less than 60% of the UK average income)<sup>clxxi</sup> and this figure is increasing. Between 2018 and 2020 the number of households living in poverty increased by 9% (or 856 households).

The situation in Ceredigion is a significant concern as it can bring about a multitude of stresses to the family/household, such as food and fuel poverty, debt, restricted social opportunities, and the breakdown of family relationships, all of which negatively impact well-being. Furthermore, this increase sets Ceredigion back on its contribution to achieving all of the 7 National Well-being Goals.

Figure 7.18: Q18. Which three things do you value most in a prosperous community?



The **economic impact of the COVID-19 pandemic** is likely to lead to reduced household incomes in Ceredigion and increase absolute poverty in the coming years. The restrictions put in place to limit the spread of the virus resulted in certain types of work and households being hit the hardest (e.g. leisure and hospitality jobs, self-employed workers, travel and transportation jobs etc.). Some workers in these sectors will have been supported by the Coronavirus Job Retention Scheme (CJRS) and the Self-Employment Income Support Scheme (SEISS). However, it is reasonable to expect reductions in income for workers in shut-down sectors, due to earning cuts or redundancies. Furthermore, the ending of the £20 Universal Credit uplift at the end of October 2021 has the potential to widen health inequalities and leave the 4,600 individuals on Universal Credit in Ceredigion<sup>clxxiii</sup> even further behind the average for living standards.

There are, however, some encouraging signs of recovery, as Ceredigion has seen a sustained decrease in the Claimant Count (the number of people claiming benefits principally for the purposes of being unemployed), which by August 2021 had fallen to its lowest level since the pandemic (1,425 claimants) through 2020 and well into 2021 (which peaked at 2,030 claimants).

In the UK, **home ownership** has long been viewed as the most sought after housing tenure. Research by the ONS has found that people who own their houses outright or have a mortgage rate their life satisfaction more than those who are renting<sup>clxxiii</sup>. The combination of local house prices above the national average (£183,750 compared to £175,000<sup>clxxiv</sup>) and local earnings below the national average (£26,400 compared to £28,300<sup>clxxv</sup>) means that Ceredigion has one of the highest affordability ratios nationally, this has been the case for the last 20 years. In Ceredigion, full-time employees could typically expect to spend around 7 times their earnings on purchasing a home (refer to Figure 7.19).

and Wales, 2020

▼ Affordability ratio

12.00

10.00

8.00

4.00

2.00

2008 2009 2010 2011 2012 2013 2014 2015 2016 2017 2018 2019 2020

— Ceredigion — Wales

Figure 7.19: Ratio of house prices to work-placed earnings in Ceredigion and Wales. 2020

Source: ONS, ASHE Table 8 (2020)

This means that it can be very difficult for residents to buy in Ceredigion, particularly for the younger population trying to get on the property ladder. This concern featured heavily in our Well-being Survey, with 62% of respondents concerned about the future of housing affordability in Ceredigion (see Figure 7.20), and was consistently mentioned as one of the biggest challenge in the future in the written comments and at stakeholder events.

Figure 7.20: Q19. Looking ahead, what concerns you the most about prosperity in the county?



However, for the first time since 2013 the housing affordability ratio dropped below 7 in Ceredigion, as earnings increased by more than house prices. The COVID-19 pandemic however, is very likely to have reversed that trend during 2020, as the West Wales region along with other parts of the nation saw a 'housing boom' that in Ceredigion saw house prices reach £212,987 by March 2021, rising from £185,484 just twelve months prior, and this 14.8% increase is the highest increase in the county for a decade. Since then, Wales as a whole has seen an increase in prices, and this looks set to continue as the imbalance of demand versus supply continues to push prices up and place additional pressure on the housing market both local and nationally.

**Low incomes and high rents** also means that it can be difficult to afford to rent locally. The average property rents in Ceredigion is approximately £730, however rental prices vary across the county and by property type<sup>clxxvi</sup>. Rental supply can be quite limited in many areas outside Aberystwyth, and even within the town the rental market is heavily skewed towards student housing, which pushes prices up.

When the level of average annual earnings is mapped alongside property prices, Ceredigion is very firmly in the 'High House Price and Low Earnings' category, and has the 'worst' ratio between house prices and earnings nationally, i.e. the highest house prices and the lowest earnings, see Figure 7.21.

350,000 High house prices, low earnings High house prices, high earnings 300,000 Average House Price (£) 250,000 Ceredigion 200,000 150,000 100,000 Low house prices, low earnings Low house prices, High earnings 50,000 20,000 22,000 24,000 26,000 28,000 30,000 32,000 Average Earnings (£) = National average

Figure 7.21: Average House Prices compared with Average Earnings across Wales

During 2020, Wales also saw the **largest increase in first time buyers' deposits** across all regions of the United Kingdom at 25%. In cash terms this was an increase of £6,634.clxxvii Additional support for first time buyers, better quality and more affordable housing stock and an increase in better paid jobs within the county will be required in the future in order to make buying or renting a home more affordable for the local person in Ceredigion. To meet this need, alternative housing options may also become more common in Ceredigion, such as Community Led Housing, which is used successfully elsewhere in Wales, including the neighbouring counties of Gwynedd and Carmarthenshire.

Ceredigion has a **high proportion of old housing stock**, which often have problems of excessive cold and damp, as well as fall and trip hazards. This makes it difficult to adapt and improve the safety and energy efficiency of the homes. These issues may be exacerbated in the rural communities of Ceredigion, which may be subject to more exposed conditions and do not have access to mains gas systems. Poor quality housing in rural areas (e.g. Llansantffraed 1, Lledorod and Melindwr), coupled with relatively high overcrowding rates in a few areas in towns (Aberystwyth, Lampeter and Cardigan) drive Ceredigion's relatively poor housing position classification and inadequate housing can impact out health and well-being, for example, it can lead to problems such as, chronic diseases and injuries and can have harmful effects on childhood development.

#### **Violence Against Women, Domestic Abuse and Sexual Violence (VAWDASV)**

Violence against Women, Domestic Abuse and Sexual Violence (VAWDASV) is a fundamental violation of human rights, the source and result of inequality and has damaging implications for families, children and the society as a whole. VAWDASV includes but is not limited to: domestic abuse, sexual violence, forced marriage, female genital mutilation (FGM), sexual exploitation, trafficking, child sexual abuse and coercion.

In 2015, the Welsh Government introduced the 'Violence against Women, Domestic Abuse and Sexual Violence (Wales) Act', which resulted in a National Strategy (2016-2021) that seeks to bring about improved public sector response to violence against women, gender-based violence, domestic abuse and sexual violence. The Well-being of Future Generations Act (Wales) 2015 also aims to prevent VAWDASV and support survivors.

The number of **violent crimes** in Ceredigion is increasing. During 2020-21, 1919 violence against the person were reported by Dyfed-Powys Police, this is an increase of 11% (+183 reported offences) since 2018-19<sup>clxxix</sup>. Carmarthenshire and Pembrokeshire have also experienced an increase in the number of reported violent crimes.

This increasing trend may reflect improved recording by the police as the new requirements under the Well-being of Future Generations Act (Wales) 2015, the Social Services and Well-being (Wales) Act 2014 and the VAWDASV 2015 Act has pushed violent crimes up the agenda in the recent years, alongside increased reporting by victims.

Figure 7.22 below displays the number of reported violent crimes by community area in Ceredigion during 2020-21<sup>clxxx</sup>. Violent crimes against the person is a county-wide issue, however, offences tend to cluster around the main towns, such as, Aberystwyth and Cardigan. Ceredigion's rural characteristics (long stretch of coastline, large mountainous areas and remote communities) often presents challenges in narrowing down potential criminal pathways. Furthermore, the Ceredigion coastline is a popular tourist destination which brings its own implications for crime.

Aberydwyth North
335

Aberydwyth North
357

Aberydwyth South
357

Aberecon & Darfrystud
148

New Quay & Perbryn
Lampeter & Dolfr Shuth (State)
133

Lampeter & Dolfr Shuth (State)
133

Resident Same hade metal the State (State)
163

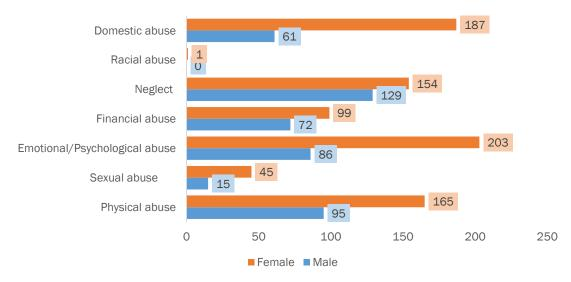
Figure 7.22: Number of violent crimes against the person by community area in Ceredigion (2020-21)

Source: Dyfed Powys Police (2021)

The 2018-19 data is the most up to date data regarding **alleged abuse** in Ceredigion (see Figure 7.23). These issues affect both men and women but as the evidence shows, women tend to be disproportionately impacted by much of the violence and abuse. The top three types of alleged abuse reported during 2018-19 in Ceredigion was: **emotional and psychological abuse** (289 victims) (this form of abuse is characterized by a person subjecting or exposing another person to behaviour that may result in psychological trauma, including anxiety, depression or post-

traumatic disorder), **neglect** (when a person deprives a vulnerable adult of the care necessary to maintain the vulnerable adult's physical or mental health) (283 victims) and **domestic abuse** (248 victims).

Figure 7.23: Types of alleged abuse in Ceredigion by measure and gender (2018-19)



Source: Stats Wales (2019)clxxxi

Encouragingly, the number of alleged victims of emotional and psychological abuse and domestic abuse has decreased in Ceredigion since 2016-17, with domestic abuse rates falling by 40%, however, one victim is a number still too high. Conversely, the number of victims that have suffered neglect has increased significantly since 2016-17 by 47%, primarily due to a sharp increase in male victims (up 72%). Moving forward, public bodies and third sector organisations will need to monitor this increase closely, whilst ensuring that effective prevention strategies are in place to mitigate any further increase.

Further data at a local and community level is needed to understand the current and future trends of abuse rates in Ceredigion and its communities. It is likely that the pandemic has caused an increase in certain types of abuse, such as domestic abuse, as lockdown restricted the mobility and reduced the social circles of individuals at risk. In addition, the uncertainty, fear, financial and health concerns created by the pandemic may have led to violence and psychological breakdown within households. Worryingly, the Office for National Statistics reported that there was a 12% increase in the number of domestic abuse cases referred to victim support across Wales and England in mid-May 2020<sup>clxxxii</sup>.

Furthermore, there is an evidence gap regarding violence against migrant, refugee and asylum seeking women (including those from the Gypsy and Traveller community) in Wales on both a national and local level. The Unchartered Territory Rapid Review found that migrant women are particularly at risk when it comes to domestic violence as they are subjected to the additional fear that reporting abuse would lead to complications with immigration enforcement, resulting in deportation clxxxiii. In addition, women from minority ethnic backgrounds may suffer cultural and social pressures and may decide to stay in their abusive relationship out of fears of becoming socially excluded. Further work is needed to ensure that the experiences of marginalised and diverse communities are recorded and are not excluded.

The next iteration of the National Strategy for VAWDAS is due to be published by Welsh Government later on this year (2021). The strategy will set out the ambition of a whole system approach to VAWDASV.

# 7.5 Caring and Responsibilities

A **good work-life balance** is crucial to well-being. A healthy work-life balance will mean different things to different people. For some it might mean splitting time equally between work and leisure, while for others it's about feeling fully satisfied in both areas of life. It includes employers being supportive of well-being and mental health by

providing flexibility around the non-working commitments of employees, such as, providing flexitime, homeworking, compressing working hours or providing paid leave to care dependants in an emergency. Employees who are provided these benefits report less stress, less burnout, and were 40% less likely to quit their job over the next four years than those who weren't afforded these benefits<sup>clxxxiv</sup>.

It is not surprising therefore that a good work-life balance featured heavily in our Well-being Survey. Respondents noted that a better work-life balance would provide more time outside of working hours to engage in a variety of activities to support their well-being now and in the future, outlined in Figure 7.24.

Figure 7.24: Activities identified by Ceredigion residents as being important to supporting their well-being now and in the future

Access learning opportunities

Spend more time with family and friends

Exercise more time outdoors

Spend more time outdoors

Exercise outdoors

Source: The Well-being Survey (2021)

Sometimes it can be easy to normalise long hours or be under an extreme amount of stress, this was highlighted in The Well-being Survey, with several respondents stating that in order to improve their well-being they required "shorter working hours", "lower expectations from managers" and "more time off work". With the exception of Carmarthenshire, employees in Ceredigion tend to work slightly longer hours per week (37 hours) compared to employees in neighbouring local authorities in Mid and West Wales; Pembrokeshire (36.8 hours) and Powys (35 hours) "Eurthermore, the proportion of full-time workers in Ceredigion (72.4%) is higher than the national average (71.0%) "Europe and partly explain why respondents in Ceredigion feel that they need a better work-life balance.

On the other hand, the National Survey for Wales indicates that employees in Mid Wales (this includes Ceredigion and Powys) have more choice over their working arrangements than other regions across Wales. During 2019-20, the Mid Wales region had the highest percentage of employees that chose to:

- Work from home during normal working hours (32%), the highest amongst the five regions and the national average (27%)
- Work part-time (37%), which was significantly higher than the national average (29%)
- Work flexible hours (40%), the highest amongst the five regions and the national average (34%)

Furthermore, 27% of survey respondents in the Mid Wales region selected 'always' when asked the question – 'can you influence organisation-wide decisions at work?', a higher percentage than the national average (19%). However, this data has not taken into consideration the impact of the COVID-19 pandemic, which will have greatly influenced the results across the five regions. It is likely that work-life balance has gained a greater awareness since the pandemic first arrived and therefore the workforce are more conscious of its importance and more confident in requesting changes to their working patterns. Similarly, it is also likely that some are re-evaluating their work-life balance following the nationwide lockdowns and the opportunities that remote working can provide, such as spending more time with their family during lunch breaks.

Working and parenthood can be a very challenging balancing act for so many parents. Some will need more support than others, such as young parents, parents with disabilities or health problems, un-paid carers, low-income households, parents with drug and alcohol problems and foster parents. In particular, support will be needed by families with children with health, mental health and developmental conditions.

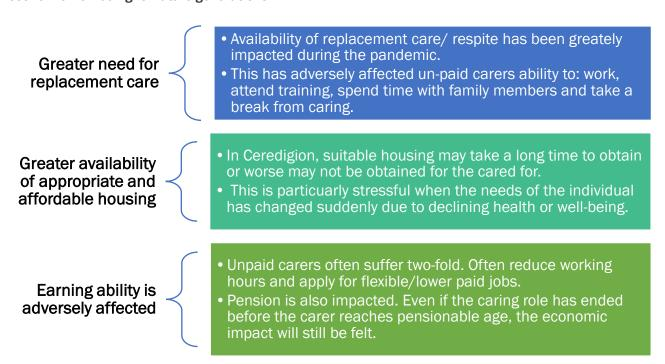
Caring for another person can bring fulfilment and strengthen relationships, however, it can also negatively impact an individual's personal life particularly when work and other demands are combined. Unpaid carers that work might find it difficult to juggle a job and their caring responsibilities, which could result in them quitting or reducing their

work hours. Research highlights that providing more than 50 hours of unpaid care can increase the probability of self-reported poor health<sup>clxxxvii</sup>. At the time of the last Census in 2011, there were 8,700 (11.4%) unpaid carers in Ceredigion (similar to the national average of 12%), with 4% providing more than 50 hours of unpaid care per week<sup>clxxxviii</sup>. This is a slight increase from the 2001 Census (+1,000), whereby 10.7% (or 7,700) of Ceredigion's population were unpaid carers<sup>clxxxii</sup>.

The COVID-19 pandemic has exacerbated the difficulties that unpaid workers face. A report by Care UK indicated that three quarters of carers (74%) reported being exhausted as a result of the pandemic, and more than a third (35%) said they feel unable to manage their unpaid caring role<sup>cxc</sup>. Public Health Wales have also highlighted that many caring relationships have deteriorated during the pandemic, negatively impacting both the carer and the individual cared for<sup>cxci</sup>.

Our engagement with Ceredigion Carers Alliance, which is a forum made up of professionals that deliver services to unpaid carers and those they care for in Ceredigion, highlighted a number of changes when asked what needed to change to secure the well-being of unpaid carers for future generations. In particular, economic changes were highlighted, as outlined in Figure 7.25 below.

Figure 7.25: Sample responses from the Ceredigion Carers Alliance when asked – 'What needs to change to secure economic well-being for future generations?'



Source: Ceredigion Carers Alliance Stakeholder Event (2021)

Unpaid carers are often relied upon to fill gaps in service provision, particularly when there are pressures on public funds or when there are fewer people eligible for state provided social care<sup>cxcii</sup>. Due to Ceredigion's ageing demographic, it is likely that the number of unpaid carers will increase in the future. The 'Healthier Wales' Wellbeing Goal recognises the invaluable role of unpaid carers to Welsh communities. To meet this goal and the demands of our future demographic, the preventative aspects of the Social Services and Well-being (Wales) Act will need to be fully embedded in public services and key services providers. In addition, we will need to continue to recognise the vital role played by this informal workforce and provide effective support services to prevent carers from reaching crisis point.

New ways of working, such as greater remote working in the future, may not be suitable for all, for example parents, who may find it challenging to work from home whilst parenting. The pandemic has also brought about a greater awareness of the need for improved mental health support in the workplace. The Advisory, Conciliation and Arbitration Service (ACAS) found that over a third (36%) of British employers have seen their mental health support improve since the start of the COVID-19 pandemic<sup>cxciii</sup>. Mental health and well-being support, combined with

flexibility of working have been rapidly ascending the agenda in organisations during the pandemic period and provide the opportunity to help build greater resilience in the workforce in the future as well as improving well-being, allowing us to achieve a resilient and healthier Ceredigion and Wales.

#### 7.6 Health for the Future

#### **Healthy Behaviours and Adult health**

**Well-being and health** are inextricably linked. There are a number of correlations between good well-being and **physical health outcomes**, such as, improved immune system response, increased longevity, slower disease progression and cardiovascular health are to name a few<sup>cxciv</sup>. **Positive healthy behaviours** in adults is also linked to high well-being, for example, these individuals are more likely to have a healthy diet, engage in physical activity and less likely to smoke or take drugs. CXCV

The goal of a 'Healthier Wales' requires public bodies to set objectivise that deliver, 'A society in which people's physical and mental well-being is maximised and in which choices and behaviours that benefit future health are understood'. These determinants are cross-cutting and link to other national well-being goals such as, 'A Prosperous Wales', 'A More Equal Wales' and 'A Wales of Cohesive Societies'.

Better quality of, and access to, health care services and greater availability of, and access to, leisure services were the most common answers in response to the question on what individuals could do to improve their own physical and/or mental well-being, which featured in The Well-being Survey. Figure 7.26 summarises the main actions respondents would take or the support they would need to improve their physical and/or mental well-being.

Figure 7.26: Actions identified by respondents to improve their own physical and/or mental well-being

Live healthier-**Better** A reliable Access to better diet, mental and easily low cost Regular exercise more health accessible gym and health checks health care health and drink less services facilities system

Source: Ceredigion PSB, The Well-being Survey (2021)

13% commented on improved access to healthcare services, which was the most common response. This included, primary care, secondary care, mental health services and dental services), such as, "... a better health service...", "regular free health and dentistry checks" and "better access to the GP...".

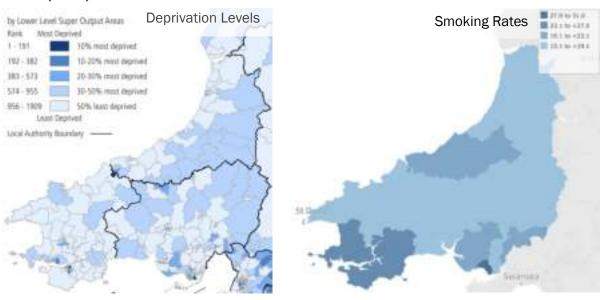
We know that Health Boards across Wales have experienced an increase in demand over the last 18 months, with NHS Wales reporting the longest waiting times on record in August 2021. Hywel Dda University Health Board (HDdUHB) resources are also stretched. The latest figures (August 2021) indicates that 21,178 patients are waiting for diagnostic and therapy services (that is, the procedures required for detection, identification, and treatment of a medical condition), which is an increase of 24% since August 2019 (an additional 4,100 patients). We also know that the ambulance service is experiencing challenges.

On a par with improved access to health care services, was the need for greater availability of, or access to leisure and exercise classes that are appropriate, affordable and free. Comments included "better access to gyms in the more rural areas...", "more exercises classes..." and "access to facilities at a reasonable cost". Local authority run leisure centres in Ceredigion were shut for a prolonged period to prevent the risk of spreading COVID-19. Those that did re-open, often only allowed current members to use their services, which may partly explain the desire for greater accessibility.

Adulthood is the time to establish **healthy behaviours** to protect our health now and in the future. According to Public Health Wales, during 2018-19 Ceredigion had the **third lowest proportion of smokers in Wales** (16.6%), which is below the all-Wales average of 18.4%. These figures correlate with the smoking attributable mortality in Ceredigion, which is also the third lowest across Wales at 228 per 100,000. Whilst smoking rates have been steadily falling in the HDdUHB area, Ceredigion has experienced a reversal of this trend, with annual prevalence increasing each year since 2013/14<sup>cxcvi</sup>.

In Ceredigion, smoking rates are higher in south Ceredigion compared to north Ceredigion, and research shows that smoking rates are higher in more deprived areas cxcvii. The maps in Figure 7.27 compare deprivation across Wales to smoking rates in the Hywel Dda University Health Board region. There is some correlation between the two in areas such as Cardigan. Deprivation has long been considered a major risk factor to smoking and also for mental health issues, which can impact smoking rates. Not only do these figures impact our attainment of **A Healthier Wales**, but also **A More Equal Wales**. This evidence indicates that there is specific and targeted smoking cessation work still needed to be carried out.

Figure 7.27: Map of Hywel Dda University Health Board region by deprivation levels compared to smoking rates in Hywel Dda (2019)



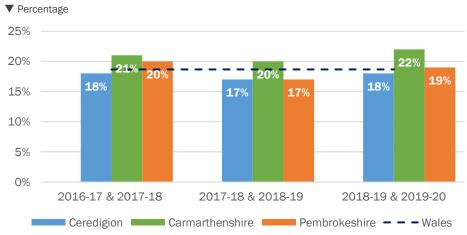
Source: Hywel Dda University Health Board (2019) and WIMD (2019)

Next year's figures will be vital in understanding the impact of the COVID-19 Pandemic on current and future smoking rates in Ceredigion. It is possible that smoking rates will have increased in Ceredigion as some research, such as that by Cancer Research UK, identified significant increases in smoking during the first nationwide lockdown<sup>cxcviii</sup>. This could be linked to the pandemic influencing unhealthy coping mechanisms.

During 2018-9 & 2019-20, 18% of adults reported that their **alcohol consumption** was more than the weekly guidance (that is, average weekly consumption above 14 units) in Ceredigion. This is a slight increase from the previous year (1% point) and consistent with the increase nationally, however, it is still below the national average of 19% (Figure 7.28). Recent data from HDdUHB shows that the county has seen an increase in admission rates for alcohol-specific conditions by 13% since 2015-16. This may be as a result of the introduction of the Alcohol Liaison Nurses within the hospitals in Ceredigion who are increasing the identification of those with alcohol issues.

Although data is not yet available at a local authority level that takes into the consideration the impact of COVID-19, Public Health Wales found that 18% of people reported consuming more alcohol than they did prior to the pandemic (which equates to 445,000 adults) in Wales<sup>cxcix</sup>. Alcohol consumption in Ceredigion will need to be carefully monitored to ensure that consumption rates do not follow the national trend.

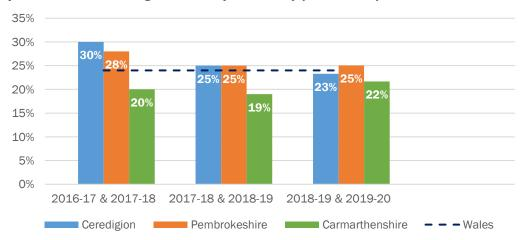
Figure 7.28: Percentage of adults consuming above 14 units (over guidelines) in West Wales (2016-2020)



Source: Stats Wales, National Survey for Wales (2021)cc

According to the latest data, Ceredigion residents are also **eating less healthy** than previously. During 2018-19 and 2019-20, 23% of adults in Ceredigion reported eating five or more portions of fruit and vegetables the previous day, which is slightly below the national average (24%). Since 2016-17 and 2017-18, the proportion of adults in Ceredigion eating 5-a-day has declined by 7 % points. This is inconsistent with national trend, which has remained stable (refer to Figure 7.29).

Figure 7.29: Percentage of adults who reported eating five or more portions of fruit and vegetables the previous day (2016-2020)



Source: Stats Wales, National Survey for Wales (2021)cci

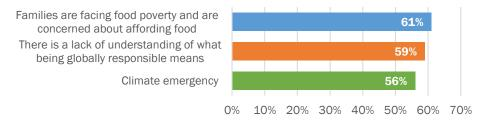
The increase in **food poverty** within the county could partly explain this increase. The number of emergency food parcels given to people in crisis by food banks is on the rise in Ceredigion, a trend also seen nationally. During 2019-20, Trussell Trust Food Banks distributed 1,962 food parcels to Ceredigion residents (this equates to 2.7% of the population), this increased to 2,165 in 2020-21, a 10% rise from the previous year<sup>ccii</sup>. This increase can be linked to the pandemic which has made it harder for people to afford to buy sufficient nutritious foods. The Trussell Trust also report that problems with the benefit system (such as delays, inadequacy and reductions), challenging life experiences or ill-health and lack of informal and or formal support are drivers behind the increase in demand<sup>cciii</sup>. This is in addition to the already established increases in living costs and poverty in the county.

Figure 7.30: Drivers of Food Poverty in Ceredigion



The Well-being Survey highlighted the level of concern amongst survey respondents regarding families facing food poverty and the affordability of food in the future. When asked – 'what concerns you most about your county's global responsibility in the future?' food poverty was identified as the top concern, with 61% of respondents selecting this answer (Figure 7.31).

Figure 7.31: Top 3 future concerns on the county's global responsibility



Source: Ceredigion PSB, The Well-being Survey (2021)

To tackle the growing food poverty crisis in Ceredigion a new Food Bank was established in Aberaeron. The Penparcau Hub has also set up a Penparcau Planting Project which aims to address food poverty in north Ceredigion by working with the local school, West Wales Housing and families to grow their own food and improve green spaces. However, further support and initiatives are required to tackle this issue, reverse the increasing trend and contribute positively to achieving **A Healthier Wales** and **A More Equal Wales**.

The cost of **physical inactivity** is estimated to cost the NHS approximately £1 billion a year. It is widely recognised that physical activity can prevent some of the key health issues in Wales, such as chronic conditions like type 2 diabetes, heart disease, many types of cancer, depression, anxiety, arthritis and dementia<sup>cciv</sup>. Physical activity guidelines recommend that adults should aim to do at least 150 minutes of moderate activity (e.g. brisk walking, riding a bike, dancing etc.) per week.

According to the National Survey for Wales, over half of adults in Ceredigion (63%) are meeting the physical activity guidelines, the highest proportion amongst all 22 local authorities. However, South Ceredigion report a lower prevalence of residents meeting physical activity guidelines (51.7%) than North Ceredigion (57.2%). Although, lockdown and COVID-19 restrictions had the potential to increase physical inactivity, a study by Sports Wales found that sport and physical activity in Wales kept to roughly the same levels during lockdown<sup>ccv</sup>.

Having access to leisure centres and gyms can enable and encourage us to take part in more sporting activities. Not only can exercise boost our physical health it is also extremely important for our mental health and well-being. CCVI In The Well-being Survey, 37% of respondents noted that not being able to take regular exercise was something that concerned them the most about being able to stay physically and/or mentally well in future.

There are 6 Leisure Centres in Ceredigion which offer a variety of activities and facilities for people of all ages. Table 7.5 below includes all 6 Leisure Centres in Ceredigion and weather they are run fully by Ceredigion County Council, or support by Ceredigion County Council.

Leisure Centre	Provider
Aberaeron Leisure Centre	Run by Ceredigion County Council
Cardigan Leisure Centre	Run by Ceredigion County Council
Lampeter Leisure Centre	Run by Ceredigion County Council
Aberystwyth – Plascrug Leisure Centre	Run by Ceredigion County Council
Calon Tysul Leisure Centre	Supported by Ceredigion County Council
Caron Leisure Centre	Supported by Ceredigion County Council

In 2018-19 there were approximately 5,201 visits to leisure centres per 1,000 population in Ceredigion. By 2019-20 this had increased to around 6,689 per 1,000 population. These trends indicated that the number of those visiting leisure centres in Ceredigion, was increasing before the COVID-19 pandemic.

The COVID-19 pandemic had a detrimental effect on accessibility to leisure centres in Ceredigion, many of the centres were recommissioned by the Health Board to be used as field hospitals or vaccination centres. Although by now, a majority of leisure centres have reopened in Ceredigion, some still remain closed. This said, Ceredigion Actif made sure that people of all ages were still able to stay active during this time and during lockdowns by providing a variety of online sport sessions. Additionally, Aberystwyth University was able to offer swimming facilities whilst the Plascrug Leisure Centre remained closed. CCVIII

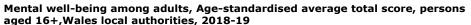
In The Well-being Survey, around 37% of respondents noted that "exercising more" or similar comments around taking exercise, staying active or keeping fit was something that they would want to do to improve their physical and/or mental well-being. Corresponding to this 13% of respondents noted that a greater availability of or access to leisure and exercise classes that are appropriate, affordable or free was needed in Ceredigion.

Mental illness is something that one in four adults will experience in their lifetime<sup>ccix</sup>. Looking after our **mental health** is just as important as looking after our physical health.

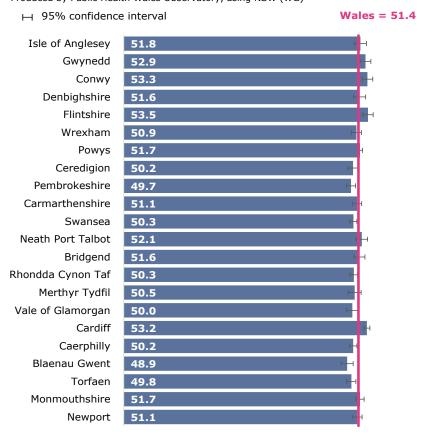
The number of **admissions to mental health facilities** in the HDdUHB has fluctuated between 750-900 admissions annually. During 2019-20, the number of admissions to HDdUHB health facilities dropped to 717, which is the lowest number of admissions since recording began in 2010, a decrease of 20.5% (or 185 admissions) from the previous year. It is unlikely that the reduction reflects a decrease in demand for mental health services, but is likely a consequence of service-led changes, such as closing some teams to non-urgent referrals or discharging patients to create inpatient capacity.

According to Public Health Wales, during 2018-19 **mental well-being among adults** in Ceredigion was worse than the national average (50.2 compared to 51.4). Figure 7.32 below displays mental well-being among adults across the 22 local authorities. Lower scores indicate lower mental well-being and higher scores suggest higher mental well-being. Ceredigion scores the 5<sup>th</sup> lowest (joint with Caerphilly) on mental well-being among adults.

Figure 7.32: Mental well-being among adults, age-standardised average total score, persons aged 16+, Welsh local authorities (2018-19)



Produced by Public Health Wales Observatory, using NSW (WG)



Source: Public Health Observatory (2019)

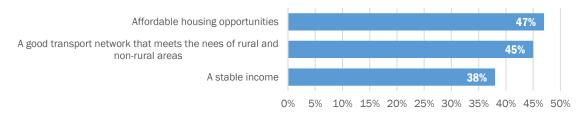
The COVID-19 pandemic is likely to have affected the well-being and mental health of residents in Ceredigion. Research by Cardiff University has found that there has been a decrease in psychological well-being in Wales since the first lockdown<sup>ccx</sup>. In addition, mental health problems are more severe in younger adults, women and those from areas of high deprivation. These findings are critical in planning for the upsurge of psychological distress that has been predicted to hit mental health services. However, updated data is required for Ceredigion to confirm whether this will unfold. This could have damaging impacts on achieving a society in which people's physical and mental well-being is maximised (A Healthier Wales).

## 7.7 Job, Career and the Economy

Having a job or a paid occupation is, for most people, an essential part of an adult's well-being. Employment provides the necessary financial means for people to live healthy and sociable lives, but can also provide a great sense of satisfaction and fulfilment. One of the major well-being benefits of work is that it provides the income which enables people not only to meet their basic needs but also to fully participate in social and cultural life.

Whilst being in paid employment may mean being more financially secure, the *type* and *quality* of work also matters to well-being. This is very visible in the findings of our engagement activity where we have already seen the increasing desire for more flexible working. 38% of respondents to the Well-being Survey identified having "a stable income" as one of the top three things they value the most in a prosperous community, but interestingly it was ranked only 3<sup>rd</sup> behind "affordable housing opportunities" and a "good transport network" (Figure 7.33).

Figure 7.33: Which three things do you value the most in a propserous community?

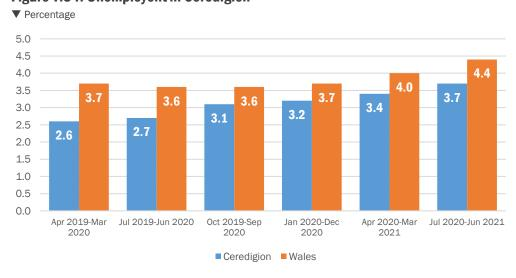


We also know from the chapter on *Youth* that job opportunities, particularly higher paid jobs, are a primary factor in young people's decisions to remain in Ceredigion or search for employment opportunities outside of the County.

The workforce in Ceredigion numbers around 38,000. Of these, 57.6% are employees and 14.9% are self-employed. Tourism, hospitality, agriculture and food services, along with education, are its largest employers. People in employment make up 49% of the population aged 16 to 64. This is a low proportion in relation to the rest of Wales and the UK, but is skewed downwards by the high number of non-working Higher Education students who account for 10% of the population, as well as a high proportion (18%) of retirees. However, this is off-set by a much higher than average proportion of self-employed people.<sup>ccxi</sup>

Both economic activity and employment rates have traditionally been below average in Ceredigion, but during the first half of 2021 both have increased and are currently above the national averages. (Figure 7.34). Conversely, unemployment in the county has been lower than average in recent years, with around 1,400 people (3.7% of the economically active) reporting themselves as unemployed. Although the unemployment rate has increased during the COVID-19 pandemic from 2.6% to 3.7%, it remains below the average for Wales (Figure). CCXIII Both the above average employment rate and below average unemployment rate point to the skills shortages currently being experienced in the economy both locally and nationally, particularly in hospitality and HGV drivers, but is being felt across all sectors. Local businesses in Ceredigion noted that the construction and agricultural sectors in Ceredigion are predicted to see a significant skills shortage in the future.

Figure 7.34: Unemployent in Ceredigion

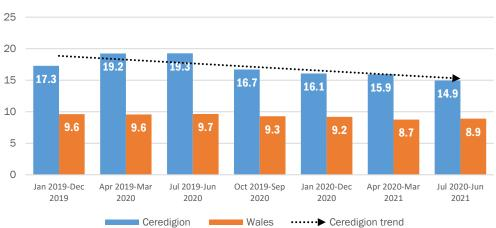


Around 2,200 people report that they are not economically active due to long-term illness or disability. It is likely that at least some of these may wish to work, if the right sort of opportunities were available, but as highlighted at the Ceredigion Disabled Persons Forum, there are other issues such as availability of public transport and accessibility of buildings that may determine whether they are economically active and seeking employment.

Ceredigion continues to have a much larger than average proportion of its workforce engaged in self-employment, but during the COVID-19 pandemic this has been decreasing from a peak of 19.2% at March 2020 to 14.9% at June 2021 (Figure 7.35). This equates to 2,100 less self-employed people in the local economy. Due to the nature of self-employment, it is difficult to identify the reasons for this, and in particular whether this is as a direct result of the pandemic or other unconnected factors. It is possible that the shift in employment has seen some of those previously self-employed becoming employees following the impact of the pandemic and moving to 'safer' employment. This would, at least in part, explain the anomalous increase in the employment rate. There are other unusual trends visible in the economic figures during the pandemic, and it is clear that these trends should continue to be monitored closely to provide intelligence and support the ongoing recovery.

Figure 7.35: Percentage self-employed aged 16-64

▼ Percentage



Career progression is more difficult in economies like Ceredigion where there is a very limited number of medium and larger sized businesses that can provide career paths. Aberystwyth University and Ceredigion County Council are two of the larger employers, but there has been a decline in public sector jobs in recent years. Less than 1% of Ceredigion's employers are 'medium sized' which employ between 50 and 249 people (Table 7.6). Increasing this number in the coming decades will be one of the main ways in which new and higher paid employment opportunities can be provided, along with greater career opportunities.

Linking this development to the expertise that already exists in the research and knowledge sectors of the economy provides a clear opportunity to achieve this aim. There is a feeling that the local economy has been over-reliant on the public sector in the past, and that the private sector will be essential for creating job opportunities and growing the economy in the future.

Table 7.6: The structure of businesses and organisations in Ceredigion

Main Indicator	Indicator Subset	Number
	Small	3,940
Dusinossos	Medium	25
Businesses	Large	5
	Total	3,965
Organisations	Public	40
	Private	3,925
	Voluntary Sector*	140
	Total	3,965

Businesses: UK Business Counts – enterprises by industry and employment size band, Inter Departmental Business Register (ONS), 2020.

Organisations: UK Business Counts – enterprises by industry and employment size band, Inter Departmental Business Register (ONS), 2020.

\*Voluntary sector = non-profit body or mutual association. These are counted within the Private Organisation total.

The key challenges facing the local economy are well-documented and can be summarised as the need to attract new businesses and grow existing businesses, create more and higher paid job opportunities, provide opportunities for younger people to remain in the county, and increase average earnings of the County in comparison to Wales as a whole.

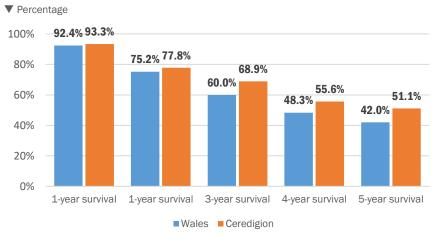
The demographics of Ceredigion are also changing. This Assessment has shown how the overall population of the county, and in particular the working age population (16-64), has been decreasing and is projected to continue to decrease over the longer term, bringing with it the challenges of meeting the future skills needs of the economy. The working age population is projected to decrease by 12.8% or 5,428 people up to 2043.

Job creation, and in particular higher paid jobs, featured highly in the results of our Well-being Survey, but was also raised as a key theme in every engagement event conducted in support of the Assessment. It was one of the main discussion points with private sector representatives at the Enterprise and Innovation PSB Project Group where the creation of higher paid jobs was linked to tackling many of the challenges, i.e. in providing opportunities for younger people to remain in the County, provide greater employment options, growing the economy and raising average earnings.

However, the local economy has many strengths and unique selling points from which to meet these challenges. For example, new business start-ups have some of the best **survival rates** across Wales (Figure 7.36), the workforce has much **higher than average skills and qualifications**, the **economy has grown** at a faster rate than the Wales average over the last five years, and the **knowledge economy is strong** with two highly-rated Universities.

In the latest Business Demography data for 2019, Ceredigion saw an increase in the numbers of new enterprises in the county and had a **positive net birth rate** for the first time since 2016. Cexiii Increasing the business birth rate will be a key focus in the coming years as drives to grow the economy take effect. Building on its existing strengths in food services, tourism and agriculture provides a strong foundation for development, but also taking advantage of opportunities in sectors such as environmental science and renewable energy production could place the economy in a unique position. There are currently 2,835 active enterprises in the county.

Figure 7.36: Survival of newly born enterprises in Ceredigion 2019



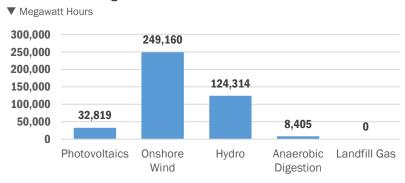
The feedback from our engagement events shows growing support for **developing the green economy** that places carbon reduction, resource efficiency and being socially inclusive at its core. This is understandable given the way in which Ceredigion residents strongly value their local environment – 68% valued "access to nature and green spaces" as the most important thing about their local environment in the Well-being Survey

The green economy provides an opportunity to reduce pollution, enhance energy efficiency and prevent the loss of biodiversity, and Ceredigion is in a position to embrace this due to its unique geographical location. Exactly one third of all respondents to the Well-being Survey stated that "a greener economy" was what they valued the most in a prosperous community, and over half (54%) said they would consider "improving energy efficiency and purchase green/renewable energy" to improve their local environment. Some of the written comments to the survey called

for the focus of economic development to be on the green economy and the type of training and jobs that it could bring to the county.

Wales as a nation is a centre for the generation of renewable energy – an estimated 25% of the electricity produced in Wales is from renewable sources, and this has been increasing in recent years as the drive to reduce carbon emissions continues. CCXV Renewable energy production is already important in Ceredigion - there are 2,415 renewable energy sites in the county, which are estimated to produce 447GWh (gigawatt hours) of electricity per annum (Figure 7.37). CCXVI

Figure 7.37: Renewable Electricty Generated (MWh) in 2020 in Ceredigion



The County has the highest percentage of its electricity consumption delivered by local renewable electricity generation. This is due in part to its relatively high amount of renewable energy production, including hydropower, onshore wind and photovoltaics. For example, the county is home to the Rheidol Power Station, the largest hydropower project in Wales, and it follows that Ceredigion has the largest hydropower capacity in Wales.

Continued investment in the County will be key to help ensure it remains attractive for local people and for newcomers alike. The Growing Mid Wales is a regional partnership and engagement arrangement between the private and public sectors, and with Welsh Government. The initiative represents the region's interests and priorities for improvements in the local economy, and creates a vision for the future growth of Mid-Wales. The £110 million of Welsh and UK Government funding will be used to generate further investment from the private sector to deliver local projects and increase the opportunity and prosperity in communities across the region.

Indeed, the results of the Well-being Survey present a very strong desire on the part of respondents to **support local businesses** and **buy local produce**. The written responses to the survey do not reveal exactly why there has been a sudden increase in support. One possible explanation is the impact of the COVID-19 pandemic which had a severe impact on the local economy and Ceredigion's staple industries of agriculture, tourism, hospitality and food services. It may also be that respondents were directly affected through loss of income and/or being placed on furlough and want to support others in their community.

When asked what respondents would consider doing to improve their own or their community's economic circumstances, the overwhelming majority (79%) stated "support local businesses", more than twice as high as the next response (Figure 7.38). The follow-on question which asked what support would need to be in place to do these things also focused on the level of support in place – 58% stated "help for existing local businesses" and was the highest ranked option (Figure 7.39). There was also a high level of support specifically for buying and using locally produced food. These were the things that respondents *valued the most in relation to Ceredigion's vibrant community (Q43)* and also what they *would most consider doing to improve their local environment (Q25)*.

Figure 7.38: What would you consider doing to improve your own or your community's economic circumstances?

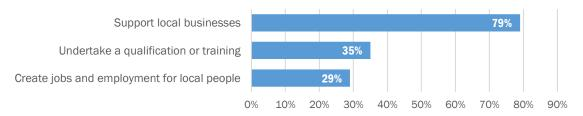
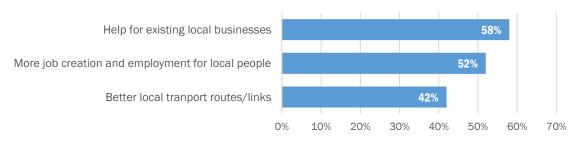


Figure 7.39: What support would need to be in place to do these things?



The challenges facing the local economy are twofold, in addition to the longer-term ambitions there is also the immediate recovery from the COVID-19 pandemic. The COVID-19 pandemic has had a significant impact on the local economy and continues to do so, but there are some tentative signs of recovery.

The impact of the pandemic was all pervasive, having a profound impact not only on our **economy** but also on **our heath** and on **the functioning of our society**. It is widely recognised that certain industries, such as tourism, accommodation, food services, and agriculture were all hit particularly hard during the pandemic. For example, virtually all tourism related businesses (97%) closed during the "lockdowns", not just in Ceredigion but nationwide, and contributed to the 7,600 furloughed workers across the county at the height of the pandemic in June 2020. CCXVIII

The mid and west Wales workforce witnessed staggering increases in their claimant counts when the pandemic first reached Wales. Ceredigion's increased by 108% between March and April 2020, while Powys similarly witnessed a sudden increase of exactly 100%. CEXVIII (The claimant count is the number of people claiming benefits principally for the reason of being unemployed). Younger people were **disproportionately affected** through the impact on employment, loss of working hours and income, the closure of tourism and hospitality sectors which tend to employ larger numbers of younger people, and more recently the impact on the cost of housing that has seen house and rental prices rise even higher.

In response, a total of 8,835 business grants were issued with a value of £49m to support Ceredigion's businesses and protect jobs in the county. CCXIX It is clear that as the recovery period continues, these impacts should continue to be monitored to support the recovery process. It is still not entirely clear, for example, what the actual impact of the end of the Coronavirus Job Retention Scheme (Furlough Scheme) at the end of September 2021 will be.

But there are some tentative signs of local economic recovery. For example, there has been a sustained decrease in the claimant count in Ceredigion since March 2021, falling from 1,925 to 1,375 by September, its lowest since the pandemic first reached Wales in March 2020. CEXT Although this is still much higher than pre-pandemic levels, it is one of the more visible and positive trends witnessed during the recovery phase. The anecdotal evidence from the tourism industry has been encouraging where some businesses have reported a strong summer season, partly driven by the desire of many to holiday within the UK this year.

The estimated numbers of job advertisements in Wales remained well-below pre-pandemic levels throughout 2020 and into 2021, and reflect the impact of the pandemic on the local and national economies. But at the end of April 2021 the pre-pandemic levels were exceeded for the first time and restrictions were eased and businesses began the road to recovery. As at the beginning of October, job advertisements in Wales had continued to increase and

reached their highest level since the pandemic began as the demand for labour and concerns about skills shortages began to emerge. ccxxi

The recovery will of course continue for the foreseeable future, and it is clear that the implications of the pandemic on the local economy need to continue to be monitored to provide intelligence to support the recovery effort and understand its longer term implications.

For example, the pandemic is likely to have resulted in a longer-term shift in **working patterns**, based around more **flexible and remote working**. These issues were explored at the Enterprise and Innovation PSB Project Group with members of the private sector in Ceredigion, where a combination of benefits and challenges arise with the changes in working practices that have been seen since April 2020.

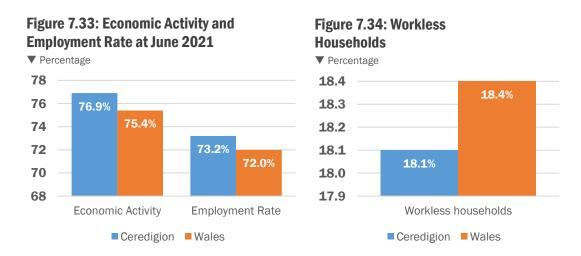
On the one hand, working remotely has made it more challenging to support employees who are struggling with their mental health as it is more difficult to ask for support, while managers may struggle to notice any concerns amongst staff in their care. On the other hand, members of the group also identified the benefits of flexible working where employees can work at times which are more suited to their home life, and positively impacting on their well-being. There was a feeling that flexible working has greater acceptance amongst employers, and that this can benefit an organisation and not negatively impact productivity.

#### **In-Work Poverty**

Poverty remains one of the biggest challenges for Ceredigion and the West Wales region. Although well-being is multifaceted, many well-being issues have their root causes in not having enough money to live, pay bills, raise children and lead healthy lives. The evidence for this can seen throughout this Assessment, whether it is life satisfaction, career prospects or educational attainment, poverty is a determining factor.

In-work poverty is a particular cause for concern, because whilst it is not a new issue in Ceredigion, it is likely to have been exacerbated in the last eighteen months by the COVID-19 pandemic through the loss of income and jobs during this period. Whilst we do not know for certain what the long-term implications of the pandemic will be, we do know that poverty is one of the biggest drivers of well-being in the County and across the region.

The employment rate and economic activity rate in Ceredigion are both better than average across Wales (Figure 7.33) yet there are almost a third of households (32.4%) living in poverty across the county. Poverty is defined as a household income which is less than 60% of the GB median, which in 2020 was £19,967. This, and other evidence such as the proportion of workless households being better than average in Wales (Figure 7.34), strongly points to in-work poverty being a particular concern.



We know that earnings and incomes are lower than average in Ceredigion – average annual gross pay is £1,637 lower than across Wales and the lowest in the West Wales region (Table 7.6), while incomes are over £400 lower than average across Wales. (Incomes are income not just from paid employment, but also from pensions and other investments). There is an increasing reliance on two or more earners in a household, and it is therefore not surprise

that households with only one worker are more likely to be in in-work poverty, and in particular lone parents and families with three or more children. Median incomes are lowest in Aberystwyth North where 37.8% of households are living in poverty, i.e. below 60% of the GB median income (Table 7.7 & Figure 7.35).

**Table 7.6: Comparison of Average Earnings across the South West Wales Region** 

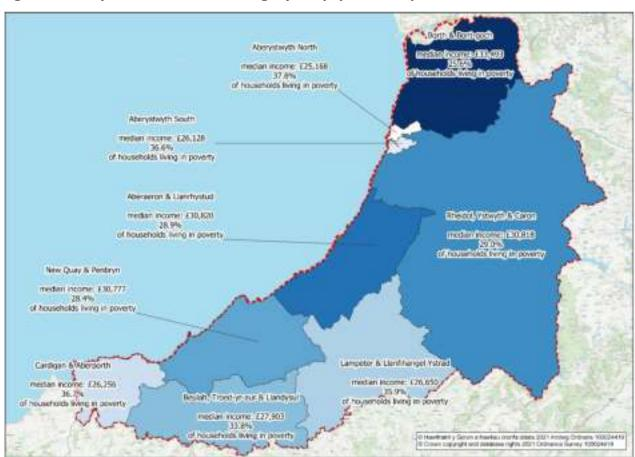
Area	Annual gross pay (Median)	Annual gross pay (Mean)
Ceredigion	£22,028	£24,412
Carmarthenshire	£23,669	£27,250
Pembrokeshire	£22,062	£26,466
Powys	£22,534	£24,244
Swansea	£23,164	£25,227
Wales	£23,665	£26,805
UK	£25,780	£31,590
Ceredigion as % of Earnings in Wales	93%	91%
Difference between Ceredigion and Wales	-£1,637	-£2,393

Source: ONS ASHE 2020, Table 8.7a Annual gross pay for all employee jobs by place of residence.

Table 7.7: Proportion of Households living in poverty by Community Area

Area	Median Income	% of households living in poverty
Borth & Bont-goch	£33,493	25.6%
Aberystwyth North	£25,168	37.8%
Aberystwyth South	£26,128	36.6%
Aberaeron & Llanrhystud	£30,820	28.9%
New Quay & Penbryn	£30,777	28.4%
Lapeter & Llanfihangel Ystrad	£26,650	35.9%
Cardigan & Aberporth	£26,256	36.7%
Beulah, Troed-yr-aur & Llandysul	£27,903	33.8%
Rheidol, Ystwyth & Caron	£30,818	29.0%

Figure 7.35: Proportion of Households living in poverty by Community Area



But low earnings and incomes do not drive poverty alone. Research shows that it is a combination of factors, and in particular access to affordable childcare, high housing costs and changes to tax credits/benefits. Affordable childcare has been identified as one of the main reasons for workless households, either preventing parents to reenter the workforce or increase their working hours. As identified in the Childhood Chapter, there are concerns in Ceredigion and West Wales over the affordability as well as the sufficiency of childcare provision. Housing costs in Ceredigion have continued to climb thanks in large part due to the mini housing boom created by high demand and limited supply in the last eighteen months. Average house prices for example, reached record levels of £218,911 in June 2021<sup>ccxxiii</sup> and the average first time buyer deposits are estimated to have increased by 25% since 2019. The impact on young people and first time buyers is particularly acute.

Tax credits are considered to be particularly effective at reducing the risk of poverty. The current Universal Credit system combines six social security payments, including Working Tax Credit and Child Tax Credit, into one payment. However, there are reductions to payments in the process such as no further payments for third or subsequent children, the ongoing freeze of most working-age payments and the lengthy wait times for initial payments which are often cited as causing severe hardship in the short-term. The combination of these factors, highlighted in Figure 7.36 appear to be the main drivers of poverty in Ceredigion. These drivers of income poverty among working households are also experienced on a national scale, as reflected in the 2021 Future Trends Report and are part of the Inequalities and Opportunities megatrend identified.

Figure 7.36: Drivers of Poverty in Ceredigion

Low earnings and incomes

Affordable childcare

Universal Credit Reductions

High Housing Costs / Housing Affordability

This can be seen in The Well-being Survey results where all four drivers featured prominently. For example, "Affordable Housing Opportunities" were considered the most valued thing in a prosperous community where 47% of respondents selected this option. Conversely, the "lack of affordable housing opportunities" was conversely the biggest concern when looking ahead in relation to a prosperous community where 62% identified this option.

**Table 7.8: Sample comments from The Well-being Survey** 

"Increase wages in-line with the real living wage"	"Too many jobs paying minimum wage, a great lack of variety of"
"Access to affordable childcare outside of core school hours. Alternatively, an option to reduce working hours. There is not much opportunity for part time work in this area with a decent wage. Wages in Ceredigion are low, however the cost of living is high. This needs to be addressed."	"More support, resources and funding is needed for childcare sectors/settings"

In Ceredigion, Poverty is indeed recognised as a major determinant of well-being, and the challenge is being met through a dedicated Sub Group of the PSB, which focuses on tackling hardship. In doing so, its contribution to the National Well-being Goals is greater than just creating a *Prosperous Ceredigion and Wales*, but rather the interlinked goals of being *Healthier*, *More Equal* and *Cohesive* which are derived from supporting those living in poverty in our county.

# 7.8 Workplace Well-being

The workforce in Wales spends up to one-third of their life at work. The desire to promote and support employee health and well-being including a good work-life valance and healthy lifestyle, has been recognised for many years. The benefits of achieving this are widely recognised as reduced stress levels, greater motivation, better morale, and increased job satisfaction.

Whilst schemes were already in place in Ceredigion to strengthen workplace well-being through the adoption of flexible working patterns and employer led well-being programmes, the need has increased significantly in the wake of the COVID-19 pandemic in order for the local economy, businesses and individual households to recover.

The written comments to The Well-being Survey demonstrated the range of flexibility required in the future workforce. On the one hand better help for those with disabilities to enter the workforce was requested, greater flexibility to allow people to access learning opportunities at more convenient times outside of working hours, along with the lack of childcare facilities specifically in Cardigan & Aberporth. Other initiatives include a more flexible working environment and active travel schemes focusing on reduced emissions, reduced travelling and creating a healthier work life balance.

Our engagement sessions also revealed the opportunities and challenges that exist during the recovery phase and beyond, as shown in Table 7.9 below. There is clearly a much greater awareness of employee well-being and from an

organisation perspective, and at the same time a greater acceptance of the benefits that flexible working can being to an organisation.

Table 7.9: Feedback from engagement events in relation to building resilience in the workforce in the future

Opportunities	Challenges
A greater awareness of employee well-being	Working remotely can be challenging
Employee well-being from an organisational perspective has moved up the agenda, this trend began pre-pandemic, however, the pandemic has helped to accelerate this.	Working remotely has made it more challenging to support people who are struggling with their mental health as they are not face-to-face.
Flexible working has improved	Social media needs to be used responsibly
Flexible working started to improve pre-pandemic, however, this has accelerated over the last 15 months. People can now work at times which are more suited to their home life, positively impacting on individual well-being.	Social media and digitization is a 'double edged sword'. It is a valuable tool, however, it needs to be used correctly and responsibly, for example providing accurate information.
Greater acceptance of flexible working	
There is now a greater acceptance that flexible working can benefit an organisation and does not impact negatively on productivity.	
Utilising social media to support well-being	
Social media is being used as a platform for people to gain improved support in relation to well-being issues.	

This is reflected in the Welsh Government's aim to have 30% of Welsh workers working at, or near to home in the future, and to support organisations towards a longer-term shift to more people working remotely, and realise the benefits for workers, local communities and the environment. CCXXXVI

More recently, discussions in the Senedd have considered the possibility of piloting a four-day working week in Wales to extend the anticipated benefits. The result is a noticeable move at a national level to making fundamental changes to the way we work to achieve the national well-being goals for future generations. For Ceredigion, it presents the opportunity to make a concerted move towards creating a more flexible and resilience workforce and building the future for the county we want.

# Summary of themes: Adulthood



The number of people attending or participating in **arts, culture or heritage** activities is declining in Ceredigion. Despite the decline in visitor numbers, The Well-being Survey demonstrates that people value the role that arts and culture plays in their lives.

Ceredigion residents are the most **satisfied with their local area** as a place to live across Wales. However, just under 1/5th of residents feel that they can **influence decisions**. More needs to be done to work co-productively with communities to ensure their **voices are heard**.

**Hate crime** incidents have increased across the Dyfed-Powys region during 2020-21, which may partly explain the decline in perceptions of safety.

The decline in **Welsh speakers** presents one of the most significant challenges to the socio-cultural and economic landscape in Ceredigion. Opportunities to learn Welsh or improve existing Welsh skills are essential, as are the ongoing initiatives to promote the use of the Welsh language

To enable a well-connected Ceredigion, greater **public transport availability**, better **digital connectivity** and shorter distances to **access services** is required. We must ensure that certain groups are not are not disproportionally affected by these challenges and that the infrastructure can support and adapt to the new ways of working.

**Access to nature and green spaces** emerged as the key priority during our engagement with the general public on the environment. Further work is required to encourage and enable people, without a private outdoor space, or through lack of transport or disability to access public green space in their communities.

The **Climate and Nature Emergencies** combined are the greatest challenges of our time. Rising temperatures, flooding, coastal erosion, ash dieback, increase in ammonia air pollutions and phosphate levels, and biodiversity loss are the key challenges that Ceredigion faces now and in the future. Ynys Las and Borth are particularly at threat from rising sea levels and coastal erosion.

The declaration of the **climate emergency** and **nature emergency** is a significant positive step that underlines the urgency with which we must tackle the problem our county and the world faces.

Additional support for first time buyers, better quality and more **affordable housing** and an increase in **better paid jobs** will be required in the future in order to make buying or renting a home more affordable for local people in Ceredigion.

Encouragingly, the number of alleged victims of **emotional and psychological abuse** and **domestic abuse** has decreased in Ceredigion since 2016-17. However, **violence against the person** is increasing.

**Work-life balance** featured prominently in The Well-being Survey. Mental health and well-being support and flexibility of working will need to continue in order to build resilience within the workforce and improve well-being.

It is likely that the number of **unpaid carers** will increase in the future. Continued recognition of the vital role played by unpaid carers and effective support services to prevent carers from reaching crisis point will be needed.

**Smoking rates** and **alcohol consumption** in Ceredigion will need to be carefully monitored to ensure that they do not deteriorate long-term following the pandemic.

The COVID-19 pandemic is likely to have affected the **well-being and mental health** of residents in Ceredigion, who already have the 5th lowest score for mental well-being across Wales.

**Poverty** remains one of the biggest challenges for the county. Low earnings and incomes, affordable childcare, Universal Credit reduction and high housing costs/ housing affordability are the drivers of poverty in Ceredigion.

Better **quality** of, and **access** to **health care services** was one of the most important things identified by survey respondents to maintain their physical and mental well-being

Greater **availability** of, and **access** to, **affordable leisure services** in Ceredigion was key to improving the physical and mental well-being of our survey respondents

Ceredigion has some of the best business **survival rates** across Wales, the workforce has much **higher than average skills and qualifications**, the **economy has grown** at a faster rate than the Wales average over the last five years.

Ceredigion's residents have a strong desire to support local businesses and buy local produce

**Renewable energy production** is an important part of the green economy in Ceredigion

The key challenges facing the local economy to attract **new businesses** and **grow existing businesses**, create more and **higher paid job opportunities**, provide **opportunities for younger people to remain in the county**, and **increase average earnings** of the County in comparison to Wales as a whole.

There is a need to monitor the **impacts of the COVID-19** on the economy to support the recovery and provide insight into future trends.



# **Older People**



In this chapter: Ageing Well, A Suitable Home, Needing Help, At the End

#### 8.1 Ageing Well

#### **Continuing to Work**

Ceredigion has an ageing population, a trend which is set to continue. The 2020 mid-year population estimates show that 18,668 or 25.6% of Ceredigion's population were aged 65+. CEXXVII Although the overall population is projected to decrease in Ceredigion over the next 25 years, the 65+ age group is expected to grow to 22,362 and account for 32.5% of the overall population. CEXXVIII

Table 8.1 below demonstrates the demographic changes that the county is expected to see over the next 20 years. As mentioned in previous chapters, the number of children (0-15) and working age population (16-64) is expected to decrease, whilst a significant growth in the 65+ age group is expected, increasing by 23.7% (+4,305) by 2038 (see Table 8.1).

Table 8.1: Projected population change by age group (2018-2038)

Age group	Base year	Projection year		2018-2028		2018-2038	
	2018	2028	2038	number	percent	number	percent
Children (0 to 15)	10,950	10,080	9,310	-870	-8.0%	-1,640	-15.0%
Working age (16 to 64)	43,850	40,075	37,530	-3,775	-8.6 %	-6,320	-14.4%
65+ age group	18,195	20,425	22,500	+2,230	+12.3%	+4,305	+23.7%
Total	72,990	70,585	69,340	-2,505	-3.4%	-3,650	-5.0 %

Source: Welsh Government, 2018-based Local Authority population projections. Note: figures may not sum due to rounding.

This is a nation-wide trend and is being driven by changing demographic patterns, such as, reducing fertility rates, increasing life expectancy and the ageing of the significant birth cohort of the 1960s baby boomers, who in 2028 will be aged 64 to 82.

The challenges brought about by an ageing population are multifaceted. Figure 8.1 below demonstrates one of the challenges that Ceredigion faces, brought about by a shrinking workforce and an ageing population.

Figure 8.1: Ceredigion's projected dependency ratio (2018-2042)

#### Dependants per 1,000 person of working age

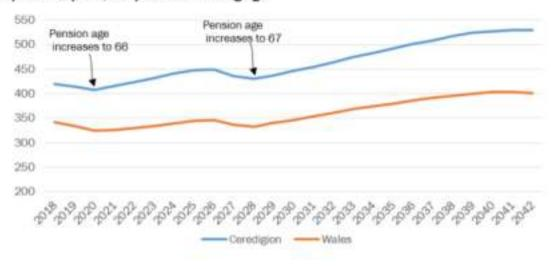


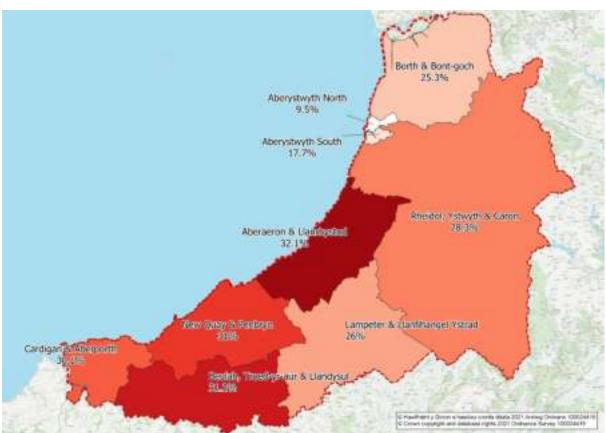
Figure 8.1 highlights the increase in Ceredigion's old age dependency ratio (OADR), that is, the number of state pension age per 1,000 people of working age (16-64). Although this presumes that people under 15 and over 65 years are outside of the labour force and that all working people are in employment, it does provide an indication of how the population will change, which is important to understand when planning for the needs of different age groups.

The number of dependents per 1,000 is much greater in Ceredigion compared to the all-Wales average. By 2028, the state pension age will rise to 67, however, the OADR in Ceredigion is still projected to increase from 419 dependents per 1,000 to 430 per 1,000 in 2028. Longevity is something to celebrate, it means more time spent in retirement for most, which provides the opportunity to try new things, spend time with family and live the life we chose to live. However, the increasing OADR has important labour market implications, in addition it is expected to place a greater demand on our local public services. This raises questions about the sustainability of the current models of working and care provision in Ceredigion.

As reflected in the 2021 Future Trends Report, the ageing population is a nation-wide trend which interacts with other trends relating to the health and economy. It is expected that further resources will be required to fund the changing needs in the population, such as, changing housing and health needs. It is likely that this trend will result in changing working and life patterns in the future. Here lies both an opportunity and a challenge – we need to maximise the potential of our growing older population in Ceredigion and address the barrier that prevents some from living well.

Figure 8.2 shows that Aberaeron and Llanrhystud currently have the highest proportion of people aged 65 and above at 32.1%, while at the other end of the scale Aberystwyth North has the lowest proportion at 9.5%, which likely due to the large student population in and around Aberystwyth University. The proportion of responses to The Wellbeing Survey were representative of the current 65+ population at 25.3%.

Figure 8.2: Percentage of 65+ population by community area



Older people tend to have higher levels of life satisfaction. According to the National Survey of Wales, those aged 65+ are the age group that are most satisfied with their 'life nowadays'. ccxxix

Older people find satisfaction from working, the same as any other age group, but often older workers will look for employment that is meaningful, flexible, intellectually stimulating, sociable, age-inclusive and understanding of health conditions and/or disabilities. We know that keeping active is a key contributor to maintaining independence and well-being.

Research suggests that maximising working opportunities for older people can have profound impacts on their health and well-being. Offering older people rewarding employment can reduce the risk of developing serious health problems, improve well-being and give a sense of purpose. CCXXX

The concern around an ageing population is that local services, particularly healthcare services could be placed under severe pressures in the future, but a healthier population means less impact on health services now and in the future.

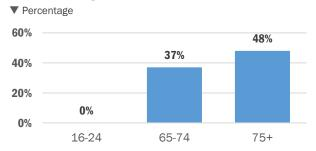
In the year ending June 2019, the economic activity rate within the 65+ population was 15.2. By the year ending June 2020, this had decreased to 10.8, it is likely that the COVID-19 pandemic has affected the economic activity rate within the 65+ population, as this age group was more at risk from becoming seriously ill from the virus. In the year ending June 2021 the economic activity rate within this age group had increased slightly to 11.6.

The state pension age is gradually increasing for both men and women and is currently 66. However, by 2028 it will rise to 67. CCXXXI This means that many people will have to work for longer in the future before being able to access their state pension, but at the same time this will create more employment opportunities for the 65+ population to remain in the workforce.

Concerns were raised in The Well-being Survey by 22% of the 65+ respondents, that in the future employers/education providers would not be prepared to make reasonable adjustments for employees of different ages, sexes, genders, races, backgrounds, beliefs and/or who are disabled.

Recently, it is becoming more common to require good digital skills in order to get a job. This has increased even further since the beginning of the COVID-19 pandemic as much of the workforce were asked to work and communicate remotely, away from offices. The 65+ population are less likely to have basic digital skills. CCXXXIII The National Survey for Wales shows that 48% of the 75+ respondents noted that although they were internet users, they had less than three basic digital skills, compared to 37% for the 65-74 population and none for those aged 16-24. CCXXXIII In the UK, up to 79% of the 65+ population are non-internet users, in comparison to the 16-24 cohort, where just 1% are non-internet users.

Figure 8.3: Proportion of population with less than 3 digital skills



The lack of digital skills could be a barrier to continuing to work post 65, although across the county there are training opportunities available to the general population to help older people in particular to improve their digital skills, such as through Dysgu Bro, which offers a range of courses for adults to improve their skills.

Volunteering rates tend to be higher in rural areas such as Ceredigion and older age groups are also more likely to volunteer. Around 30% of people aged 65-74 volunteer in Wales, compared to 24% in the 24-44 age cohort. This is a slight decrease from 35% in 2017-2018. CCXXXXV

In The Well-being Survey 38% of the 65+ respondents stated that they volunteer in Ceredigion, with 33% saying that they would consider joining a community/volunteer group to help achieve good community cohesion in their neighbourhood.

Volunteering has many well-being benefits such as helping to reduce social isolation amongst the older age groups and those in more rural communities. The numbers shown may have decreased due to the COVID-19 pandemic as older people were considered more at risk of becoming critically ill from COVID-19 and may not have felt confident to volunteer at this time.

Ceredigion's Enterprise and Innovation Project Group, made up of representatives from the private sector and local businesses identified both challenges and opportunities from an ageing population, combined with the loss of skills due to the corresponding decrease in the working age population. This was also echoed in The Well-being Survey where 44% of respondents said they were concerned about the so called 'talent drain' to other areas/counties.

Consultation carried out during the winter of 2020/21 revealed that there was recognition amongst the business community of the value of the 65+ remaining in the workforce and having the opportunities to do so. In particular, was the ability to pass on their skills and experiences to future generations, as well as filling immediate gaps in the county's skills needs. This was expressed in the following response:

Nearly 25% of the population of Ceredigion is 65 years old or over. Many of these people will possess very useful skills which can be shared with the community in an intergenerational way but need an organised way to do this. This could be on a mentoring basis and could cover anything from business support to passing on agricultural skills to the next generation of entrepreneurs. By harnessing the expertise and a lifetime of skills, of the over 65s to pass on to younger generations, you are enhancing the community, where everyone is valued.

written response to The Well-being Survey

More recently, in The Well-being Survey, almost half (46%) of the 65+ respondents said that they would like to use their skills/knowledge/experience to help others in their community. Creating the conditions for this to happen, such as training opportunities in digital skills and removing the barriers such as ageism, open up opportunities to tackle the economic challenges that lay ahead in terms of decreasing working age population, and also the opportunity for many to remain actively engaged in the economy post 65.

#### Case Study ▶

#### **Keeping Heathy by Keeping Active**

In 2019, Aberystwyth University held a one-day event to promote health and well-being for older adults in Ceredigion. Organised by the Well-being and Health Assessment Research Unity, the event aimed to raise awareness of health and physical exercise among the over 60s and to give older adults an idea of how their physical fitness compares to their peers. The event was a huge success with an overwhelming positive response from older adults who came from all over Ceredigion to engage in the event.

#### 8.2 A Suitable Home

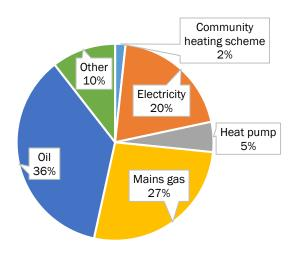
**Suitable and affordable homes** for older people are important determinants of health and well-being. Well-designed communities reduce health risks for older people, promote independency and well-being, whilst subsequently offering the potential to reduce social and health care costs<sup>ccxxxvi</sup>. Whilst, unsuitable housing can lead to ill health, such as pneumonia, hypothermia, fractures from falls, asthma and mental health issues. It is estimated that inappropriate housing for the elderly costs the NHS £624 million per year and is expected to rise to nearly £1 billion by 2041<sup>ccxxxvii</sup>. The ageing population of Ceredigion poses a significant challenge to policy makers and planners if we are to provide older people with suitable and affordable homes that can cater for their needs.

Much of the **housing stock in Ceredigion is inadequate** due to its old age which makes it difficult to heat and adapt to improve the safety and energy efficiency, as a result, Ceredigion residents have higher energy costs. In 2019, the median estimated energy cost per year in Ceredigion for existing flats was £651 and £1,158 for existing houses, both of which are significantly above the national average (£525 for existing flats and £907 for existing houses) ccxxxviii. It is very likely that these figures will have increased due to the current UK energy crisis. This will have an adverse impact on older people, particularly those already living in fuel poverty, as heating usually needs to be at a higher temperature and left on for longer hours.

Furthermore, a high proportion of Ceredigion's households are located off the main gas network, which leaves residents reliant on more expensive fuels such as oil, electricity or LPG and dual fuel tariffs. Figure 8.2 below highlights the main types of heating methods used by dwellings in Ceredigion. In-line with the UK plan to be net zero by 2050, the UK government has begun to phase out oil boilers so no new ones can be installed post-2025, which

poses a significant challenge to Ceredigion and its communities, where over a third (36%) use oil as their main type of fuel.

Figure 8.4: Estimated proportion of dwellings by main type of fuel type or method of heating used in central heating in Ceredigion (2019)

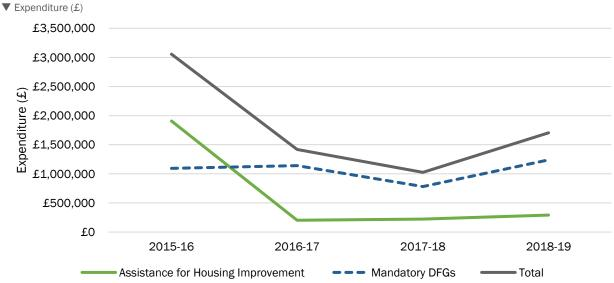


Community heating scheme • Electricity • Heat pump • Mains gas • Oil • Other

Source: ONS (2020)ccxxxix

There is a growing desire to live at home and maintain independence as we age. To facilitate this, financial help is provided by the local authority to owners and tenants in Ceredigion for home improvements. Mandatory Disabled Facilities Grants (DFGs) are also paid by the local authority to help towards the cost of adapting a home to enable a disabled person to live there. Figure 8.3 below displays the overall expenditure on all types of assistance for housing improvement, including Disabled Facilities Grants between 2015 and 2019.

Figure 8.5: Total expenditure on all types of assistance for housing improvement, including Disabled Facilities Grants in Ceredigion (2015-2019)



Source: Stats Wales (2020)ccxlccxli

Expenditure in 2018-19 was higher than the totals for 2017-18 and 2016-17, but lower than the totals for 2015-16. During 2018-19, the overall expenditure on assistance for housing improvement (including DFGs) was £1.7 million, which is the highest increase out of the 22 local authority areas from the previous year (increased by 66% or £680,000). This increase could be partly linked to the increase in Occupational Therapy Staff, resulting in a greater

number of improvement recommendations. Furthermore, 131 Mandatory Disabled Facilities Grants, with a total value of £1.2 million were completed by Ceredigion County Council during 2018-19, this represents almost three quarters of all spending (73%) on housing improvements. Taking into account the number of dwellings that received assistance in each local authority area, Ceredigion was the local authority with the third highest rate of spending (£48,500 per 1,000 dwellings) across Wales.

Currently, housing options in Ceredigion range from **general needs housing** with or without some degree of support (aids and adaptations, telecare, floating support, meals at home etc.) to **Sheltered Accommodation** (purpose built self-contained flats and bungalows with help available if a problem should arise), **Extra Care Housing** (similar to sheltered housing, however, they can provide on-site carers to assist with personal care). For some it may not be possible for them to remain safely living at home, therefore **Residential Care** and **Nursing Care** is offered.

According to the Housing Lin report, current provision of **housing for older people** (this includes social sector sheltered and age-exclusive housing and private sector retirement housing) in Ceredigion is significantly below the national average and ranks 22 out of the 22 local authority areas in Wales<sup>ccxlii</sup>. **Housing with care** (includes extra care schemes) is slightly below the national average. At present there are two Extra Care Housing facilities in Ceredigion, Maes Mwldan in Cardigan and the newly built Maes Y Môr facility in Aberystwyth. These concerns were highlighted in The Well-being Survey when respondents were asked wh*at needed to be put in place to improve their physical and/or mental health*, outlined in Figure 8.5.

Figure 8.6: Summary of main themes when survey respondents were asked – "what needed to be put in place to improve their physical and/or mental health"

Better access to health and social care for rural communities

Increased provision and capacity of community carers

Alternative accommodation to Residential Care for older people Funding to adapt my home to meet my health needs

Source: The Well-being Survey (2021)

There is better provision of **Residential Care** and **Nursing Care** in the county, however, it is still slightly below the national average. Despite Ceredigion's ageing population, future demand for Residential Care is expected to decline due to an increase desire for Housing with Care (a shift towards independent living). Whilst, it is expected that there will be an increase in the need for Nursing Care given the growing cohort of older people in Ceredigion with complex needs (including severe dementia). Table 8.1 below indicates the estimates future need (units/beds) in Ceredigion up to 2035.

Table 8.2: Ceredigion's estimated future need (units/beds) by accommodation type up to 2035

	2020	2025	2030	2035
Housing for Older People	187	342	450	544
Housing with Care	52	83	107	143
Residential Care	-6	43	54	66
Nursing Care	76	153	206	251

Source: Housing LIN (2018)

A higher level of provision is needed in Housing for Older People, Housing with Care and Nursing Care in order to match the aspirations of the Welsh Governments Older People's Expert Housing Panel report, and to meet the older people's preference to staying independent and living in their home. The development of the Cylch Caron Integrated Resource Centre in Tregaron and Maes Y Môr (extra care scheme) in Aberystwyth will help to address this need.

Maes Y Môr opened for applications in the summer of 2021, the facility will provide a supportive community of 56 apartments, allowing people to live in their own home with access to 24 hour on site care and support.

The **cost of residential and nursing care** is expensive. In Ceredigion, the weekly cost for residential accommodation in local authority homes is £644-£686<sup>ccxliii</sup>, which is similar to the national average (however, fees may differ for private residential accommodation). The Local Authority pays £668-£711 per week to the Nursing Homes in Ceredigion (run by the Independent Sector), although the cost may be higher than that paid by the Local Authority<sup>ccxliv</sup>. The amount an individual needs to pay for residential or nursing care depends on their financial circumstances.

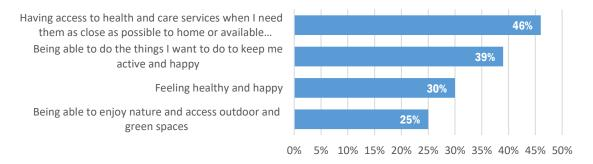
During 2019, the Welsh Government increased the capital threshold from which care home residents have to self-fund from £40,000 to £50,000. There are significant weaknesses in the data, however, it is believed that self-funders make up 30% of the care home population across Wales<sup>ccxlv</sup> (further data is needed at a local level to understand the proportion of self-funders in Ceredigion). This group could expect to pay on average a substantial sum of £33,500 - £37,000 per annum for a residential or nursing home in Ceredigion. However, it is important to note that the allowance in Wales is much higher than across the UK, and double the threshold of £23,250 in Northern Ireland and England.

#### 8.3 Maintaining Independence

Keeping active and staying connected are also known to improve health and quality of life for older people. There is strong evidence that people who are active have a lower risk of heart disease, stroke, type 2 diabetes, some cancers, depression and dementia. In order to reduce the risk of mental illness, and be able to go out and stay independent well into old age, older people are being advised to keep active. The dangers of reduced inactivity are higher rates of falls, obesity, heart disease and early death compared with the general population.

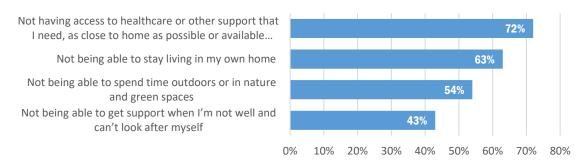
The desire to remain active in order to maintain physical and mental well-being was reflected in the results of The Well-being Survey, where 39% of respondents aged 65 and over said they valued being able to do the things they want to keep them active and happy, which was the second highest response behind access to health and care services (46%). This was followed by feeling healthy and happy (30%), and being able to take advantage of enjoying Ceredigion's many opportunities to enjoy the outdoors and green spaces in order to remain active (25%). These are similar results to those across all age groups, indicating that future generations also recognise the importance of, and share the desire to, remain active as they grow older.

Figure 8.7 Aged 65 and over - which three things do you value the most in relation to your physical health and/or mental well-being?



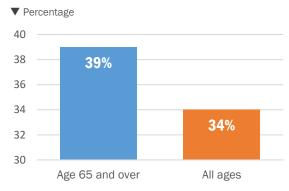
The things that concern Ceredigion's residents the most with regard to staying physically and mentally healthy over the next ten years are access to healthcare and support nearby, mentioned by almost three quarters of respondents (72%), followed by not being able to live in my own home (63%) and then not being able to spend time outdoors or in nature and green spaces (54%). These results are mirrored in the findings across all ages.

Figure 8.8: Aged 65 and over - thinking ahead over the next ten years, what concerns you the most about being able to stay physically and/or mentally well?



As we get older, most people want to stay in touch with society – their community, friends and neighbours – and being active can ensure they keep doing that. Amongst the 65+ age groups in Ceredigion, 39% told us in The Wellbeing Survey that they already volunteer in a wide range of activities, from sports and local community groups, to litter picking and actively engaging in local democracy through town and community councils. This is higher than across all ages in Ceredigion (34%). It is this age group that also report greater levels of life satisfaction, possibly linked to having more time to contribute to community activities.

Figure 8.9: Percentage of respondents who volunteer



Ceredigion has a very active and well-organised third sector. There are many volunteering opportunities and the countless opportunities for outdoor activity provides many opportunities to follow active pursuits later in life. The valuable life skills and experience of older people mean their contributions to community life, in whatever capacity, are particularly valuable. Clearly, the provision of opportunities to volunteer, be active in the local community and keep in touch with others are all essential in achieving a healthier and cohesive Ceredigion, now and in the future. For older people specifically, these opportunities clearly play a vital role in not only health, but also maintaining independence.

For people with a disability in Ceredigion, **accessibility** was the most important issue highlighted in maintaining independence at any life stage. Our workshop with the Ceredigion Disabled Person's Forum revealed the need for better access to the town centres, shops, footpaths, disabled toilets, restaurants and other venues. Buildings without level access and disabled parking were identified as particular barriers to accessing venues and services. The lack of adequate **public transport** was also high on the list of factors that determines well-being, and for many this is the only form of transportation they have.

#### 8.4 Needing Help

#### **Dementia and age-related conditions**

Ceredigion has an ageing population and this trend is set to continue over the next fifteen years. Getting older means being at increased risk of developing a long-term illness, such as dementia, high blood pressure, arthritis and sensory loss, ccxlvi and result in us needing more support from others as we get older.

Dementia and Alzheimer's was the third most common cause of death in Ceredigion between 2013 and 2020. Approximately 65 people died per year from dementia and Alzheimer's disease in the county, equating to around 8.2% of deaths each year during this period. CCXIVII

Dementia is a term used to describe symptoms that impact memory, performance of daily activities and communication abilities, while Alzheimer's is the most common form of dementia and symptoms usually worsen over time. CCXIVIII People living with both conditions can often require significantly more support.

According to the West Wales Care Partnership, in 2020 there were 1,322 people aged 65+ living with dementia in Ceredigion. By 2035, this number is projected to increase significantly to 1,993. CCX This is a key local and regional issue for West Wales, as similar increases are projected across the region, see Figure 8.9. The total number of people living with dementia is expected to increase by 58% across the three counties by 2035. CCI

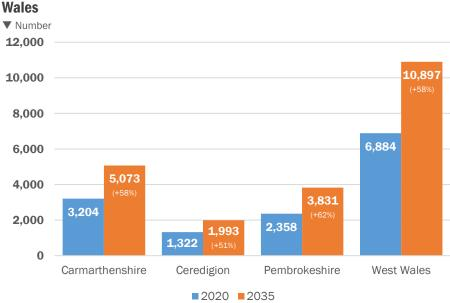


Figure 8.10: People living with dementia aged 65+ in West

Early onset dementia in people aged under 65 is also higher than average in Carmarthenshire, Ceredigion and Pembrokeshire. When added to other conditions related to ageing, this will place greater pressure on existing services and increase demand for support and care in the future, both of which need to be sustainable over the longer term.

Indeed, "not having access to healthcare or other support" was the single most important thing identified by Ceredigion respondents aged 65+ when looking ahead at how to maintain their physical and mental well-being over the next ten years. This was the same priority across all age groups. "Not being able to get support when I'm not well and can't look after myself" also featured highly on the list of concerns, see Table 8.2.

Table 8.3: Q34 'Thinking ahead, over the next ten years, what concerns you the most about being able to stay physically and/or mentally well?' (Aged 65+ responses)

Not having access to healthcare or other support that I need, as close to home as possible or available through technology	72%	
Not being able to stay living in my own home	63%	
Not being able to spend time outdoors or in nature and green spaces		
Not being able to get support when I'm not well and can't look after myself	43%	
Not being able to take regular exercise	36%	

62.7% also said not that 'not being able to stay living in my own home' was something that concerned them when thinking about the next 10 years. It is well known that, in general, older people want to continue living in their own homes and this is reflected in the results to The Well-being Survey. But as needs intensify, demands on health and social care increase until remaining in one's home is no longer possible and the move to a more suitable home is considered.

In Ceredigion, the demand for extra care housing has been increasing and is likely to continue. In Aberystwyth, Maes Y Môr is a new extra care housing scheme providing housing, 24 hour on-site care and a range of opportunities for social interaction and enjoying shared interests as part of supporting our older population. The link between keeping active and one's well-being is reflected in these schemes that take into account the specific needs of people in this age group.

Consultation conducted during 2020 around another proposed scheme at Cylch Caron in Tregaron, reflected the growing interest in, and demand for, additional housing support for older people. Call Ultimately, this will mean that the health and social care needs of the older people will increase and the need for more suitable accommodation will grow. Meeting these needs will be essential to ensure that we are able to continue living active and happy lives well into older age.

#### **Staying Connected**

Loneliness and social isolation in older adults are serious public health risks and are linked to other serious medical conditions. But the two are not the same thing - loneliness is the feeling of being alone regardless of the amount of social contact, while social isolation is a lack of social connections. Social isolation can lead to loneliness in some people, while others can feel lonely without being socially isolated.

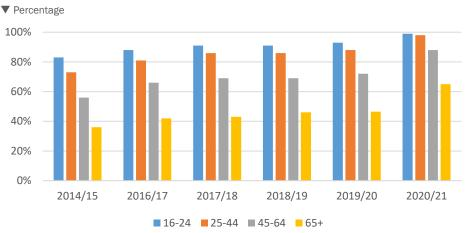
Social connectedness is therefore crucial to ageing well, but given the largely rural nature of Ceredigion, staying connected can be challenging, particularly for older people who may not have access to transport or digital connectivity, or may not be able to leave home due to an underlying health condition.

We know from the National Survey for Wales that any age group can be affected by isolation and loneliness including the very young, but concerns over the impact of COVID-19 are of a particular concern for older people, who may be more vulnerable and concerned about leaving home.

Reliable data on a local level is not available for either social isolation or loneliness, but there is much evidence referring to the impact of isolation regionally and nationally.

While older people identify as having less digital skills, the numbers of people aged 65+ using the internet *several times a day* has been increasing since 2014/15, but remains much lower than all other age groups (Figure 8.10). Calification Staying connected digitally can also be difficult because of the rural nature of Ceredigion as there are around 12% of households that do not have internet access. Calification For some digital communications is an essential means of remaining connected, as demonstrated by the 49% of the 65+ responses who thought that digital connectivity was one of the three things they valued most in a prosperous community in The Well-being Survey.

Figure 8.11: Use of internet 'several times a day' by age cohort and year



Physical Transport can also be a challenge for some of Ceredigion's residence in staying connected with others. As we get older our health and/or our confidence may prevent us from being able to drive, placing a greater reliance on public transport and which provides limited services from the most rural locations in Ceredigion.

The responses to our engagement events highlighted this as a particular concern – In The Well-being Survey 62% of respondents aged 65+ identified "a good transport network that meets the needs of rural and non-rural areas" as the thing they valued the most in a prosperous community. When asked to look ahead at the challenges in relation to a prosperous community, over slightly more than half (50.2%) identified "a good transport network" as being a concern. The Ceredigion Disabled Persons Forum also highlighted public transport as not being adequate to meet the needs of many people, and was a major barrier to travelling, accessing services or attending recreational events.

#### 8.5 At the End

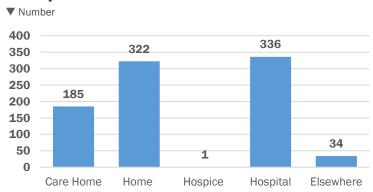
In 2020 there were 877 deaths registered in Ceredigion, and on average there have been around 796 deaths each year between 2013 and 2020. The leading causes of deaths in the county is cancer, with an average of 217 deaths per year, followed by heart diseases and dementia and Alzheimer's disease. Figure 8.11 shows the average top 3 causes of deaths in Ceredigion. Ceredigion. Deaths attributed to COVID-19 in Ceredigion were relatively low at 36, and reflect the way in which the numbers of cases were minimised during 2020.

Figure 8.12: Top 3 causes of death in Ceredigion

Cause of death	Average deaths per year (2013 – 2020)	
All Causes	796	
Cancer	217	
Heart Diseases	101	
Dementia and Alzheimer disease	65	

Figure 8.12 shows the number of death registrations by location in 2020 in Ceredigion. Unsurprisingly, hospitals had the most death occurrences in 2020 followed by those at home with 322. More are more people are wishing to receive care at home and die at home. Being at home is where most people feel happiest and most comfortable, having to leave home can be a traumatic experience, especially as we get older. cclv

Figure 8.12: Death Registrations in Ceredigion in 2020 by location



As we get older or when we have a long term illness, it is more likely that we need some sort of care or end of life care in place. Sometimes family members are able to provide care for their loved ones, but this is not always the case. According to Money Advice Service, it is recommended to budget at least £30,000 per year for full-time care during the day, which is likely to be prohibitive for many in Ceredigion given that the average household income is just £26,605. CCIVII

Another option for older people and/or people with a long term illness, are care homes. In Ceredigion there are around 22 nursing and care homes, which offer care for older people and adults with a long term illness or disability. On average the weekly cost for someone living in a residential care home is £704, whilst the average cost of a nursing home is £888 a week. cclviii

For many, the costs noted above will make it impossible for people to be cared for in a home, without financial support. This highlights the specific problem faced by people living in poverty in Ceredigion when needing care. There is help available from Local Authorities to meet costs, but this can be a long and complicated process. cclix

Ceredigion's ageing population may place greater pressures on care and nursing homes in the future due to rising numbers of older people needing care. Additionally, many older people choose to retire in Ceredigion from other parts of Wales and the UK, and may have moved away from their family support and will therefore rely fully on local health services for assistance.

At the end of our lives it is important that we are able to receive the care and support we need if necessary. Unfortunately, socio-economic factors can have detrimental effects on this causing mental health and well-being issues not only for those who need care but also the family around them.

### Summary of themes: Older People



Creating the conditions for Ceredigion's older residents to use their skills, knowledge and experience to help others in the community and remain **actively engaged in the economy**.

Our Well-being Survey and stakeholder events highlight that provision of opportunities to **volunteer**, be **active in the local community** and keep in touch with others are all essential in achieving a healthier and cohesive Ceredigion, now and in the future.

A higher level of provision will be needed in **Housing for Older People**, Housing with Care and Nursing Care in the county, in order to meet the needs of the older people's preferences to stay independent and live in their home.

The cost of **residential and nursing care** is expensive, financial support is provided to those under the £50,000 threshold. Further data is needed at a local level to understand the proportion of self-funders across Ceredigion who would typically pay £33,500 - £37,000 annually.

The number of people aged 65+ in Ceredigion with **dementia** is expected to increase significantly, which is a key local and regional issue for West Wales as a higher levels of support will be needed.

Ceredigion has an **ageing population**. It is expected that this will put a **significant strain on our public services** (particularly our local health service) and on our **local labour market**.

Not having **access to healthcare** or other support was the single most important thing identified by Ceredigion respondents aged 65+ when looking ahead at how to maintain their physical and mental well-being over the next ten years.

For many, the high costs make it impossible for people to be **cared for in a home**, without financial support. This highlights the specific problem faced by people living in poverty in Ceredigion when needing care.



# **Next Steps**



#### 9.1 Publishing the Assessment

The draft Assessment of Local Well-being will be presented to the Ceredigion Public Services Board (PSB) on 18<sup>th</sup> November 2021, following which the draft will be consulted on between November 2021 and January 2022. The consultation will seek feedback on the Assessment and aim to 'check' that the themes identified are reflective of well-being as we understand it in the county, and in particular to identify any missing themes or issues not identified during the data analysis and engagement.

The final version of the Assessment is scheduled to be presented to the PSB at its meeting on 7<sup>th</sup> March 2022, and published on the Ceredigion PSB website on or before 21<sup>st</sup> March 2022.

Timetable for the next steps			
10 <sup>th</sup> November 2021	Completion of Draft Assessment of Local Well-being		
18 <sup>th</sup> November 2021	Draft Assessment of Local Well-being presented to Ceredigion PSB		
18 <sup>th</sup> November 2021	Consultation on the draft Assessment of Local Well-being opens and runs for 8 weeks		
17 <sup>th</sup> January 2022	Consultation on the draft Assessment of Local Well-being closes		
18 <sup>th</sup> January 2022 to 28 <sup>th</sup> February 2022	Assessment of Local Well-being updated and final version produced		
7 <sup>th</sup> March 2022	Final version of Assessment of Local Well-being presented to Ceredigion PSB		
21st March 2022	Ceredigion Assessment of Local Well-being published on Ceredigion PSB website		

#### 9.2 Using the Sustainable Development Principle to guide the Local Well-being Plan

Following publication, the Ceredigion PSB will use the Assessment of Local Well-being to assist in identifying priorities for improving the Social, Economic, Environmental and Cultural well-being of Ceredigion. This assessment will be a fundamental resource for the PSB to use as part of that process, and the priorities identified will be used to develop the new Ceredigion Local Well-being Plan which will be published by March 2023.

The Local Well-being Plan will include a set of Well-being Aims agreed by the PSB which are designed to maximise its contribution within Ceredigion to achieving the seven national Well-being Goals, and outline how it will use the Sustainable Development Principle and five ways of working to improve well-being in the county.

The Plan will also set out the short, medium and long-term actions to be achieved by the PSB over the next five years up to 2028. The expectation, in the first instance, is that the PSB will concentrate its collective efforts on a few specific priorities in order to add value to the services already being delivered. The Ceredigion PSB wants to enable individuals and communities to build the resilience required to respond to the changing world in which we live, for the improvement of economic, social, environmental and culture well-being of both present and future generations.

#### 9.3 Stakeholder Engagement

As part of the process of developing the priorities the Ceredigion PSB will continue to consult and engage with the public and stakeholders, which will take place during the summer of 2022, the details of which will be published on the Ceredigion PSB website (https://www.ceredigion.gov.uk/your-council/partnerships/ceredigion-public-services-board/). In the same way that the Assessment was 'engagement led' so too will be the engagement and consultation for the Well-being Plan. The action plan and timeline to move from Assessment to the Well-being Plan will be agreed at the PSB meeting on 7<sup>th</sup> March 2022.

We will encourage all residents and stakeholders to take part in this process to ensure the agreed plan builds the Ceredigion we want, both now and for future generations. These will be scheduled shortly, but will include events and workshops across the County to discuss the possible steps that the PSB should be taking through the Plan as part

of our continuing engagement with communities. The ongoing COVID-19 pandemic may have an impact on the format of these sessions, but even in the case of restrictions being in place during 2022, the engagement will be run virtually and alternative methods used.

Following the publication of the Well-being plan, a progress report will be produced annually, highlighting the work that the PSB has undertaken to meet the priorities contained in the Plan.

#### 9.4 Developing Understanding

This Assessment presents an initial view of some of the factors behind well-being in Ceredigion. We have tried to take a broad view of the concepts and issues, and have included selected research where we thought that this added to our understanding.

We will be reflective and critical in developing our Assessment, examining how we currently deliver services and how public services fit into the wider network of our communities. This may mean collecting and analysing further data from official sources, carrying out original survey research in our area, designing rapid methods to capture information via digital channels, studying case studies of particular issues, or tracing service user 'journeys', the contacts people have with public services and other bodies.

As well as involving the partners that make up the PSB, the research strategy will look for opportunities for collaboration with other PSBs and Welsh Government, as well as with academic and private sector organisations.

#### 9.5 Future Plans

Beyond the publication of the Assessment and Local Well-being Plan, we will be working with colleagues regionally across West Wales to keep the assessment process 'live', and our understanding of well-being, up to date. There is an on-going commitment by the PSB to embrace the principles of continuous engagement, and this is reflected regionally in Carmarthenshire and Pembrokeshire.

We recognise that while this assessment is broad in its outlook and has provided as comprehensive a picture of well-being as was possible, it does not provide a *complete* picture. We have been able to identify a number of areas where further data and intelligence would aid our understanding, and work on this will be requested by the PSB to support the Well-being Plan and our ongoing understanding of well-being.

Furthermore, a new platform has been developed by the three PSB's in West Wales called "Gorwel", which will be used to support the ongoing work on well-being. It provides a variety of tools to the PSB itself, stakeholders and individuals with an interest in well-being across the region. This includes a central repository for well-being data, interactive dashboards on the core data set, and a place to upload more qualitative data such as engagement and consultation results. It also provides tools to assist with engagement and consultation exercises. The aim is to provide an ongoing and up to date picture of well-being, and to play a central in future Well-being Assessments and Well-being Plans. Gorwel is now live and will be formally rolled out during the autumn of 2021

#### Case Study ▶

#### Gorwel - Keeping the Engagement Going

There is a commitment in West Wales to ensure that there is a process of continuous engagement on well-being with residents and stakeholders. The newly developed "Gorwel" platform, meaning "Horizon" in English, will play a central role in facilitating that by providing improved opportunities for people and communities to feed back their experiences of well-being in Ceredigion, the challenges they face and what matters most to them. It also provides PSBs and interested parties with up to date well-being data, both quantitative data from the core data set and qualitative data from engagement and consultation events. The aim is to facilitate an ongoing dialogue with the people of Ceredigion, and strengthen our understanding of well-being issues on an ongoing basis.

### **Endnotes**

- "Briefing on well-being and the impact of Covid-19 and Brexit". Canolfan Polisi Cyhoeddus Cymru / Wales Centre for Public Policy. Cardiff, 2021. 30.
- " Regional Well-being Survey 2021.
- iii Regional Well-being Survey 2021.
- iv Hirsch D. (2020) Child Poverty Action Group. The cost of a child in 2020.
- <sup>v</sup> Hywel Dda University Health Board (2021) Pharmaceutical Needs Assessment.
- vi Witcombe-Hayes, S with Jones, I., Gauci, P., Burns, J., Jones, S and O'Leary, S (2018) From bumps to babies: perinatal mental health care Wales. Cardiff: NSPCC, National Centre for Mental Health, Mind Cymru, Mental Health Foundation, Maternal Mental Health Everyone's Business.
- vii "Well-being of Wales 2021". Welsh Government. 30 September 2021. 6.
- viii WIMD (2019) Low birth weight (live single births less than 2.5kg) (%).
- ix Welsh Government (2021). Well-being of Wales 2021. [Online]. Available at: Wellbeing of Wales: 2021 | GOV.WALES (Accessed: 02.11.21).
- \* Department of Health and Social Care (2012), 'Preparation for birth and beyond: a resource pack for leaders of community groups and activities'. [Accessed Online]. Available at: <a href="https://assets.publishing.service.gov.uk/government/uploads/system/uploads/attachment">https://assets.publishing.service.gov.uk/government/uploads/system/uploads/attachment</a> data/file/215386/dh 134728.pdf
- Meaney et al. (2021) 'The impact of COVID-19 on pregnant women's experiences and perceptions of antenatal maternity care, social support, and stress-reduction strategies', Women and Birth. [Accessed Online]. Available at: <a href="https://www.sciencedirect.com/science/article/pii/S1871519221000792">https://www.sciencedirect.com/science/article/pii/S1871519221000792</a>

  Welch Government (2019) 'Flying Start Summary Statistics 2018-19' [Accessed Online]. Available at: <a href="https://gov.wales/cites/default/files/statistics-and-article/pii/S1871519221000792">https://gov.wales/cites/default/files/statistics-and-article/pii/S1871519221000792</a>
- xii Welsh Government (2019) 'Flying Start Summary Statistics 2018-19'. [Accessed Online]. Available at: <a href="https://gov.wales/sites/default/files/statistics-and-research/2019-07/flying-start-summary-statistics-april-2018-to-march-2019-279.pdf">https://gov.wales/sites/default/files/statistics-and-research/2019-07/flying-start-summary-statistics-april-2018-to-march-2019-279.pdf</a>
- will Welsh Government (2020) 'Flying Start: April 2019 to March 2020'. {Accessed Online]. Available at: <a href="https://gov.wales/flying-start-april-2019-march-2020-html">https://gov.wales/flying-start-april-2019-march-2020-html</a>
  www Welsh Government (2019) 'All Wales Breastfeeding Five Year Action Plan', Available at: <a href="https://gov.wales/sites/default/files/publications/2019-06/all-wales-">https://gov.wales/sites/default/files/publications/2019-06/all-wales-</a>
- breastfeeding-five-year-action-plan-july-2019 0.pdf

  \*\*V Jody Heymann et al. (2017), 'Paid parental leave and family wellbeing in the sustainable development era'. [Accessed Online]. Available at: <a href="https://publichealthreviews.biomedcentral.com/articles/10.1186/s40985-017-0067-2">https://publichealthreviews.biomedcentral.com/articles/10.1186/s40985-017-0067-2</a>
- wi UK Parliament (2021) 'Paternity Leave'. {Accessed Online}. Available at: <a href="https://questions-statements.parliament.uk/written-questions/detail/2021-02-01/146798">https://questions-statements.parliament.uk/written-questions/detail/2021-02-01/146798</a> (Accessed: 26.08.21)
- x<sup>wii</sup>EMW (2020). 'Use of shared parental leave increased by 23% last year but still only 13,100 couples used the scheme'. [Online]. Available at: <u>Use of shared parental leave increased by 23% last year but still only 13,100 couples used the scheme (emwllp.com)</u> (Accessed: 26.08.21).
- xviii Schoon I., Cheng H., Jones E., Maughan B. (2013) Wellbeing of Children: Early Influences.
- xix Channel Mum (2019) Finding things tough with a new baby? You are not alone. Online: <a href="https://www.channelmum.com/chat/t/finding-things-tough-with-a-new-baby-you-are-not-alone/34346">https://www.channelmum.com/chat/t/finding-things-tough-with-a-new-baby-you-are-not-alone/34346</a>. Retrieved: 07/10/2021.
- xx Census (2011) Lone parent households.
- xxi Welsh Government (2018). Labour Market Statistics for Households, 2017/2018. Online: <a href="https://gov.wales/sites/default/files/statistics-and-research/2019-12/181127-labour-market-statistics-households-2017-en.pdf">https://gov.wales/sites/default/files/statistics-and-research/2019-12/181127-labour-market-statistics-households-2017-en.pdf</a> Retrieved: 06/10/2021.
- xxii ONS (2020) Domestic abuse in England and Wales. Online:
- https://www.ons.gov.uk/peoplepopulationandcommunity/crimeandjustice/datasets/domesticabuseinenglandandwalesdatatool Retrieved: 07/10/2021.
- xxiii CACI Paycheck 2020
- xxiv Hirsch D. (2020) Child Poverty Action Group. The cost of a child in 2020.
- <sup>xw</sup> Lowth M., Jarivs S. (2017) Will having a child affect my career? Online: <a href="https://patient.info/news-and-features/will-having-a-child-affect-my-career">https://patient.info/news-and-features/will-having-a-child-affect-my-career</a> Retrieved: 12/10/2021
- xxvi CORAM Family and Childcare (2019) Childcare Survey
- xxvii WIMD (2019) Middle Layer Super Output Area (MSOA) Analysis. Online: <a href="https://statswales.gov.wales/Catalogue/Community-Safety-and-Social-Inclusion/Welsh-Index-of-Multiple-Deprivation/WIMD-2019/middlelayersuperoutputareaanalysis">https://statswales.gov.wales/Catalogue/Community-Safety-and-Social-Inclusion/Welsh-Index-of-Multiple-Deprivation/WIMD-2019/middlelayersuperoutputareaanalysis</a> Retrieved: 15/10/2021.
- xxviii Welsh Government (2008). 'Welsh Language Development'. [Online]. Available at: <a href="https://hwb.gov.wales/api/storage/b4174a47-34fb-447d-8a11-46f21d12c804/welsh-language-development.pdf">https://hwb.gov.wales/api/storage/b4174a47-34fb-447d-8a11-46f21d12c804/welsh-language-development.pdf</a> (Accessed: 12.10.21).
- xxx "Percentage of children, aged 4 to 5 years who are overweight or obese, trends over the previous 6 years in Ceredigion and Wales, Child Measurement Programme for Wales, 2012/13 2018/19" Child Measurement Programme. Online: <a href="https://publichealthwales.shinyapps.io/cmp">https://publichealthwales.shinyapps.io/cmp</a> 2020 eng/#section-health-board-and-local-authority-1 Retrieved: 27/09/2021.
- https://publichealthwales.shinyapps.io/cmp 2020 eng/#section-health-board-and-local-authority-1 Retrieved: 27/09/2021.
- xxxii Sport Wales (2018) School Sport Survey 2018
- Sport Wales (2018) School Sport Survey 2018
- "Decayed, missing or filled teeth" (2016/16) Public Health Wales. Online: Workbook: PHOF 2017 LAHB Charts (tableau.com) Retrieved: 27/09/2021
- xxxx Page N., Hewitt G., Young H., Moore G., Murphy S. (2021) Student Health and Wellbeing in Wales: Report of the 2019/20 School Health Research Network Student Health and Wellbeing Survey. Cardiff University, Cardiff, UK. 11.
- "Children and young people". Mental Health Foundation. Online: <a href="https://www.mentalhealth.org.uk/a-to-z/c/children-and-young-people">https://www.mentalhealth.org.uk/a-to-z/c/children-and-young-people</a>. Retrieved: 27/09/2021.
- "Number of children and young people who received counselling in Wales by School year age group, Year and Gender". Stats Wales. Online:

 $\underline{https://statswales.gov.wales/Catalogue/Education-and-Skills/Schools-and-Teachers/Counselling-for-Children-and-Young-to-Children-and-Young-to-Children-and-Skills/Schools-and-Teachers/Counselling-for-Children-and-Young-to-Children-and-Skills/Schools-and-Teachers/Counselling-for-Children-and-Young-to-Children-and-Skills/Schools-and-Teachers/Counselling-for-Children-and-Young-to-Children-and-Skills/Schools-and-Teachers/Counselling-for-Children-and-Young-to-Children-and-Skills/Schools-and-Teachers/Counselling-for-Children-and-Young-to-Children-and-Skills/Schools-and-Teachers/Counselling-for-Children-and-Skills/Schools-and-Teachers/Counselling-for-Children-and-Skills/Schools-and-Teachers/Counselling-for-Children-and-Skills/Schools-and-Teachers/Counselling-for-Children-and-Skills/Schools-and-Teachers/Counselling-for-Children-and-Skills/Schools-and-Teachers/Counselling-for-Children-and-Skills/Schools-and-Teachers/Counselling-for-Children-and-Skills/Schools-and-Teachers/Counselling-for-Children-and-Skills/Schools-and-Teachers/Counselling-for-Children-and-Skills/Schools-and-Teachers/Counselling-for-Children-and-Skills/Schools-and-Teachers/Counselling-for-Children-and-Skills/Schools-and-Teachers/Counselling-for-Children-and-Skills/Schools-and-Teachers/Counselling-for-Children-and-Skills/Schools-and-Teachers/Counselling-for-Children-and-Skills/Schools-and-Teachers/Counselling-for-Children-and-Skills/Schools-and-Teachers/Counselling-for-Children-and-Skills/Schools-and-Teachers/Counselling-for-Children-and-Skills/Schools-and-Teachers/Counselling-for-Children-and-Skills/Schools-and-Teachers/Counselling-for-Children-and-Skills/Schools-and-Teachers/Counselling-for-Children-and-Skills/Schools-and-Teachers/Counselling-for-Children-and-Skills/Schools-and-Teachers/Counselling-for-Children-and-Skills/Schools-and-Teachers/Counselling-for-Children-and-Skills/Schools-and-Teachers/Counselling-for-Children-and-Skills/Schools-and-Teachers/Counselling-for-Children-and-Skills/Schools-and-Teachers/Counselling-for-Children-and-Skills/Scho$ 

People/numberofchildrenandyougpeoplewhoreceivedcounsellinginwales-by-schoolyearagegroup-year-gender Retrieved: 27/09/2021

\*\*Number of children and young people who received counselling in Wales by School year age group, Year and Gender". Stats Wales. Online:

https://statswales.gov.wales/Catalogue/Education-and-Skills/Schools-and-Teachers/Counselling-for-Children-and-Young-theory and the state of the st

- $People/number of children and you gpeople who received counselling in wales-by-school year age group-year-gender \ Retrieved: 27/09/2021 Source$
- xxxix Page N., Hewitt G., Young H., Moore G., Murphy S. (2021) Student Health and Wellbeing in Wales: Report of the 2019/20 School Health Research Network Student Health and Wellbeing Survey. Cardiff University, Cardiff, UK. 105.
- <sup>xl</sup> Page N., Hewitt G., Young H., Moore G., Murphy S. (2021) Student Health and Wellbeing in Wales: Report of the 2019/20 School Health Research Network Student Health and Wellbeing Survey. Cardiff University, Cardiff, UK. 105.
- Hewitt G., Anthony R., Moore G., Melendez-Torres G.J., Murphy S. (2019) Student Health and Wellbeing In Wales: Report of the 2017/18 Health Behaviour in School-aged Children Survey and School Health Research Network Student Health and Wellbeing Survey. Cardiff University, Cardiff, UK
- xilii Ofcom (2020) Children and parents: Media use and attitudes report 2019

- "Child poverty in your area 2014/15 2019/20". End Child Poverty Coalition. Online: <a href="http://www.endchildpoverty.org.uk/local-child-poverty-data-2014-15-2019-20/">http://www.endchildpoverty.org.uk/local-child-poverty-data-2014-15-2019-20/</a>. Retrieved: 25/09/2021.
- xiiv "In its efforts to end child poverty, the Welsh Government has designed a number of schemes to support families with their living costs, such as Free School Meals, the Pupil Development Grant Access and Healthy Start Vouchers." Bevan Foundation. Online: <a href="https://www.bevanfoundation.org/resources/children-out-of-poverty/">https://www.bevanfoundation.org/resources/children-out-of-poverty/</a>. Retrieved: 25/09/2021.
- \*\* "Pupils eligible for free school meals by local authority, region and year" & "Number of pupils taking free school meals on census day by local authority, region and year". StatsWales. Online. Available: <a href="https://statswales.gov.wales/Catalogue/Education-and-Skills/Schools-and-Teachers/Schools-Census/Pupil-Level-Annual-School-Census/Provision-of-Meals-and-Milk/pupilseligibleforfreeschoolmeals-by-localauthorityregion-year and</a>

https://statswales.gov.wales/Catalogue/Education-and-Skills/Schools-and-Teachers/Schools-Census/Pupil-Level-Annual-School-Census/Provision-of-Meals-and-Milk/pupilstakingfreeschoolmealsoncensusday-by-localauthorityregion-year. Retrieved: 25/09/2021.

- xlvi CACI Paycheck Directory MSOA. 2020.
- xivii "A family guide to talking about screen time". Welsh Government. Online: https://hwb.gov.wales/api/storage/7292d03c-5743-411b-bada-1592fa77155b/a-family-guide-to-talking-about-screen-time.pdf. Retrieved: 06/10/2021.
- \*\*wiii "Creating a balance between 'Family Time' and 'Screen Time'". Welsh Government. Online: <a href="https://gov.wales/parenting-give-it-time/guidance-and-advice/parenting-tips/creating-a-balance-between-family-time-and-screen-time">https://gov.wales/parenting-give-it-time/guidance-and-advice/parenting-tips/creating-a-balance-between-family-time-and-screen-time</a>. Retrieved: 06/10/2021.
- xlix "Children and parents: Media use and attitudes report 2019". OFCOM. Online: https://www.ofcom.org.uk/ data/assets/pdf file/0023/190616/children-media-use-attitudes-2019-report.pdf. Retrieved: 06/10/2021. 24
- Page N., Hewitt G., Young H., Moore G., Murphy S. (2021) Student Health and

Wellbeing in Wales: Report of the 2019/20 School Health Research Network Student Health and

Wellbeing Survey. Cardiff University, Cardiff, UK. 98-99, 105.

<sup>II</sup> Page N., Hewitt G., Young H., Moore G., Murphy S. (2021) Student Health and

Wellbeing in Wales: Report of the 2019/20 School Health Research Network Student Health and

Wellbeing Survey. Cardiff University, Cardiff, UK. 98-99, 105.

- Estyn. Latest Inspection Reports. Online: <a href="https://www.estyn.gov.wales/inspection-reports?f%5B0%5D=local\_authority\_lir%3A56">https://www.estyn.gov.wales/inspection-reports?f%5B0%5D=local\_authority\_lir%3A56</a> Retrieved: 05/20/2021.
- Estyn (2019) Pupils are happier and healthier when wellbeing is embedded in school life. Online: <a href="https://www.estyn.gov.wales/news/pupils-are-happier-and-healthier-when-wellbeing-embedded-school-life">https://www.estyn.gov.wales/news/pupils-are-happier-and-healthier-when-wellbeing-embedded-school-life</a> Retrieved: 05/10/2021.
- liv Welsh Government (2020) Examination results in schools in Wales, 2018/19.
- <sup>IV</sup> Arts Council of Wales (2018) Arts Council of Wales Corporate Plan 2018-2023.
- lvi National Education Union & Child Poverty Action Group (2018) Child poverty and education: A survey of the experiences of NEU members
- Wii BBC (2021) Wales' GCSE gap widens for children from poorer backgrounds. Online: <a href="https://www.bbc.co.uk/news/uk-wales-58189971">https://www.bbc.co.uk/news/uk-wales-58189971</a> Retrieved: 06/10/2021.
- Viii Stats Wales. Key Stage 4 Interim Measures by FSM, from 2018/19. Online: <a href="https://statswales.gov.wales/Catalogue/Education-and-Skills/Schools-and-">https://statswales.gov.wales/Catalogue/Education-and-Skills/Schools-and-</a>

 $\underline{Teachers/Examinations- and-Assessments/Key-Stage-4/interimexammeasures for year 11 pupils-by-fsmstatus} \ Retrieved: \ 06/10/2021.$ 

- lix "Well-being of Wales 2021". Welsh Government, 30 September 2021. 5.
- k Stats Wales (2021) Number of pupils in primary, middle and secondary school classes by local authority and year group. Online:

https://statswales.gov.wales/Catalogue/Education-and-Skills/Schools-and-Teachers/Schools-Census/Pupil-Level-Annual-School-

Census/Classes/numberofpupilsinprimarymiddlesecondaryschoolclasses-by-localauthorityregion-yeargroup Retrieved: 06/10/2021.

- bit Stats Wales (2021) Reports of Special Educational Needs (SEN) by local authority and type of need. Online: <a href="https://statswales.gov.wales/Catalogue/Education-and-Skills/Schools-and-Teachers/Schools-Census/Pupil-Level-Annual-School-Census/Special-Educational-Needs/reportsofspecialeducationalneeds-by-localauthority-typeofneed">https://statswales.gov.wales/Catalogue/Educationalneeds/Catalogue/Educationalneeds-Census/Pupil-Level-Annual-School-Census/Special-Educational-Needs/reportsofspecialeducationalneeds-by-localauthority-typeofneed</a> Retrieved: 06/10/2021.
- bii Ceredigion County Council. Special Educational Need (SEN). Online: <a href="https://www.ceredigion.gov.uk/resident/schools-education/special-educational-needs-sen/">https://www.ceredigion.gov.uk/resident/schools-education/special-educational-needs-sen/</a> Retrieved: 06/10/2021.
- billi Ceredigion Youth Services. Who are we and what do we offer? Online: https://www.giceredigionys.co.uk/about/ Retrieved: 06/10/2021.
- https://www.area43.co.uk/ Retrieved: 06/10/2021.
- \*\* Stats Wales (2021). Schools by local authority, region and Welsh medium type. Online: <a href="https://statswales.gov.wales/Catalogue/Education-and-Skills/Schools-and-Teachers/Schools-Census/Pupil-Level-Annual-School-Census/Welsh-Language/Schools-by-LocalAuthorityRegion-WelshMediumType">https://statswales.gov.wales/Catalogue/Education-and-Skills/Schools-and-Teachers/Schools-Census/Pupil-Level-Annual-School-Census/Welsh-Language/Schools-by-LocalAuthorityRegion-WelshMediumType</a> Retrieved: 06/10/2021.
- wi Stats Wales (2021). Pupils taught Welsh as a first language in primary, middle and secondary schools in year groups 1-11, by local authority, region and year. Online: <a href="https://statswales.gov.wales/Catalogue/Education-and-Skills/Schools-and-Teachers/Schools-Census/Pupil-Level-Annual-School-Census/Welsh-">https://statswales.gov.wales/Catalogue/Education-and-Skills/Schools-and-Teachers/Schools-Census/Pupil-Level-Annual-School-Census/Welsh-</a>
- <u>Language/pupilstaughtwelshprimarymiddlesecondaryschools-by-localauthorityregion-year</u> Retrieved: 06/10/2021. bvii Wales Centre for Public Policy (2021) The education response to Coronavirus: Implications for schools in Wales
- National Scientific Council on the Developing Child. (2007). The timing and quality of early experiences combine to shape brain architecture: Working paper No. 5. <a href="https://developingchild.harvard.edu/wp-content/uploads/2007/05/Timing Quality Early Experiences-1.pdf">https://developingchild.harvard.edu/wp-content/uploads/2007/05/Timing Quality Early Experiences-1.pdf</a>. Accessed 4 Aug 2020.
- kix Ceredigion County Council (2021). 'Childcare Sufficiency Assessment: Progress Report Year 4.'.
- lxx Ibid.
- xxi Ibid.
- bixii Public Health Wales (2016) Adverse Childhood Experiences and their association with chronic disease and health service use in the Welsh adult population.
- hywel Dda University Health Board (2016/2017) Annual Report of the Director of Public Health.
- boxiv Public Health Wales (2016) Adverse Childhood Experiences and their association with chronic disease and health service use in the Welsh adult population.
- \*\* "Adolescents using alcohol" (2017/18) Public Health Wales. Online: <a href="https://public.tableau.com/views/PHOF2017LAHB-Charts/UHB-LAChart-Table?:embed=y&:showVizHome=no">https://public.tableau.com/views/PHOF2017LAHB-Charts/UHB-LAChart-Table?:embed=y&:showVizHome=no</a> Retrieved: 27/09/2021.
- bavvi "Adolescents who smoke" (2017/18) Public Health Wales. Online: <a href="https://public.tableau.com/views/PHOF2017LAHB-Charts/UHB-LAChart-Table?:embed=y&:showVizHome=no">https://public.tableau.com/views/PHOF2017LAHB-Charts/UHB-LAChart-Table?:embed=y&:showVizHome=no</a> Retrieved: 27/09/2021.
- bxxvii "Proven offences by children" (2019/20) Youth Justice Board.
- lxxviii "Proven offences by children" (2019/20) Youth Justice Board.
- bxxx "Children looked after at 31 March by local authority and location of placement" (2020) Stats Wales. Online: https://statswales.gov.wales/Catalogue/Health-and-Social-Care/Social-Services/Children-Looked-After/childrenlookedafterat31march-by-localauthority-locationofplacement Retrieved: 27/09/2021.
- boox "Children looked after at 31 March by local authority, number of placements during year and measure" (2020) Stats Wales. Online:
- https://statswales.gov.wales/Catalogue/Health-and-Social-Services/Childrens-Services/Children-Looked-After/childrenlookedafterat31march-by-localauthority-locationofplacement Retrieved: 28/09/2021.
- "Children on child protection register by local authority, category of abuse and age group" (2018-19) Stats Wales. Online:
- https://statswales.gov.wales/Catalogue/Health-and-Social-Care/Social-Services/Childrens-Services/Service-Provision/childrenonchildprotectionregister-by-localauthority-categoryofabuse-agegroup Retrieved: 27/09/2021.
- boxii "Children in need by local authority and category of need" (2016) Stats Wales. Online: https://statswales.gov.wales/Catalogue/Health-and-Social-Care/Social-Services/Childrens-Services/Children-in-Need/childreninneed-by-localauthority-categoryofneed Retrieved: 27/09/2021.
- looxiii West Wales Care Partnership (2017) West Wales Population Assessment.

- boxiv "Introducing children to nature". Wales Biodiversity Partnership. Online: https://www.biodiversitywales.org.uk/Introducing-children-to-Nature. Retrieved: 24/09/2021.
- box "Access to gardens and public green space in Great Britain". Office for National Statistics. Available online:
- https://www.ons.gov.uk/economy/environmentalaccounts/datasets/accesstogardensandpublicgreenspaceingreatbritain. Retrieved: 24/09/2021.
- boxovi Armstrong, A., Brockett, B., Eustice, T., Lorentzon, A., O'Brien, L., Williams, S. (2021). "Why Society Needs Nature: Lessons from Research during Covid-19".
- boxwii ONS (2020) 'Children's views on well-being and what makes a happy life, UK: 2020'. [Online]. Available at: Children's views on well-being and what makes a happy life, UK: 2020 Office for National Statistics (ons.gov.uk) (Accessed: 1/09/2021).
- National Institute for Health Research (2021). 'Lonely young people have an increased risk of mental health problems later: research suggests lockdown could have a long-term effect'. [Online]. Available at: NIHR Evidence Lonely young people have an increased risk of mental health problems years later: research suggests lockdown could have a long term effect Informative and accessible health and care research (Accessed: 1/09/21).
- boxxviii Bartley, M. Kumari, M. and Lacey, R. E. (2014). 'Social isolation in childhood and adult inflammation: Evidence from the National Child Development Study'. [Online]. Available at: Social isolation in childhood and adult inflammation: Evidence from the National Child Development Study ScienceDirect (Accessed: 1/09/2021).
- bxxxix Ceredigion County Council (2020) Consultation on Developing a New Ceredigion
- Economic Strategy 2020-2035: Feedback Report
- \*\* HESA (2021) who's studying in HE? HE Student enrolments by HE provider. Online: <a href="https://www.hesa.ac.uk/data-and-analysis/students/whos-in-he">https://www.hesa.ac.uk/data-and-analysis/students/whos-in-he</a> Accessed: 04/10/2021.
- xci The Times/Sunday Times Good University Guide (2021).
- xcii London Economics (2021). The costs and benefits of international higher education students to the UK economy September 2021.
- xciii 2016/17-2017/18
- xciv Jones C. (2019) Public Health Wales Alcohol and Drug Misuse Desktop Health Needs Assessment for Hywel Dda University Health Board.
- xcv British Liver Trust (2020)
- "How are we doing in Wales?". February 2021. Public Health Wales. Online: <a href="https://phw.nhs.wales/topics/latest-information-on-novel-coronavirus-covid-19/how-are-you-doing/how-are-we-doing-in-wales-reports/week-44-report-how-are-we-doing-in-wales/">https://phw.nhs.wales/topics/latest-information-on-novel-coronavirus-covid-19/how-are-you-doing/how-are-we-doing-in-wales-reports/week-44-report-how-are-we-doing-in-wales/</a>. Retrieved: 14/10/2021.
- xcvii Core Data Set
- xcviii Page N., Hewitt G., Young H., Moore G., Murphy S. (2021) Student Health and Wellbeing in Wales: Report of the 2019/20 School Health Research Network Student Health and Wellbeing Survey. Cardiff University, Cardiff, UK. 105.
- xcix Hywel Dda University Health Board (2021) Pharmaceutical Needs Assessment
- <sup>c</sup> Unite Students Insight Report (2019)
- ci Young Minds (2021) Coronavirus Impact on young people with mental health needs.
- cii The Loneliness Experiment (2019)
- ciii ONS (2018) Community Life Survey.
- civ Ofcom (2020) Connected Nations Wales Report
- <sup>cv</sup> Caru Ceredigion. Online: <a href="https://www.ceredigion.gov.uk/resident/caru-ceredigion/">https://www.ceredigion.gov.uk/resident/caru-ceredigion/</a> Retrieved: 21/10/2021.
- cvi CAVO (2021) The Environmental Partnership Grant closes on 30th June 2021. Online: <a href="https://www.cavo.org.uk/2021/06/16/the-environmental-partnership-grant-closes-on-30th-june-2021/">https://www.cavo.org.uk/2021/06/16/the-environmental-partnership-grant-closes-on-30th-june-2021/</a> Retrieved: 21/10/2021.
- cvii Ceredigion Y.F.C. Online: https://yfc-ceredigion.org.uk/en/home/ Retrieved: 05/10/2021.
- cviii National Eisteddfod. Online: https://eisteddfod.wales/about-us Retrieved: 05/10/2021.
- cix HM Land Registry, House Price Index, March 2021
- ex Population projections by local authority and year. StatsWales. Online: https://statswales.gov.wales/Catalogue/Population-and-
- Migration/Population/Projections/Local-Authority/2018-based/populationprojections-by-localauthority-year. Retrieved: 27/10/2021
- <sup>cul</sup> "Consultation on Developing a New Ceredigion Economic Strategy 2020-2035: Feedback Report". Ceredigion County Council, 18<sup>th</sup> February 2020.
- cxii Halifax, 12 months to December 2020, UK Finance. Online: <a href="https://www.lloydsbankinggroup.com/media/press-releases/2021/halifax/soaring-house-prices-failed-to-deter-first-time-buyers-2020.html">https://www.lloydsbankinggroup.com/media/press-releases/2021/halifax/soaring-house-prices-failed-to-deter-first-time-buyers-2020.html</a>. Retrieved: 22/06/2021.
- cxiii Johnson, Paul. "We may be in this together, but that doesn't mean we are in this equally". Institute of Fiscal Studies. Online:
- https://www.ifs.org.uk/publications/14821. Retrieved: 14/05/2020.
- cxiv "Facing the Future: Employment prospects for young people after Coronavirus". Princes Trust and the Learning and Work Institute. Leicester: March 2021.
- <sup>cxv</sup> Careers Wales (2021). 'Recent destinations by year, school cohort and local education authority from schools in Wales'. [Online]. Available at: https://careerswales.gov.wales/careers-professionals/pupil-destinations (Accessed: 22.10.21)
- cwi Stats Wales (2021). 'Migration between Wales and the rest of the UK by local authority, flow, gender and age'. [Online]. Available at: Migration between Wales and the rest of the UK by local authority, flow, gender and age (gov.wales)(Accessed: 21.10.21).
- cwii NOMIS (2021). 'Annual Population Survey: Qualifications NVQ'. [Online]. Available at: Nomis Official Labour Market Statistics Nomis Official Labour Market Statistics (nomisweb.co.uk) (Accessed: 21.10.21).
- cxviii HESA (2021). 'Graduate Salaries'. [Online]. Available at: Graduates' salaries | HESA(Accessed: 21.10.21).
- ciix HESA (2021). 'Graduates' Salaries'. [Online]. Available at: Graduates' salaries | HESA (Accessed: 21.10.21).
- cox NOMIS (2021). 'Labour Market Profile- Ceredigion'. [Online]. Available at: <u>Labour Market Profile Nomis Official Labour Market Statistics (nomisweb.co.uk)</u> (Accessed: 21.10.21).
- coxi Ceredigion County Council (2020). 'Boosting Ceredigion's Economy: A Strategy for Action 2020-2035'. Online]. Available at: boosting-ceredigions-economy-a-strategy-for-action.pdf (Accessed: 22.10.21).
- coxii Lakey, J. Smith, N. Oskala, A. McManus, S. (2018). 'Culture, sport and wellbeing: findings from the Understanding Society survey'. [Accessed Online]. Available at: NatCen Social Research
- cxxiii Ceredigion Museum Aberystwyth
- coxiv Higher Education Statistics Agency (HESA) (2021). HE student enrolments by HE provider and subject of study. [Online]. Available at: What do HE students study? | HESA (Accessed: 16.09.21).
- $^{\mbox{\tiny CXXV}}$  CADW Schedule of Monuments and Listed Buildings, 2021.
- coxvi Welsh Government (2020). 'The Future Generations Report 2020: Chapter 3: A Wales of Cohesive Communities'. [Online]. Available at:
- $\underline{\text{https://www.futuregenerations.wales/wp-content/uploads/2020/07/Chapter-3}\_\text{-}A-Wales-of-Cohesive-Communities.pdf}} \text{ (Accessed: 13.10.21)}.$
- $^{\text{coxvii}} \ \text{https://www.nationaltradingstandards.uk/work-areas/scams-team/}$
- coxviii Victim Support (2021). Figures reveal a stark increase in the number of people seeking support for hate crime. [Online]. Available at:
- https://www.victimsupport.org.uk/figures-reveal-a-stark-increase-in-the-number-of-people-seeking-support-for-hate-crime/ (Accessed: 14.10.21).
- cxxix Hate Hope Charitable Trust (2021). 'Fear and Hope: Wales. Identity, politics and belonging in today's Wales'.
- coox Hate Hope Charitable Trust (2021). 'Fear and Hope: Wales. Identity, politics and belonging in today's Wales'.
- coxi UK Government (2021). 'EU Settlement Scheme Statistics'. [Online]. Available at: <u>EU Settlement Scheme quarterly statistics, March 2021 GOV.UK</u> (www.gov.uk) (Accessed: 15.10.21).
- cxxxii "Well-being of Wales 2021". Welsh Government. 30 September 2021. 6.

- coxiii Stats Wales (2021) 'Percentage of local authority road network in poor condition by road type and year'.[Online]. Available at: Percentage of local authority road network in poor condition by road type and year (gov.wales) (Accessed: 14.09.21).
- cooxiv Sustrans Cymru (2016) [Online]. Available at: Microsoft Word FINAL WelTAG Stage One Aberystwyth to Carmarthen Improving Strategic Transport (gov.wales)
- COUNT UK Government (2021). 'Levelling Up Fund: Prospectus'. [Online]. Available at: Levelling Up prospectus.pdf (publishing.service.gov.uk) (Accessed: 14.09.21).

  COUNT Welsh Index of Multiple Deprivation (2019). [Accessed Online]. Available at: https://statswales.gov.wales/Catalogue/Community-Safety-and-Social-Inclusion/Welsh-Index-of-Multiple-Deprivation/WIMD-2019
- coxxii Fairhurst, G. Farrington, J. Phillip, L and Williams, F. (2016) 'Digital by Default' and the 'hard to reach': Exploring solutionsto digital exclusion in remote rural areas. [Online]. Available at: 'Digital by Default' and the 'hard to reach': Exploring solutions to digital exclusion in remote rural areas Fiona Williams, Lorna Philip, John Farrington, Gorry Fairhurst, 2016 (sagepub.com) (Accessed: 14.09.21).
- communication of Communication (2019) 'Connected Nations 2019: Wales Report'. [Online]. Available at: Connected Nations 2019 Wales report (ofcom.org.uk) (Accessed: 09/09/21) COUNTIES (Connected Nations 2019) 'Connected Nations 2019 Wales report (ofcom.org.uk) (Accessed: 09/09/21) COUNTIES (Connected Nations 2019) 'Connected Nations 2019 Wales report (ofcom.org.uk) (Accessed: 09/09/21) COUNTIES (Connected Nations 2019) 'Connected Nations 2019: Wales Report'. [Online]. Available at: Connected Nations 2019 Wales report (ofcom.org.uk) (Accessed: 09/09/21) COUNTIES (Connected Nations 2019) 'Connected Nations 2019: Wales Report'. [Online]. Available at: Connected Nations 2019 Wales report (ofcom.org.uk) (Accessed: 09/09/21) COUNTIES (CONNECTED NATIONAL COUNTIES NA
- cid Wales Co-operative Centre, 2018. Digital Inclusion In Wales. [online] Wales Co-operative Centre. Available at: [Accessed: 14.09.21].
- cxli OfCom (2019) 'Connected Nations 2019: Wales Report'. [Online]. Available at: Connected Nations 2019 Wales report (ofcom.org.uk)(Accessed: 09/09/21)
- cxilii UK Government (2020). 'An Update on Rural Connectivity: Government Response to the Committee's Seventeenth Report of Session 2017-19'. [Online].
- Available at: An Update on Rural Connectivity: Government Response to the Committee's Seventeenth Report of Session 2017–19 Environment, Food and Rural Affairs Committee House of Commons (parliament.uk) (Accessed: 14.09.21).
- cdiii Pantelis Koutroumpis. The economic impact of broadband: evidence from OECD countries April 2018
- $https://www.ofcom.org.uk/\__data/assets/pdf\_file/0025/113299/economic-broadband-oecd-countries.pdf$
- cxliv Welsh Government (2020). 'What factors are linked to people speaking the Welsh language?' [Online]. Available at: What factors are linked to people speaking the Welsh language? (gov.wales) (Accessed: 15.09.21).
- cxlv Stats Wales (2020). 'Percentage of people satisfied with local area as a place to live by local authority'. [Online]. Available at: Percentage of people satisfied with local area as a place to live by local authority (gov.wales) (Accessed: 16.09.21).
- cxlvi Stats Wales (2013) 'Welsh Language skills by LSOA, 2011 Census'. [Online]. Available at: Welsh language skills by LSOA, 2011 Census (gov.wales) (Accessed: 16.09.21).
- cxivii Stats Wales(2013). 'Welsh language skills by local authority, gender and detailed age groups, 2011 Census'. [Online]. Available at: Welsh language skills by local authority, gender and detailed age groups, 2011 census (gov.wales)(Accessed: 16.09.21).
- cxiviii Stats Wales (2021). 'Components of population change, by local authority and component'. [Online]. Available at: Components of population change, by local authority and component (gov.wales) (Accessed: 24.09.21).
- cdix Stats Wales (2021). 'Migration between Wa;es and the rest of the UK by local authority, flow and period of change'. [Online]. Available at: Migration between Wales and the rest of the UK by local authority, flow and period of change (gov.wales) (Accessed: 01.10.21)
- <sup>cl</sup> Stats Wales (2021). 'Annual Population Survey Frequency of speaking Welsh by local authority and year'. [Online]. Available at: <u>Annual Population Survey Frequency of speaking Welsh by local authority and year (gov.wales)</u> (Accessed: 16.09.21).
- cli Nature (2019). 'Spending at least 120 minutes a week in nature is associated with good health and wellbeing'. [Online]. Available at: Spending at least 120 minutes a week in nature is associated with good health and wellbeing (Accessed: 20.09.21).
- clii ONS (2020). 'Access to gardens and public green space in Great Britain'. [Online]. Available at: Access to gardens and public green space in Great Britain Office for National Statistics (ons.gov.uk) (Accessed: 24.09.21).
- ciii ONS (2020). 'Access to gardens and public green space in Great Britain'. [Online]. Available at: Access to gardens and public green space in Great Britain Office for National Statistics (ons.gov.uk) (Accessed: 24.09.21).
- cliv Welsh Government (2021). 'A Litter and Fly-tipping Free Wales: Litter and Fly-tipping Prevention Plan for Wales'. [Online]. Available at: <a href="https://litter-and-fly-tipping-prevention-plan-wales-consultation-document\_0.pdf">https://litter-and-fly-tipping-prevention-plan-wales-consultation-document\_0.pdf</a> (Accessed: 24.09.21).
- clv Stats Wales (2021). 'Recorded fly-tipping incidents by local authority'. [Online]. Available at: Recorded fly-tipping incidents by local authority (gov.wales) (Accessed: 24.09.21).
- ctvi Keep Wales Tidy (2019). 'How clean are our streets? All Wales Local Environment Audit and Management System Report 2018-19'. [Online]. Available at: Street cleanliness surveys | Keep Wales Tidy (Accessed: 24.09.21).
- clvii Gov.uk
- clviii Core data se
- clix Climate Central (2021). 'Land projected to be below annual flood level in 2030'. [Online]. Available at: Climate Central | Land projected to be below annual flood level in 2030'. [Online]. Available at: Climate Central | Land projected to be below annual flood level in 2030'. [Online].
- ch State Of Nature (2019). 'State of Nature Report 2019'. [Online]. Available at: State-of-Nature-2019-UK-full-report.pdf (nbn.org.uk). (Accessed: 27.09.21).
- ctxi Natural Resources Wales (2021). 'Mid Wales Area Statement: Sustainable land, water and air'. [Online]. Available at: Natural Resources Wales / Sustainable land, water and air (Accessed: 27.09.21).
- chii Natural Resources Wales (2021). 'Mid Wales Area Statement: Sustainable land, water and air'. [Online]. Available at: Natural Resources Wales / Sustainable land, water and air (Accessed: 27.09.21).
- chili Natural Resources Wales (2021). 'Compliance Assessment of Welsh River SACs against Phosphorus Targets'. [Online]. Available at:
- https://cdn.cyfoethnaturiol.cymru/media/693025/compliance-assessment-of-welsh-sacs-against-phosphorus-targets-final-
- v10.pdf?mode=pad&rnd=132557227300000000 (Accessed: 11.10.21).
- chiv Natural Resources Wales (2021). 'Compliance Assessment of Welsh River SACs against Phosphorus Targets'. [Online]. Available at:
- https://cdn.cyfoethnaturiol.cymru/media/693025/compliance-assessment-of-welsh-sacs-against-phosphorus-targets-final-
- v10.pdf?mode=pad&rnd=132557227300000000 (Accessed: 11.10.21).
- ctvv Ceredigion County Council (2021). 'Ceredigion County Council: Ash Dieback Action Plan (ADAP)'. [Online]. Available at: Tree Council Ash Dieback Action Plan Template (ceredigion.gov.uk) (Accessed: 11.10.21).
- cbwi Stockholm Environment Institute and GHS (2015). 'Ecological and Carbon Footprints of Wales update to 2011'. [Online]. Available at: GHD Report (gov.wales) (Accessed: 29.09.21).
- clxvii Core Data Set (2021) Local Authority territorial CO2 emissions estimates 2005-2019 (kt CO2).
- ctivili WWF (2021). 'UK is keen to be green according to the largest ever analysis of consumers' carbon footprints'. [Online]. Available at: <u>UK is keen to be green according to the largest ever analysis of consumers' carbon footprints | WWF</u> (Accessed: 29.09.21).
- ckix ONS (2019). 'Personal and economic well-being: what matters most to our life satisfaction?' [Online]. Available at: Personal and economic well-being Office for National Statistics (ons.gov.uk) (Accessed: 4.10.21).
- chx Robles, T.F., Slatcher, R.B., Trombello, J.M. & McGinn, M.M. (2014). Marital quality and health: A meta-analytic review. *Psychological Bulletin, 140 (1),* 140-187.
- clxxi CACI Paycheck directory (2020). 'No of HH below 60% GB median income.' [Internal].
- chodi Department for Work and Pensions (2021). 'Universal Credit Statistics'. [Online]. Available at: <a href="https://www.gov.uk/government/collections/universal-credit-statistics">https://www.gov.uk/government/collections/universal-credit-statistics</a>. (Accessed: 5.10.21).
- chodii ONS (2019). 'Personal and economic well-being: what matters most to our life satisfaction?' [Online]. Available at: Personal and economic well-being Office for National Statistics (ons.gov.uk) (Accessed: 4.10.21).

- clxxiv ONS (2021). 'House price to workplace-based earnings ratio.' [Online]. Available at:
- https://www.ons.gov.uk/peoplepopulationandcommunity/housing/datasets/ratioofhousepricetoworkplacebasedearningslowerquartileandmedian (Accessed: 4.10.21).
- clxxv ONS (2021). 'House price to workplace-based earnings ratio.' [Online]. Available at:
- https://www.ons.gov.uk/peoplepopulationandcommunity/housing/datasets/ratioofhousepricetoworkplacebasedearningslowerquartileandmedian (Accessed: 4.10.21).
- cbowi Home.co.uk (2021). 'Ceredigion Market Rent Summary'. [Online]. Available at: Home.co.uk: Ceredigion Market Rent Summary (Accessed: 4.09.21).
- cixxvii Halifax, 12 months to December 2020, UK Finance. Online: <a href="https://www.lloydsbankinggroup.com/media/press-releases/2021/halifax/soaring-house-prices-failed-to-deter-first-time-buyers-2020.html">https://www.lloydsbankinggroup.com/media/press-releases/2021/halifax/soaring-house-prices-failed-to-deter-first-time-buyers-2020.html</a>. Retrieved: 22/06/2021.
- ckwiii Welsh Government (2019) 'Welsh Index of Multiple Deprivation (WIMD) 2019'. [Online]. Available at: WIMD Ceredigion (gov.wales) (Accessed: 4.10.21).
- $^{\mbox{\scriptsize clxxix}}$  Dyfed Powys Police (2021) Crimes by Community Area.
- clxxx Ibid.
- choosi Stats Wales (2019). 'Types of alleged abuse by local authority, measure and age of alleged victim'. [Online]. Available at: Types of alleged abuse by local authority, measure and age of alleged victim (gov.wales)(Accessed: 18.10.21).
- choosii Office for National Statistics (2020). 'Domestic abuse in England and Wales overview: November 2020'. [Online]. Available at: <u>Domestic abuse in England and Wales overview Office for National Statistics (ons.gov.uk)</u> (Accessed: 18.10.21).
- ciocciii Assami, A. and Hopkins, J.C. (2021) 'Uncharted Territory Review'. Public Health Wales NHS Trust.
- choosiv Kelly, E. L. and Phyllis, M. (2020). Overload: How good jobs went bad and what we can do about it. Princeton University Press.
- cloow ONS (2020). 'Earnings and hours worked, place of residence by local authority: ASHE Table 8'. [Online]. Available at: Earnings and hours worked, place of residence by local authority: ASHE Table 8 Office for National Statistics (ons.gov.uk) (Accessed: 6.10.21).
- choose ONS (2020). 'Earnings and hours worked, place of residence by local authority: ASHE Table 8'. [Online]. Available at: Earnings and hours worked, place of residence by local authority: ASHE Table 8 Office for National Statistics (ons.gov.uk) (Accessed: 6.10.21).
- choovii West Wales Care Partnership (2021). 'Carers'. [Online]. Available at: http://www.wwcp-data.org.uk/carers (Accessed: 6.10.21).
- chooxiii NOMIS (2013). 'Provision of unpaid Care: QS301EW'. [Online]. Available at: https://www.nomisweb.co.uk/census/2011/qs301ew (Accessed: 5.10.21).
- chooxix NOMIS (2003). 'Health and provision of unpaid care: KS008'. [Online]. Available at: https://www.nomisweb.co.uk/census/2001/ks008 (Accessed: 5.10.21).
- carers UK (2021). 'Carers Week: worn out unpaid carers uncertain the services they relied on will continue post-pandemic'. [Online]. Available at:
- https://www.carersuk.org/news-and-campaigns/news/carers-week-worn-out-unpaid-carers-uncertain-the-services-they-relied-on-will-continue-post-pandemic (Accessed: 6.10.21).
- cxci Burrows, D. Jones, S. Lyttleton-Smith, J. Sheehan, L. (2021). 'Voices of Carers during the COVID-19 Pandemic: Message for the future of unpaid caring in Wales'. [Online]. Available at: <a href="https://phw.nhs.wales/publications/publications1/voices-of-carers-during-the-covid-19-pandemic-messages-for-the-future-of-unpaid-caring-in-wales/">https://phw.nhs.wales/publications/publications/publications1/voices-of-carers-during-the-covid-19-pandemic-messages-for-the-future-of-unpaid-caring-in-wales/</a> (Accessed: 6.10.21).
- cxcii National Assembly for Wales (2018). 'The cost of caring for an ageing population'. [Online]. Available at: <a href="https://senedd.wales/laid%20documents/cr-ld11773/cr-ld11773-e.pdf">https://senedd.wales/laid%20documents/cr-ld11773-e.pdf</a> (Accessed: 6.10.21).
- cxciii The Advisory, Conciliation and Arbitration Service (2021). 'Over a third of businesses report that employee mental health support has got better since the start of the pandemic.' [Online]. Available at: <a href="https://www.acas.org.uk/over-a-third-of-businesses-report-that-employee-mental-health-support-has-got-better">https://www.acas.org.uk/over-a-third-of-businesses-report-that-employee-mental-health-support-has-got-better</a> (Accessed: 6.10.21).
- cxciv Department of Health (2014). The relationship between wellbeing and health.' [Online]. Available at: The relationship between wellbeing and health (publishing.service.gov.uk) (Accessed: 22.10.21).
- cxcv Department of Health
- cxcvi Hywel Dda University Health Board Data (2021)
- cxcvii ONS (2020). 'Smoking habits in the UK and its constituent countries'. [Online]. Available at:
- https://www.ons.gov.uk/peoplepopulationandcommunity/healthandsocialcare/healthandlifeexpectancies/datasets/smokinghabitsintheukanditsconstituentcountries (Accessed: 25.10.21).
- cxcviii Cancer Research UK (2021). 'Smoking among young adults increased by 25% during first lockdown'. Online]. Available at: Smoking among young adults increased by 25% during first lockdown Cancer Research UK Cancer news (Accessed: 25.10.21).
- cxcix Public Health Wales (2021). 'Wales faces unprecedented triple challenge to health and wellbeing'. [Online] Available at: <a href="https://phw.nhs.wales/news/wales-faces-unprecedented-triple-challenge-to-health-and-wellbeing/">https://phw.nhs.wales/news/wales-faces-unprecedented-triple-challenge-to-health-and-wellbeing/</a> (Accessed: 24.10.21).
- <sup>cc</sup> Stats Wales (2020). 'Adult lifestyles by local authority and health board, 2016-2020.' [Online]. Available at: <a href="https://statswales.gov.wales/Catalogue/National-Survey-for-Wales/Population-Health/Adult-Lifestyles/adultlifestyles-by-localauthority-health/board">https://statswales.gov.wales/Catalogue/National-Survey-for-Wales/Population-Health/Adult-Lifestyles/adultlifestyles-by-localauthority-health/board</a> (Accessed: 25.10.21).
- cci Stats Wales (2020). 'Adult lifestyles by local authority and health board, 2016-2020.' [Online]. Available at: <a href="https://statswales.gov.wales/Catalogue/National-Survey-for-Wales/Population-Health/Adult-Lifestyles/adultlifestyles-by-localauthority-health/board">https://statswales.gov.wales/Catalogue/National-Survey-for-Wales/Population-Health/Adult-Lifestyles/adultlifestyles-by-localauthority-health/board</a> (Accessed: 25.10.21).
- ccii The Trussell Trust (2021). 'Latest Stats'. [Online]. Available at: End of Year Stats The Trussell Trust(Accessed: 25.10.21).
- cciii The Trussell Trust (2021). 'Latest Stats'. [Online]. Available at: End of Year Stats The Trussell Trust(Accessed: 25.10.21).
- cciv Centres for Disease Control and Prevention (2021). 'Physical activity prevents chronic disease'. [Online]. Available at: Physical Activity Prevents Chronic Disease | CDC (Accessed: 25.10.21).
- ccv Sport Wales (2021). 'Comres Welsh sport activity levels during the coronavirus pandemic'. [Online]. Available at: Comres Welsh sport activity levels during the Coronavirus Pandemic | Sport Wales
- ccvi Sport Wales
- ccvii PAMs
- ccviii Ceredigion Actif
- ccix Hywel Dda University Health Board (2021). 'Adult Mental Health'. [Online]. Available at: Adult mental health Hywel Dda University Health Board (nhs.wales) (Accessed: 26.10.21).
- ccx O'Connor, C. Gray, N, C. Knowles, J. Pink, J. Simkiss, N. J. Snowden, R. J. Williams, S. D. (2020). The influence of the COVID-19 Pandemic on mental well-being and psychological distress: impact upon a single country. Frontier Psychiatry, 594115(11), pp. 1-11.
- ccxi NOMIS Local Authority Profile: Ceredigion. Online: <a href="https://www.nomisweb.co.uk/reports/lmp/la/1946157390/report.aspx#tabempunemp">https://www.nomisweb.co.uk/reports/lmp/la/1946157390/report.aspx#tabempunemp</a>. Retrieved: 11/11/2021.
- coxii NOMIS Local Authority Profile: Ceredigion. Online: <a href="https://www.nomisweb.co.uk/reports/lmp/la/1946157390/report.aspx#tabempunemp">https://www.nomisweb.co.uk/reports/lmp/la/1946157390/report.aspx#tabempunemp</a>. Retrieved: 11/11/2021.
- ccxiii "Business demography, UK: 2019" Office for National Statistics. Online:
- $\underline{https://www.ons.gov.uk/businessindustryandtrade/business/activitysizeandlocation/bulletins/businessdemography/2019}. \ Retrieved: 10/11/2021.$
- $^{\mbox{\tiny ccxiv}}$  "Business demography, UK: 2019" Office for National Statistics. Online:
- $https://www.ons.gov.uk/business industry and trade/business/activity size and location/bulletins/business demography/2019. \ Retrieved: 10/11/2021.$
- $^{\mbox{\tiny ccxv}}$  "Energy Generation in Wales". Welsh Government. 2019. 4.
- ccvvi "Renewable Energy by Local Authority 2014-2020". Department for Business, Energy and Industrial Strategy. 2020.
- ccxvii "Coronavirus Job Retention Scheme Statistics". Office for National Statistics. Online: <a href="https://www.gov.uk/government/collections/hmrc-coronavirus-covid-19-statistics">https://www.gov.uk/government/collections/hmrc-coronavirus-covid-19-statistics</a>. Retrieved: 10/11/2021.

ccxviii "CC01 Regional labour market: Claimant Count by unitary and local authority". Office for National Statistics. Online: https://www.ons.gov.uk/employmentandlabourmarket/peoplenotinwork/unemployment/datasets/claimantcountbyunitaryandlocalauthorityexperimental. Retrieved: 10/11/2021. ccxix Ceredigion County Council. ccx "CC01 Regional labour market: Claimant Count by unitary and local authority". Office for National Statistics. Online: https://www.ons.gov.uk/employmentandlabourmarket/peoplenotinwork/unemployment/datasets/claimantcountbyunitaryandlocalauthorityexperimental. Retrieved: 10/11/2021. ccoxi Online Job Advert Estimates. "Total job adverts by UK Countries and English regions, UK, Index February 2020 weekly average = 100". Office for National Statistics. ccxii Hick, Rod and Alba Lanau. "IN-WORK POVERTY IN THE UK: Problem, policy analysis and platform for action". Cardiff University. Cardiff, 2017. 3-4. ccxxiii HM Land Registry UK House Price Index. Online: https://landregistry.data.gov.uk/app/ukhpi ccxxiv Halifax, 12 months to December 2020, UK Finance. Online: https://www.lloydsbankinggroup.com/media/press-releases/2021/halifax/soaring-house-pricesfailed-to-deter-first-time-buyers-2020.html. Retrieved: 22/06/2021. ccxxi "Remote working". Welsh Government. Online: https://gov.wales/remote-working. Retrieved: 25/09/2021. ccxxvii ONS (2020) Mid-year Population Estimates. ccxxviii ONS (2018) Population Projections. ccxxix National Survey for Wales ccxxx Dimitriadis S. (2019) Maximising the longevity dividend. ccxxxi Age UK. Changes to State Pension Age. Online: https://www.ageuk.org.uk/information-advice/money-legal/pensions/state-pension/changes-to-statepension-age/ Retrieved: 11/10/2021. ccxxxii Wales Co-operative Centre (2018) Digital Inclusion in Wales. ccxxxiii National Survey for Wales ccxxxiv ONS (2019) Exploring the UK's digital divide. Online:  $\underline{https://www.ons.gov.uk/peoplepopulation and community/household characteristics/home internet and social mediaus age/articles/exploring the uks digital divide/2. A social mediaus age/articles/exploring the uks divide/2. A social mediaus age/articles/exploring the uks divide/2. A social mediaus age/articles/exploring the uks$ 019-03-04#what-is-the-pattern-of-digital-exclusion-across-the-uk Retrieved: 11/10/2021. **CCXXXV** National Survey for Wales ccxxxii Maliene, V. Mulliner, E. and Riley, M. (2020). 'Older people's preferences for housing and environmental charactersitics'. Sustainability, 12(5723), pp. 1-25. ccxxxvii Age UK (2019). 'Later life in the United Kingdom 2019'. [Online]. Available at: https://www.ageuk.org.uk/globalassets/age-uk/documents/reports-andpublications/later life uk factsheet.pdf (Accessed: 20.1021). ccoxxiii The Office for National Statistics (2020). Energy Performance Certificat statistics for new and existing flats ad houses'. [Online]. Available at: https://www.ons.gov.uk/peoplepopulationandcommunity/housing/datasets/energyperformancecertificatestatisticsfornewandexistingflatsandhouses (Accessed: 21.10.21). ccoxxix The Office for National Statistics (2020). 'Estimated proportion of dwellings with an Energy Performance Certificate by main fuel type or method of heating used in central heating.' [Online]. Available at: https://www.ons.gov.uk/peoplepopulationandcommunity/housing/datasets/estimatedproportionofdwellingswithanenergyperformancecertificatebymainfuelty peormethodofheatingusedincentralheating (Accessed: 20.10.21). ccxl Stats Wales (2020). 'Disabled facilities grants by local authority area and type of grant'. [Online]. Available at: https://statswales.gov.wales/Catalogue/Housing/Disabled-Facitilities-Grants/disabledfacilitiesgrants-by-area-granttype (Accessed: 20.10.21) ccxii Stats Wales (2020). 'Assistance for housing improvement by local authority area, activity and measure. [Online]. Available at: https://statswales.gov.wales/Catalogue/Housing/Assistance-for-Housing-Improvement/assistanceforhousingimprovement-by-area-activity-measure (Accessed: 20.10.21). ccdii Housing LIN (2018). 'Assessment of Specialist Housing and Accommodation Need for Older People in West Wales – for West Wales Care Partnership'. [Online]. Available at: West Wales CP Older Peoples Housing Need Assessment HousingLIN-Final.pdf (wwcp.org.uk) (Accessed: 20.10.21). cculii Ceredigion County Council (2021). Charging for Residential Care and Support. A guide to Financial Assessment and Charges 2021-2022'. [Online]. Available at: Charging for Residential Care and Support 2021-2022 (ceredigion.gov.uk) (Accessed: 20.10.21). ccxliv Ibid. ccrity Sion, C and T, M. (2020). 'The future of care in Wales: resourcing social care for older adults'. Cardiff University. [Online]. Available at: social care final2 aug20.pdf (cardiff.ac.uk) (Accessed: 20.10.21) ccxlvi Age UK. Conditions and illnesses. Online: https://www.ageuk.org.uk/information-advice/health-wellbeing/conditions-illnesses/ Retrieved: 25/10/2021. ccxlvii Nomis Mortality Statistics – Underlying cause, sex and age. ccxiviii Healthline. Dementia and Alzheimer's: What Are the Differences? Online: https://www.healthline.com/health/alzheimers-disease/difference-dementiaalzheimers Retrieved: 25/10/2021. ccxlix West Wales Care Partnership. Older People. Online: http://www.wwcp-data.org.uk/older-people Retrieved: 25/10/2021.

ccl West Wales Care Partnership. Older People. Online: http://www.wwcp-data.org.uk/older-people Retrieved: 25/10/2021.

ccli "Cylch Caron Extra Care Housing Scheme: Evidence and Consultation Report." Ceredigion County Council, 2020. cclii National Survey for Wales (2020/21).

ccliii National Survey for Wales (2019/20).

ccliv Nomis Mortality Statistics – Underlying cause, sex and age.

cclv CARE At Home Group. Online: <a href="https://careathomegroup.com/">https://careathomegroup.com/</a> Retrieved: 19/10/2021.

cclvi Care Sourcer Online: https://www.caresourcer.com/caresupport/financing-care/care-at-home-wales/ Retrieved: 19/10/2021.

cclvii CACI Paycheck 2021.

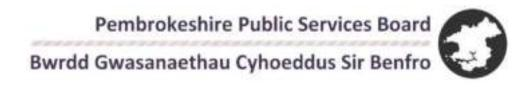
cciviii Carehome.co.uk (2021) Care home fees and costs: How much do you pay? Online: https://www.carehome.co.uk/advice/care-home-fees-and-costs-howmuch-do-you-pay Retrieved: 19/10/2021/

cclix Age UK. Online: https://www.ageuk.org.uk/information-advice/care/paying-for-care/paying-for-a-care-home/ Retrieved: 21/10/2021.

# Methodoleg ar y cyd Joint Methodology







# **Contents**

Joint Methodology Summary	1
Introduction	2
Background	2-5
The Joint Methodology	5-13
Data Review (Situation Analysis)	5-8
Detailed Analysis (Response Analysis)	8-9
Engagement and Consultation	9-12
The Final Report and Next Steps (Summative Analysis)	12-13
Monitoring and Delivery	14
Conclusion	15
Appendix 1 – Assessment of Local Well-being Timeline	16

# Assessment of Local Well-being

JOINT METHODOLOGY SUMMARY





The Life Stages Approach – used by the PSB to undertake the Local Assessment of Well-being.



Engagement and Consultation will be the key driver for the Local Assessment of Well-being and will involve a variety of groups.



The Data Review and Detailed Analysis both form a part of the Local Assessment of Well-being. The Detailed Analysis also feeds directly into the Local Well-being Plan.



New Childhood Youth Working Age Older Adult Beginnings

> The Four Stages to delivering the Assessments of Local Well-being.



MARCH 2022
PUBLISH FINAL LOCAL ASSESSMENTS OF WELL-BEING

# Assessment of Local Well-being Joint Methodology Framework

#### Introduction

This methodology outlines the collective approach to undertaking the Assessments of Local Wellbeing across the Public Services Board (PSB) areas of Carmarthenshire, Ceredigion and Pembrokeshire during 2021/22. It has been developed in partnership between the PSB organisations. The purpose of the methodology is to guide the three PSB's through the delivery of their Assessment of Local Well-being in consultation with partners, stakeholders, and citizens. It sets out the standardised approach to conduct the data gathering, analysis, engagement and consultation on well-being across the three areas, along with the timescales for completion by March 2022.

#### **Background**

The Well-being of Future Generations (Wales) Act 2015 (WFG Act) requires each PSB to prepare and publish an Assessment of the state of economic, social, environmental, and cultural well-being in its area no later than a year before it publishes its Local Well-being Plan. The Act identifies seven well-being goals which provide the vision and ambitions for the Wales We Want for today and in the future and recognises the importance of collaboration between bodies in achieving them.

The Assessment of Local Well-being will provide the evidence-base to set the objectives in the 5-year Local Well-being Plan. PSB's are required to set these objectives in a way that accords with the sustainable development principle, i.e., acting in a manner which seeks to "ensure the needs of the present are met without compromising the ability of future generations to meet their own needs." In the context of the current expected timescales of local government elections the assessments must be published by March 2022. The diagram below displays the PSB's planning cycle under the WFG Act.

Fig 1. The Well-being of Future Generations (Wales) Act Planning Cycle



The three PSB's have agreed to adopt a similar approach to the production of the assessments as last time, by working in partnership and adopting a joint methodology framework. This includes using the 'life stages' approach in the assessments, highlighting differences and similarities in experiences of well-being throughout a person's life. There are five life stages, namely, New Beginnings; Childhood; Youth; Working Age Adults; Older Adults. This approach corresponds to evidence that our personal well-being changes over time.

Fig 2. The Life Stages Approach Adopted by the three PSBs



Public Services Boards are partnerships of public service agencies who work together to improve local services. They include the statutory members of the PSB and other organisations across the partnership. The PSBs have agreed that the PSB/RPB members will work collaboratively on the assessments to ensure that they are shaped using the expertise, knowledge and insight of all partners to avoid duplication and share resources.

The PSB/RPB network will lead on the delivery of the joint methodology, with representatives from PSB organisations forming the Data, Engagement and Writers Group to produce each stage of the assessment, for example, PSB data leads will lead on the data analysis stage. Effective partnership working has never been more important across all sectors - some of the pre-existing challenges in the mid and south-west Wales region have been exacerbated in recent times (e.g., an ageing population, income inequalities, climate change etc.), and new ones have been brought to the fore, such as health inequalities and digitisation. The COVID-19 pandemic is a good example of this.

The second round of assessments will also provide the opportunity to reflect on the findings of the last assessments and the feedback from citizens, stakeholders, and directly from Welsh Government. The last assessments will be used as a baseline for update and refinement by building on the learning from the first round. This includes:

- Greater focus on the critical analysis and interpretation of data to inform our well-being priorities.
- Reflecting the limitations and data gaps of the assessment and how these may be overcome.
- Assessing the well-being at a lower level e.g., communities and localities within the PSB area.
- Incorporate "futures thinking" by **taking account of the long-term needs** of the areas as well as the short-term.
- Ensuring that an **extensive engagement programme** is established which will underpin each stage of the development of the assessments.
- Demonstrate **involvement and collaboration** in developing the assessments with third sector organisations.

The methodology will explain our joint approach to the production of the Assessments of Local Wellbeing under four stages:

Fig 3. The Four Stages to delivering the Assessments of Local Well-being



#### The Methodology

#### **Data Review**



The initial stage in the production of the Assessment of Local Well-being is the data review, which is a comprehensive data gathering and analysis exercise of existing evidence. This step is undertaken in close partnership with PSB members and other relevant organisations and is often referred to as the 'Situation Analysis'.

The aim of the data review is the analysis of cultural, social, economic and environmental well-being in an area, to build an understanding of the area's context, its challenges and the opportunities that exist. Through this approach we will begin to highlight areas that we need to prioritise in order to tackle the challenges that we face now and, in the future, to improve the longer-term well-being of each county. We will achieve this by identifying:

- The strengths and assets of our people and communities.
- The **challenges and opportunities** faced both now and in the future.

The assessments will be informed by a wide variety of data, national and local research, and feedback provided to us from partners, stakeholders and citizens through engagement during the summer of 2021. To begin the data review stage, the PSB/RPB will come together as data analysts and researchers across the three areas through the monthly Network meetings, with the overall aim of collating and analysing relevant evidence.

PSBs will draw on the following range of sources available for undertaking the data review, either available nationally or through local sources:

- Data Cymru Core Dataset and Data Catalogue (available May 2021)
- Wales Centre for Public Policy briefings on Equalities, Cultural Wellbeing and the Impact of Covid-19 and Brexit (initial reports available June 2021 and final report August 2021)
- Welsh Government Future Trends Report (initial report available in June 2021)
- Natural Resources Wales Area Assessments (available 2021)
- Audit Wales' national and local reports (available on an ongoing basis)
- Local Data from PSB partner organisations through engagement exercise (to be conducted May 2021)

Whilst the data review is likely to be largely **quantitative** in nature, such as utilising time-series data and spatial patterns, PSBs will also draw on **qualitative** evidence available through partners and local service providers. We will engage with PSB partners early in the process to identify local data and sources of evidence to inform the assessment, which is likely to be a broader mix of quantitative and qualitative data.

As approved at PSB meetings in February 2021, the role of the three Principal Councils of Carmarthenshire, Ceredigion and Pembrokeshire is to coordinate the process of preparing the assessments. This is the same approach adopted in the previous assessments.

However, PSB partners and other stakeholders have a key role to play in facilitating their production, particularly through the provision of local evidence, taking part in engagement and monitoring progress of the project through to completion. This collaborative approach to assessment production will be between public sector partners, the third sector and others in terms of data provision, analysis and interpretation.

The Assessment of Local Well-being will need to include an analysis of the state of well-being in each community area and across the PSB area as a whole. The Statutory Guidance 'Shared Purpose: Shared Future' requires PSB's to identify geographic Community Areas which comprise of the board's entire area for producing the Assessments of Local Well-being. The guidance sets out what criteria may be used to define the areas:

- Provide a comprehensive coverage of the entire PSB area i.e., they should be contiguous and mutually exclusive areas within the PSB area.
- They should identify social and other differences with a pronounced spatial difference, such as patterns of deprivation, poverty, health inequalities, or the position of the Welsh language.
- They should be large enough to show differences between them and have a sense of identity but not as small as electoral wards.
- They should correspond to the boundaries of Lower Layer Super Output Areas (LSOAs).

In the first round of Assessments the three PSB's agreed to use the Office for National Statistics Upper Statistical Output Areas (USOA's) for the Community Areas. Feedback highlighted that this geography was inadequate in assessing the state of well-being at the community level. The PSB/RPB Network will consider the benefits of various options to determine the level of geography required for the Community Areas to allow for a more meaningful analysis. In line with the guidance, which requires "an analysis of the state of well-being in each community area", we will produce community profiles for each of the areas and include as an appendix to the Assessment.

During the first round of Assessments, feedback from Welsh Government identified common themes to strengthen the overall approach taken. These were:

Table 1: How we intend to resolve the issues raised by Welsh Government in the assessments

Issue	Resolution	
<ul> <li>Identify more local community areas and understand the issues within these communities.</li> </ul>	Review the local community areas adopted in each assessment.	
<ul> <li>Greater focus on Well-being of individual groups and/or communities across the area.</li> </ul>	Produce area profiles for the adopted community areas based on a standard template.	
<ul> <li>Link/map the life stages approach with the Well-being goals.</li> <li>Analyse the impact of Well-being over short, medium and long term.</li> </ul>	Diagrammatically evidence the linkages between the five life stages and the Well-being Goals.  The data analysis to look at future trends, to include predictions of likely future trends in the economic, social,	
	environmental and cultural well-being of the area.	
<ul> <li>Identify the gaps in evidence to understand what might be needed in the short, medium and long term.</li> </ul>	The assessment will identify any known limitations in the evidence where we need to improve our knowledge and the implications of this for the response analysis.	
Statement on how we are undertaking the process.	The agreed methodology summary will be included in the assessment.	

 Situational Analysis had too much emphasis on Quantitative work and need more on the Qualitative. Writers Group will address the balance between quantitative and qualitative analysis.

We are aware of the data limitations posed to delivering the assessments of Local Well-being. It is likely that there will be gaps in the data collection across the three PSB's, particularly for small area statistics. Furthermore, it is possible that the sample size of primary data collected for the Community Areas may be insufficient and thus, not representative of the entire population. To ensure research transparency and credibility, the assessments will highlight these limitations and data gaps, which will in turn identify topic areas which require further knowledge and data gathering.

# **Detailed Analysis**



The Assessment of Local Well-being will also include a more detailed form of analysis to develop explanations and explore causes of trends rather than describing patterns and trends. (This is also referred to as 'Response Analysis').

Response Analysis is a more detailed form of analysis which uses evidence in a more challenging and evaluative way to explore the factors which drive or cause the patterns and trends identified in the situation analysis. Subsequently, this will inform the selection of priorities for local areas by the PSB, which will in turn inform discussions around the content of the Local Well-being Plan.

Response Analysis tends not to feature as heavily in Assessments of Local Wellbeing compared to the Situation Analysis, as its main role is in relation to the Local Well-being Plan. However, where evidence permits, the assessments will include Response Analysis. For example, where existing evaluation indicates whether existing services are effective, where data provides a more nuanced understanding of issues and where the wider evidence is clean on what approaches are likely to work. It will also be used to identify a sub-set of topics for each PSB area to analyse in further detail for the preparations of the Wellbeing Plans.

All organisations involved in the production of the assessments will remain involved in the Well-being Plans process through the identification of responsive actions, through its monitoring and through the delivery of the Well-being Plan over the next five years.

The development of the Digital Information System, expected to go live in June 2021, has been designed to assist in the production and monitoring of Wellbeing across the PSB areas. It will provide a central repository for all PSB

members, stakeholders and citizens to contribute to the ongoing recording and analysis of evidence relating to Well-being, and ultimately strengthen future Assessments of Well-being and Well-being Plans. This fits with recent advice from Welsh Government and the Future Generations Commissioner which suggests that the assessments should be viewed more as an 'evolving' document to be expended as and when new evidence is available. For these reasons, the PSB/RPB Network will continue to work on developing the assessments in the year ahead.

Fig 4. The role of the Data Review and Data Analysis in the Assessment of Local Well-being



# Engagement and Consultation

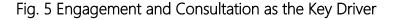
Engagement is the key driver for the Assessment of Local Well-being, allowing us to record and consider views from a range of partners, stakeholders and citizens to gain a truly reflective understanding of the needs of each PSB area.

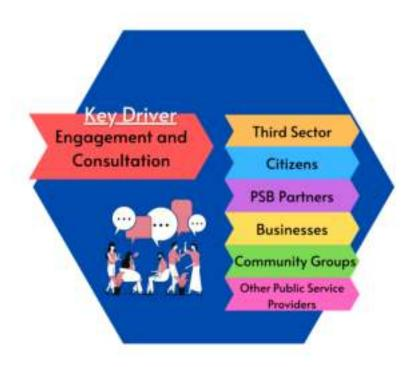


Effectively involving people and communities is at the heart of improving well-being. Better engagement will lead to greater individual and community empowerment, which will create a greater sense of pride and ownership in our areas and allow us to build social capital.

To that end, we will develop a detailed Engagement Plan to provide a standardised approach to conducting engagement and will have this in place at the beginning of the project in May 2021. The Plan will specify our consultation and engagement techniques to be utilised to complete this element of the assessment and maximize input. The purpose of this stage is to gain a truly reflective and qualitative understanding of the needs of the area(s)

and to ascertain what information gathered during the situation analysis provides an accurate measure of well-being.





A range of engagement techniques will be used to maximise audience reach and to ensure that our engagement is accessible to all. These include, but are not limited to, Surveys, Focus Groups, Stakeholder events and PSB sub-group workshops.

A Well-being survey was successfully conducted as part of the last assessments, and we will run a similar exercise this time, building on the knowledge previously acquired. The online Well-being Survey will be developed jointly by Ceredigion, Carmarthenshire and Pembrokeshire County Councils and other members of the PSB. The hosting Council will provide the results to each county, which will be split based by place of residence. Traditional methods of engagement e.g., by post and phone will also be utilised to ensure that everyone has the opportunity to take part. Other engagement methods, such as, focus groups, stakeholder events and PSB subgroup workshops, will be agreed regionally but delivered locally.

The Social Services and Well-being (Wales) Act 2014 (SSWW) introduced a duty on Local Authorities and Local Health Boards to prepare and publish an assessment of care and support needs of the population. The table below highlights the engagement requirements of the WFC Act and the SSWB Act.

Table 2: Engagement requirements of the Well-being of Future Generations (Wales) Act 2015 and Social Services and Well-being (Wales) Act 2014

Topics	WBFG Act	SSWB Act
Key population groups	Communities in the area Communities of interest in the area Town and community councils  Key groups suggested in line with Equality Act (also vulnerable / disadvantaged children, young people and people with care and support needs)	Carers and people with support needs including children & young people. Physical disability Learning disability Mental health Older people Victims of domestic abuse
Context of 'Well- being'	Economic, social, environmental and cultural	Individual (carers and those with support needs)
Scale of assessment	County and community areas	Region (with county dimension)

As a result of the similarities between the two Acts, where possible, engagement will align to meet both requirements, for example, including questions relating to the Population Needs Assessment within the online Wellbeing Survey. This will avoid the duplication of work and 'engagement fatigue'. We will engage with a wide range of people of all ages to reflect the diversity of the community and seek the views of those who could be hard to reach:

- Citizens
- Businesses
- Community groups
- Third sector organisations
- PSB partners
- Trade Unions
- Other public service providers

As part of the Engagement Plan a stakeholder mapping exercise will be undertaken locally to ascertain the groups from the list above that will be engaged with. The engagement phase will end in the Summer of 2021, subsequently an analysis of the findings will be undertaken, aiming to be completed by Autumn 2021.

The PSB's will consult on the draft assessments with the groups outlined above. The consultation process will ensure that any gaps are filled and that all groups involved are satisfied with the ways in which well-being is being presented. This

will take place between September and December 2021, before being published and copies submitted to the Welsh Ministers, the Commissioner, the Auditory General for Wales and the local authorities overview and scrutiny committee.

To ensure the Assessments are inclusive of everyone, we will work with organisations and citizens who represent these groups (e.g., older people, people with disabilities, unemployed and economically inactive residents) to gain a better understanding of the barriers to participation and how these may be overcome. In addition, the PSB/RPB network are attending training sessions held by Co-production Network for Wales which will help address some of these issues, whilst also providing the opportunity to share best practice on engagement.

The three principal councils are currently testing a new *community* engagement system, which could be used to manage the Assessment of Local Well-being engagement and consultation. Although the system is currently in testing, it would provide a range of features to make the engagement more interactive, provide additional channels and conduct the engagement and offset some of the impacts that the Covid-19 pandemic will have on the engagement phase. It is hoped that the system will be available to support the engagement phase during the spring and summer of 2021.

The Covid-19 pandemic poses certain challenges to engaging with PSB partners, the public and stakeholders due to capacity issues and changes to the way engagement is delivered. Engaging with Public Health Wales on the assessments will be crucial due to their key role in protecting and improving health and well-being across Wales. However, this may be a challenge due to the additional pressure placed on the Health Board working on Covid-19 response. Furthermore, it is likely that engagement and consultation on the assessments will be delivered online. Consequently, we will need to make sure that certain groups' views and opinions (e.g., those who lack digital skills or do not have access to the internet) are not excluded from the engagement process.

# Final Assessment and Next Steps

The next and final element of the assessment process involves evaluating and analysing the findings of the research and engagement to develop a summary of the needs of each PSB area. (This is also referred to as the 'Summative Analysis').



Officers will come together to interpret and assess both the quantitative and qualitative findings to build a comprehensive picture of well-being to inform the next Local Well-Being Plans. The evidence will allow us to identify and prioritise the issues that are most important locally and begin to examine how they can be addressed. This stage will enable PSB's to develop a summary of needs for their area, the PSB's response and to determine the indicators that can be used to monitor these needs going forward.

In particular, the Writers' Group will ensure that the assessment:

- Identifies communities that comprise the area(s).
- Assesses the state of Well-being individually (per community).
- Assesses the state of Well-being collectively (PSB area).
- Includes future trends predictions.
- Demonstrates the links to the seven Well-Being Goals and Sustainable Development Principle of the Well-being of Future Generations Act.

The core purpose of the assessments is to provide the evidence base for the Local Well-being Plans.

## The Next Steps

Following publication of the Assessments of Local Well-being, PSB's will develop and publish their Local Well-being Plan within twelve months of the assessment.

Specific factors to be addressed in the assessment include:

- Outlining how the findings and challenges identified contribute to, or impact on, the national well-being goals and the sustainable development principle.
- Focus on individual communities across the area using area profiles.
- Provide more information of localities and particular communities.
- Specific analysis on which challenges are short, medium or long term, and how these impact on well-being.
- Description of the third sector and its role in well-being.
- The future trends section provides generic description of trends with limited interpretation.

• How individuals and organisations remain involved in the Well-being Plan process and what the Plan is intending to do.

To assist those contributing content and writing the final document, an assessment template will be created with the aim of providing a common format and structure for analysing themes using the agreed Life Stages approach.

## **Monitoring and Delivery**

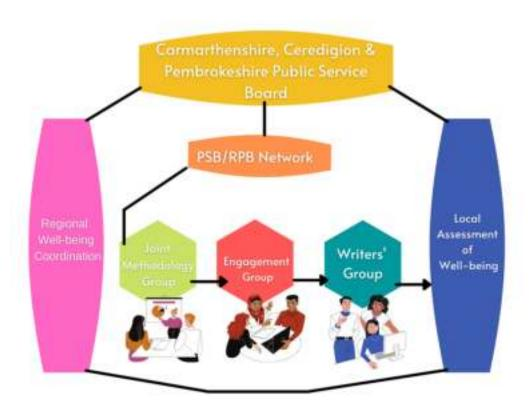
A detailed timeline has been developed, outlining the main deliverables of the assessment up to the publication date in March 2022 (see Appendix 1). A project action plan will also be developed, detailing what needs to be done, when it needs to be done by, who needs to be involved and the resources that will be required. This project action plan will be reviewed, and progress will be monitored at monthly PSB/RPB network meetings.

A bid for PSB Support Grant funding has been submitted to recruit a Regional Well-being Assessment Co-ordinator, which if successful, will play a vital role in co-ordinating the projects, providing analytical support and ensuring that deadlines are met.

Specific working groups will also be established to develop the joint methodology (PSB/RPB Network), engagement plan (Engagement Group) and assessment write-up (Writers' Group). The working groups will comprise of relevant members from across the three PSB's and partners to allow the sharing of information, resources, and best practice.

Public Service Boards will be kept informed of the assessment process via regular updates to full PSB meetings and will be required to make key decisions to guide the project throughout its duration.

Fig 6. The structure of working groups involved in producing the Assessment of Local Well-being



## **Conclusion**

To conclude, this joint methodology is a practical guide for the three PSB's (Ceredigion, Carmarthenshire, and Pembrokeshire) on undertaking the Assessments of Local Well-being. Producing a comprehensive and thorough analysis of well-being is vital to; PSB's, citizens and organisations, as the assessments will have a key role in determining the priorities in the Local Well-being Plans over the next 5 years. The PSB's have agreed to take a collaborative approach to reap the benefits of partnership working, help alleviate capacity concerns in delivering the assessments and avoid duplicating work. This iteration of the assessments will consider the feedback, information and evidence gained from the last round of assessments.

This methodology sets out opportunities for collaboration under the four stages: data review, detailed analysis, engagement and consultation, and final assessment and next steps. The mixed-method approach uses qualitative and quantitative data from a range of sources, which will enable us to infer causes, understand factors and identify issues that are most important locally. The assessments will adopt an 'engagement led' approach, as it is a crucial source of information for all partners to use, drive change and shape services which meet the needs of our residents now and in the future.

The data and Covid-19 related limitations posed to delivering the Assessments of Local Well-being are identified, such as the lack of local data and accessibility challenges. These challenges will be addressed through; the PSB/RPB network, additional capacity and analytical support from the

Regional Well-being Assessment Co-ordinator, and potential use of the Digital Information System. Furthermore, we hope to gain insights into overcoming barriers to participation and engaging effectively with communities through our active involvement with Co-production Network for Wales.

## **Timeline**

LOCAL ASSESSMENT OF WELL-BEING

Develop Joint Methodology Framework

March 2021

Spring 2021

**Analysis of Data** 

Summer 2021

**Analyse Findings** 

Autumn 2021

Consultation on Draft
Assessments

March 2022

PUBLISH FINAL ASSESSMENTS
OF WELL-BEING

Spring 2021

**Conduct Data Review** 

Summer 2021

Commence Engagement

Autumn 2021

Complete First Draft of Assessments

January 2022

Present Final
Assessments to PSB

## 2: Organisations Engaged in the Assessment

The production of the Well-being Assessment has been engagement-led, and has involved gathering the views of Ceredigion's residents through the Regional Well-being Survey, but also engaging with a variety of local and regional groups as part of the engagement exercise through stakeholder events, workshops and presentations. It is particularly important that we engaged with people who are seldom heard or who are marginalised, those with protected characteristics and those who suffer socio-economic disadvantage. We carried out a comprehensive stakeholder analysis with input from all Ceredigion PSB partner organisations and invited all to contribute to the Assessment including our PSB partners, Town and Community Councils and local voluntary groups. A full list of these organisations is listed below.

**Schools Councils** 

Third Sector Alliance

Young Carers' Group

Youth Service Forum

Youth Clubs

**Town and Community Council** 

Sons and Daughters of Foster Carers Group

WWAMH West Wales Action for Mental Health

Stakeholders
Armed Forces Veterans' Forum
CAVO
· Covid Comm Support Groups
· Community & Village Halls
· Age Cymru
· Menter Aber
· Whilen y Porthmyn
· Menter Aberteifi
· Pentir Pumlumon
Cered Menter laith Fforwm Siriol
Ceredigion Carers' Alliance
Ceredigion Citizens' Panel
Ceredigion Community Safety Partnership
Ceredigion County Council Corporate Lead Officers
Ceredigion County Council Elected Members
Ceredigion Disability Forum
Ceredigion Local Access Forum
Ceredigion Local Sports Council
Ceredigion Carers' Forum
Cylch Caron Stakeholder Board
Cynnal y Cardi
Dysgu Bro
Family Centres
· Borth
· Llandysul
· Lampeter
· Tregaron
Flying Start Locality Groups x3
Foster Carer Consultation Group
Give Us Support Group
Housing Associations
Hywel Dda University Health Board Stakeholder List
Landlords' Forum
LGBTQ+ Forum
PSB Board Members
PSB Project Groups x 6

## 3: Engagement and Consultation Events

The following table provides a list of the engagement events undertaken as part of the Assessment. Full details of the approach to the engagement can be found in Ceredigion Assessment of Local Well-being Engagement Plan. All stakeholder workshops were run using the Three Horizons model to help us all plan better for the longer term by keeping a clear vision and taking future trends into account.

Date	Group	Description
26 <sup>th</sup> May 2021	Ceredigion PSB Enterprise and Innovation Project Group	Presentation followed by workshop seeking views on well-being relating to the current situation, what has changed since the last assessment, what are the challenges and what needs to change in order to achieve the Ceredigion we want in the future.
28 <sup>th</sup> May 2021	Regional Engagement Workshop	Presentation and workshop for all regional PSB partners to record views on how the engagement for the Assessment should be conducted and to explore themes that need to be included in the second round of assessments.
7 <sup>th</sup> June 2021	Ceredigion PSB Colocation and Integration of Frontline Services Project Group	Presentation followed by workshop seeking views on well-being relating to the current situation, what has changed since the last assessment, what are the challenges and what needs to change in order to achieve the Ceredigion we want in the future.
8 <sup>th</sup> June 2021	Ceredigion PSB Resilience Training Project Group	Presentation followed by workshop seeking views on well-being relating to the current situation, what has changed since the last assessment, what are the challenges and what needs to change in order to achieve the Ceredigion we want in the future.
9th June 2021	Corporate Equalities Working Group	Gathered the views of the group across the engagement themes from the perspective of equalities.
11 <sup>th</sup> June 2021	Regional Engagement Workshop	Presentation and workshop for all regional PSB partners to record views on how the engagement for the Assessment should be conducted and to explore themes that need to be included in the second round of assessments.
18 <sup>th</sup> June 2021	Ceredigion PSB Understanding Our Communities Project Group	Presentation followed by workshop seeking views on well-being relating to the current situation, what has changed since the last assessment, what are the challenges and what needs to change in order to achieve the Ceredigion we want in the future.
29 <sup>th</sup> June 2021	Ceredigion PSB Climate Change and Natural Resources Project Group	Presentation followed by workshop seeking views on well-being relating to the current situation, what has changed since the last assessment, what are the challenges and what needs to change in order to achieve the Ceredigion we want in the future.
7th July 2021	Ceredigion Disability Forum	Gather the views of the forum across the engagement themes from the perspective of disability.

Date	Group	Description
June 2021	Ceredigion PSB Social and Green Solutions for Health	Email sent to members of the Social and Green Solutions for Health Project Group Members seeking views well-being relating the current situation, what has changed over the last five years and the challenges when looking ahead. (This group is temporarily on hold during the pandemic period).
10 <sup>th</sup> August 2021	Regional Engagement Survey opens	Regional Well-being Survey opens across the region, available online, in paper format, different languages and easy read. Ceredigion also provided the option of taking telephone answers on request and used its new "Have Your Say" engagement platform as an opportunity for respondents to provide further feedback in an interactive way.
1 <sup>st</sup> September 2021	Carer's Alliance	Gather views across the engagement themes from the perspective of carers in Ceredigion.
16 <sup>th</sup> September 2021	Community Town and Community Councils – North Ceredigion	Gather views across the engagement themes with Town and Community Councils.
20 <sup>th</sup> September 2021	Children and Young People's Services Provider Forum	Online stakeholder engagement event to gather views across the engagement themes from the perspective of younger people.
22 <sup>nd</sup> September 2021	Armed Forces Community	Gather views across the engagement themes from the perspective of armed forces veterans.
5 <sup>th</sup> October 2021	Give Us Support Online Workshop arranged	Gather views across the engagement themes from the perspective of younger people. (RAY Ceredigion is a charity improving the health and wellbeing particularly of those who are most vulnerable and disadvantaged of all ages and abilities).
8 <sup>th</sup> October 2021	Regional Engagement Survey closes	The Regional Well-being Survey closed.

## 4: Data Sources

Alongside the engagement activity, the production of the assessment involved the analysis of a range of quantitative and qualitative data, some of which was made available nationally to Pubic Services Boards, and some was acquired locally to provide local analysis of well-being issues in the county. This included the statutory sources listed in the guidance on the production of well-being assessments, the Core Data Set and Data Catalogue made available by Data Cymru to assist Public Services Boards in the data collection of their assessments, and local sources identified through workshops with PSB partners. The list below shows the primary sources used in the Assessment.

## **Statutory Data**

## **Future Trends Report Wales 2021 (Public Services Boards version)**

### Evidence for the third UK Climate Change Risk Assessment (CCRA3): Summary for Wales 2021

Assessment of the risks for the United Kingdom of the current and predicted impact of climate change sent to the Welsh Ministers under section 56(6) of the Climate Change Act 2008 (c.27). Refer to the Climate Change Risk Assessment for Wales which provides a national assessment of potential risks and opportunities from climate change facing Wales.

Review of the sufficiency of nursery education provision for the local authority area carried out under section 119(5)(a) of the School Standards and Frameworks Act 1998 (c.31).

### **Ceredigion Childcare Sufficiency Assessment 2017-2022**

Assessment of the sufficiency of the provision of childcare in the local authority area carried out in accordance with regulations made under section 26(1) of the Childcare Act 2006 (c.21).

### **Ceredigion Play Sufficiency Assessment 2019**

Assessment of the sufficiency of play opportunities in the local authority area carried out under section 11(1) of the Children and Families (Wales) Measure 2010.

## West Wales Population Assessment 2017 (West Wales Care Partnership)

Assessment carried out by the local authority in conjunction with a Local Health Board under section 14 of the Social Services and Well-being (Wales) Act 2014 (the "population assessment" of needs for care and support, support for carers and preventative services).

### Dyfed-Powys Police and Crime Commissioner: Police and Crime Plan 2017-22

Strategic assessment prepared in accordance with regulations under section 6 of the Crime and Disorder Act 1998 (c.37) relating to reducing crime and disorder in the local authority area.

## Alcohol and Drug Misuse Desktop Health Needs Assessment 2019

Strategic assessment prepared in accordance with regulations under that section relating to combating substance misuse in the local authority area.

### NRW Area Assessment for Ceredigion and Mid-Wales

Each area statement under section 11 of the Environment (Wales) Bill 2016, once enacted, which relates to any part of the local authority's area.

## **HM Prisons and Probation Service Reducing Reoffending Plan**

Strategic assessment prepared in accordance with regulations under that section relating to the reduction of reoffending in the local authority area.

### Core Data Set (Data Cymru)

% of working age people who are economically active

% 50+ who are employed

% of people qualified to NQF Level 3 or more

% of people qualified to NQF Level 4 or more

% of people with no qualifications

Average gross weekly pay for people who live in the area and work full time (£)

Pounds difference in the average (median) full-time weekly pay between males and females

Pounds difference in the average (median) full-time hourly pay between males and females

Average price of a detached house (£)

Average price of a semi-detached house (£) Average price of a terraced house (£) Average price of a flat (£) Average price of all houses (£) Number of house sales Average house price for a first time buyer (£) % annual change in average house price Number of new businesses Number of active business closures % of new businesses % of active business closures Rate of new active businesses per 10,000 working age population Rate of active business closures per 10,000 working age population Number of active businesses Rate of active businesses per 10,000 working age population % of new businesses surviving three years of trading Number of completed new build dwellings % of working age people who are claiming Job Seeker's Allowance % of Job Seeker's Allowance claimants who are aged 17-24 % of Year 11 school leavers that are NEET (known not to be in employment, full time education or work based training for young people) % of Year 13 school leavers that are NEET (known not to be in employment, full time education or work based training for young people) % of people moderately or very satisfied with their jobs % of people satisfied with local area as a place to live % of pupils aged 15 who achieved Level 2 threshold % of pupils aged 15 who achieved Level 2 threshold including a GCSE grade A\*-C in English or Welsh first language and Mathematics % of children living in workless households % of workless households Gap between the employment rate of those with a long term health condition and the employment rate of people aged 16 - 64 years % of low birth weight live single births Rate of male cancer registrations per 100,000 population Rate of female cancer registrations per 100,000 population % of children in need achieving the Foundation Phase Indicator Rate of under 18 conceptions per 1,000 females aged 15 - 17 Rate of deaths due to cardiovascular diseases per 100,000 people (European age-standardised) Rate of deaths due to cancer per 100,000 people (European age-standardised) Number of dwellings improved through Disabled Facilities Grants Number of Disabled Facilities Grants completed Gap in years in the life expectancy at birth of males (between the most and least deprived) Gap in years in the life expectancy at birth of Females (between the most and least deprived) Healthy life expectancy of males and females at birth Jan 2010 (5 year range) Gap in years in the healthy life expectancy at birth of males (between the most and least deprived) Gap in years in the healthy life expectancy at birth of females (between the most and least deprived) % of all children up to date in the immunisation schedule by age four Number of HHSRS category 1 hazards found during the year % of dwellings which are free from hazards Rate of emergency admissions for hip fractures in people aged 65+ per 100,000 people (European agestandardised) Rate of households for whom homelessness was successfully prevented for at least 6 months per 10,000

Rate of households accepted to be eligible, unintentionally homeless and in priority need per 10,000 households

households

Number of rough sleepers

Tudalen 300 % of people living in households in material deprivation % of people moderately or very satisfied with their jobs % of people satisfied with their ability to get to/access the facilities and services they need % of people feeling safe at home, walking in the local area, and when travelling % of people satisfied with local area as a place to live Mean mental well-being score for people aged 16 or over % of people who are lonely % of adults who reported being active for 150 minutes in the week % of adults who reported being obese (BMI 30+) % of adults who reported being overweight or obese (BMI 25+) % of adults who reported consuming more than 14 units or more of alcohol per week % of people who called for an ambulance in the last 12 months Average number of decayed, missing or filled teeth in children aged 5 years Average number of decayed, missing or filled teeth in children aged 12 years Rate of all offences per 1,000 people Number of killed or seriously injured road casualties Number of individuals assessed for alcohol misuse Number of individuals assessed for drug misuse Number of suicide deaths registered Rate of suicide deaths per 100,000 people % of adults who reported being a current smoker % of adults who reported binge drinking alcohol on at least one day in the past week % of adults who reported eating five or more portions of fruit and vegetables the previous day % of adults who reported meeting exercise/physical activity guidelines in the past week % of adults who reported being overweight or obese Average micrograms (µg) of NO2 at residential dwelling locations per m3 Average micrograms (µg) of PM2.5 at residential dwelling locations per m3 Average micrograms (µg) of PM10 at residential dwelling locations per m3 Ecological footprint per person (global hectares) Carbon footprint per person (tCO2e) % of properties with a risk of flooding % of properties with a high risk of flooding % of properties with a medium risk of flooding % of properties with a low risk of flooding % of properties with a very low risk of flooding Capacity of renewable energy equipment installed (MW) % of municipal waste sent for reuse/recycling/composting Number of people who consider themselves non Welsh % of people aged 3+ who can speak Welsh % who feel able to influence decisions affecting their local area % of people agreeing that they belong to the area; that people from different background get on well together; and that people treat each other with respect % of people who Volunteer % of people attending or participating in arts, culture or heritage activities at least 3 times a year

## Data Catalogue Sources used in the Assessment (Data Cymru)

% of people participating in sporting activities three or more times a week

% of people who speak Welsh daily and can speak more than just a few words of Welsh

% of adults who reported meeting exercise/physical activity guidelines in the past week

Arts Council of Wales

Cadw

Child Poverty Action Group

Citizens Advice Cymru

Data Cymru

**Food Sense Wales** 

National Museum Wales
Natural Resources Wales
Race Council Cymru
Samaritans Cymru
School Health Research Network
Sport Wales
Trussell Trust
Victim Support Cymru
Wales Council for Voluntary Action (WCVA)
Welsh Government Knowledge and Analytical Services

Othor Courses Consulted in the Asses	
Other Sources Consulted in the Asses	
Age UK	Changes to State Pension Age
Age UK	Conditions and illnesses
Age UK	Later life in the United Kingdom 2019
Area 43	Various resources
Arts Council of Wales	Arts Council of Wales Corporate Plan 2018
BBC Wales	GCSE gap widens for children from poorer backgrounds
Bevan Foundation	In its efforts to end child poverty, the Welsh Government has designed a number of schemes to support families with their living costs, such as Free School Meals, the Pupil Development Grant – Access and Healthy Start Vouchers
Biodiversity Partnership	Introducing children to nature
British Liver Trust	Various resources
CACI Paycheck	2020 and 2021 income data
Cancer Research UK	Smoking among young adults increased by 25% during first lockdown
Cardiff University	The future of care in Wales: resourcing social care for older adults
Cardiff: NSPCC, National Centre for Mental Health, Mind Cymru, Mental Health Foundation, Maternal Mental Health Everyone's Business	From bumps to babies: perinatal mental health care Wales.
CARE	At Home Group
Care Sourcer	At Home Group
Careers Wales	Recent destinations by year, school cohort and local education authority from schools in Wales.
Carehome.co.uk	Care home fees and costs: How much do you pay?
Carers UK	Carers Week: worn out unpaid carers uncertain the services they relied on will continue post
CAVO	The Environmental Partnership Grant closes on 30th June 2021.
Census 2011	Lone parent households.
Ceredigion County Council	'Charging for Residential Care and Support. A guide to Financial Assessment and Charges 2021
Ceredigion County Council	Boosting Ceredigion's Economy: A Strategy for Action 2020
Ceredigion County Council	Ceredigion County Council: Ash Dieback Action Plan (ADAP)
Ceredigion County Council	Childcare Sufficiency Assessment: Progress Report – Year 4
Ceredigion County Council	Consultation on Developing a New Ceredigion Economic Strategy 2020
Ceredigion County Council	Cylch Caron Extra Care Housing Scheme: Evidence and Consultation Report
Ceredigion County Council	Economic Update Report
Ceredigion County Council	Special Educational Need (SEN)
Ceredigion Museum – Aberystwyth	Case studies and initiatives during COVID-19
Ceredigion Youth Services	Who are we and what do we offer?
Channel Mum	Wellbeing of Children – Early Influences
	,

Child Measurement Programme for	Percentage of children, aged 4 to 5 years who are a healthy weight or
Wales	underweight, trends over the previous 6 years in Betsi Cadwaladr
vvales	UHB and Wales
Child Poverty Action Group	The cost of a child in 2020
End Child Poverty Coalition	Child poverty in your area 2014/15 – 2019/20
Climate Central	Land projected to be below annual flood level in 2030
CORAM Family and Childcare (2019)	, , , , , , , , , , , , , , , , , , ,
Childcare Survey	
Department for Work and Pensions	Universal Credit and claimant count statistics
(DWP)	
Department of Health and Social Care	The relationship between wellbeing and health
Dyfed Powys Police	Crimes by Community Area.
EMW	Use of shared parental leave
Estyn	Latest Inspection Reports
Estyn	Pupils are happier and healthier when wellbeing is embedded in school life
Forestry Commission	Why Society Needs Nature: Lessons from Research during Covid
Frontier Psychiatry	The influence of the COVID
Hate Hope Charitable Trust	Fear and Hope: Wales. Identity, politics and belonging in today's
Healthline	Wales.  Dementia and Alzheimer's: What Are the Differences?
	Graduate Salaries'
HESA HESA	
HESA	HE Student enrolments by HE provider HE student enrolments by HE provider and subject of study
HM Land Registry	House Price Index data
Home.co.uk	Ceredigion Market Rent Summary
Housing LIN	Assessment of Specialist Housing and Accommodation Need for Older
	People in West Wales – for West Wales Care Partnership
Hywel Dda University Health Board	Adult Mental Health
Hywel Dda University Health Board	Annual Report of the Director of Public Health
Hywel Dda University Health Board	Pharmaceutical Needs Assessment 2021
Institute of Fiscal Studies	We may be in this together, but that doesn't mean we are in this equally
Keep Wales Tidy	How clean are our streets? All Wales Local Environment Audit and Management System Report 2018
Legatum Institute	UK Prosperity Index 2021
London Economics	The costs and benefits of international higher education students to
	the UK economy
NatCen Social Research	Culture, sport and wellbeing: findings from the Understanding Society survey
National Assembly for Wales	The cost of caring for an ageing population
National Child Development Study	Social isolation in childhood and adult inflammation
National Education Union & Child Poverty Action Group	Child poverty and education: A survey of the experiences of NEU members
National Institute for Health Research	Lonely young people have an increased risk of mental health problems later: research suggests lockdown could have a long
National Scientific Council on the	The timing and quality of early experiences combine to shape brain
Developing Child.	architecture: Working paper No. 5
National Survey for Wales	Various indicators
Natural Resources Wales	National Access Forum Written Contributions NAFW 69: 26 June 2021
NRW	Compliance Assessment of Welsh River SACs against Phosphorus
	Targets
NRW	Mid Wales Area Statement: Sustainable land, water and air
NOMIS	Annual Population Survey: Qualifications – NVQ.
NOMIS	Health and provision of unpaid care

NOMIS	Labour Market Profile
NOMIS	Mortality Statistics – Underlying cause, sex and age
NOMIS	Provision of unpaid Care
Ofcom	Connected Nations 2019: Wales Report'
Ofcom	The economic impact of broadband: evidence from OECD countries
	April 2018
Ofcom	Children and parents: Media use and attitudes report 2019
ONS	Access to gardens and public green space in Great Britain
ONS	Children's views on well
ONS	Community Life Survey
ONS	Domestic abuse in England and Wales overview: November 2020
ONS	Earnings and hours worked, place of residence by local authority:
00	ASHE Table 8
ONS	Energy Performance Certificate statistics for new and existing flats ad
	houses
ONS	Estimated proportion of dwellings with an Energy Performance
	Certificate by main fuel type or method of heating used in central
	heating
ONS	Exploring the UK's digital divide.
ONS	House price to workplace
ONS	Personal and economic well
ONS	Population Projections
ONS	•
	Smoking habits in the UK and its constituent countries
ONS Patient lufe	Domestic abuse in England and Wales
Patient Info	Will having a child affect my career?
Princes Trust and the Learning and Work Institute	Facing the Future: Employment prospects for young people after Coronavirus
Public Health Wales	Adolescents using alcohol
Public Health Wales	Adolescents who smoke
Public Health Wales	Adverse Childhood Experiences and their association with chronic disease and health service use in the Welsh adult population.
Public Health Wales	Alcohol and Drug Misuse Desktop Health Needs Assessment for Hywel Dda University Health Board.
Public Health Wales	Decayed, missing or filled teeth
Public Health Wales	How are we doing in Wales?
Public Health Wales	Percentage of children, aged 4 to 5 years who are overweight or
	obese, trends over the previous 6 years in Ceredigion and Wales, Child Measurement Programme for Wales, 2012/13
Public Health Wales	Voices of Carers during the COVID
Public Health Wales	Wales faces unprecedented triple challenge to health and wellbeing
Public Health Wales NHS Trust	Uncharted Territory Review
SAGE	Digital by Default' and the 'hard to reach': Exploring solutions to digital exclusion in remote rural areas.
School Health Research Network Student	Various indicators
Health and Wellbeing Survey	
Sport Wales	School Sport Survey 2018
Sport Wales	Welsh sport activity levels during the coronavirus pandemic
State Of Nature	State of Nature Report 2019
Stats Wales	Adult lifestyles by local authority and health board, 2016
Stats Wales	Annual Population Survey – Frequency of speaking Welsh by local
3.30	authority and year
Stats Wales	Assistance for housing improvement by local authority area, activity
	and measure
Stats Wales	Children in need by local authority and category of need

Stats Wales	Children looked after at 31 March by local authority and location of placement
Stats Wales	Children looked after at 31 March by local authority, number of
	placements during year and measure
Stats Wales	Children on child protection register by local authority, category of abuse and age group
Stats Wales	Components of population change, by local authority and component
Stats Wales	Disabled facilities grants by local authority area and type of grant
Stats Wales	Key Stage 4 Interim Measures by FSM, from 2018/19
Stats Wales	Migration between Wales and the rest of the UK by local authority,
	flow, gender and age
Stats Wales	Migration between Wales and the rest of the UK by local authority, flow and period of change
Stats Wales	Number of children and young people who received counselling in Wales by School year age group, Year and Gender
Stats Wales	Number of pupils in primary, middle and secondary school classes by local authority and year group.
Stats Wales	Percentage of local authority road network in poor condition by road type and year.
Stats Wales	Percentage of people satisfied with local area as a place to live by
	local authority
Stats Wales	Pupils taught Welsh as a first language in primary, middle and
Chalanatala	secondary schools in year groups 1
Stats Wales	Recorded fly
Stats Wales	Reports of Special Educational Needs (SEN) by local authority and type of need.
Stats Wales	Schools by local authority, region and Welsh medium type.
Stats Wales	Types of alleged abuse by local authority, measure and age of alleged victim
Stats Wales	Welsh language skills by local authority, gender and detailed age
	groups, 2011 Census
Stats Wales	Welsh Language skills by LSOA, 2011 Census
Stats Wales	Population projections by local authority and year
Stats Wales	Pupils eligible for free school meals by local authority, region and year
Stats Wales	Number of pupils taking free school meals on census day by local authority, region and year
Stockholm Environment Institute and	Ecological and Carbon Footprints of Wales update to 2011
GHS	
Sustainability	Older people's preferences for housing and environmental
,	characteristics
Sustrans Cymru	Levelling Up Fund: Prospectus.
The Advisory, Conciliation and Arbitration	Over a third of businesses report that employee mental health
Service	support has got better since the start of the pandemic
The Times/Sunday Times	Good University Guide
The Trussell Trust	Various statistics
UK Government	An Update on Rural Connectivity: Government Response to the
OK GOVERNMENT	Committee's Seventeenth Report of Session 2017
UK Government	EU Settlement Scheme Statistics'
UK Parliament	Paternity Leave
Victim Support	Figures reveal a stark increase in the number of people seeking
	support for hate crime.
Wales Biodiversity Partnership	Various online resources
Wales Centre for Public Policy	The education response to Coronavirus: Implications for schools in
Trailed certific for Fubility of Office	Wales
	vvaics

Malas Cantus fau Dulalia Dalian	Well being briefing against 60MD and Brevit Cultural Well being
Wales Centre for Public Policy	Well-being briefing papers on COVID and Brexit, Cultural Well-being,
	and Equalities Well-being
Welsh Government	A family guide to talking about screen time
Welsh Government	Creating a balance between 'Family Time' and 'Screen Time'
Welsh Government	Examination results in schools in Wales, 2018/19.
Welsh Government	Flying Start Summary Statistics
Welsh Government	Labour Market Statistics for Households
Welsh Government	Remote working
Welsh Government	The Future Generations Report 2020: Chapter 3: A Wales of Cohesive
	Communities
Welsh Government	What factors are linked to people speaking the Welsh language?
Welsh Government	Well-being of Wales: 2021
Welsh Government	All Wales Breastfeeding Five Year Action Plan 2019
West Wales Care Partnership	Carers statistics
West Wales Care Partnership	Older People statistics
West Wales Care Partnership	West Wales Population Assessment
WIMD (Welsh Index of Multiple	Various statistics used
Deprivation)	
WWF	UK is keen to be green according to the largest ever analysis of
	consumers' carbon footprints
Young Minds	Coronavirus Impact on young people with mental health needs.
Youth Justice Board	Proven offences by children

## 5: Data Gaps

The production of the assessment has highlighted some gaps in our evidence base, both locally and nationally, where we could benefit from further research and data. These are listed in the table below. The Ceredigion Public Services Board will continue to ensure that the assessment is updated, enhanced and data gaps filled, in order to continually improve and share our understanding of well-being in Ceredigion.

Life Stage / Chapter	Theme	Data Gap
Methodology	Impact of COVID-19 pandemic	The impacts of COVID-19 on well-being in Ceredigion are still being identified, and further research and data is needed to help identify the specific impacts and support the PSB identifying opportunities to better support well-being and priorities for improvement.
New Beginnings	Child immunisations	More recent data required regarding percentage of children up to date with immunisations by 4 years of age by MSOA's. Currently, the most recent data is as of 2012.
	Parental leave	Data required on the uptake of shared leave at a national level, and if possible at a local authority level.
Childhood	Adverse Childhood Experiences	More up to date data is required on Adverse Childhood Experiences, and in particular on the numbers and trends in young carers, to ensure that in the future services can be provided that focus on the issues affecting them.
	Time online and well- being outcomes	Little is known on a local level about the impact of children and young people's screen time and use of new technology, particularly in the wake of the COVID-19 pandemic. There are some concerns shared by both authorities and parents, and as this is likely to be a growing concern due to the proliferation of new technologies and social media platforms, research and data is needed to assist the Public Services Board.
Youth	Out and about as part of the community	The proportion of people attending or participating in arts, heritage and culture activities at least 3 times a year is needed by age group to help assess the trends in younger people's involvement in cultural activities.
	Starting Work	There is limited data on the average starting salary for graduates in Ceredigion. This is important for the county in understanding the "pull factors" that result in many younger people choosing to leave to pursue opportunities elsewhere in Wales or the UK.
	Biodiversity loss and environmental health	Lack of quantifiable data on biodiversity loss or measures on environmental health impacts at a local and national level.
Adulthood	Health for the future	More data is needed both nationally and locally on to support intersectional analysis.
	Adult Health	Although alcohol consumption is below average, it has been increasing and may have increased further during the COVID-19 pandemic. More up to date data is needed to assess the impact of the pandemic and the longer trends.

	Adult Health	The COVID-19 pandemic is likely to have affected the well-being and mental health of residents in Ceredigion. Updated data is required for Ceredigion to confirm whether this will unfold, as these findings will be critical in planning for the upsurge of psychological distress that has been predicted to hit mental health services.
	Environmental Issues	Up to date data is required on the ecological footprint of the county to truly assess the longer-term impacts.
	In-Work Poverty	We do not know for certain what the longer term impact of COVID-19 will be on in-work poverty in the county. As this is a key local and regional issue, further work is needed to monitor this impact going forward.
Older People	Suitable Accommodation	More robust data is required regarding the funding of care home residents, to help to assess the needs in the future, and in particular the proportion who are self-funded at a local level.

## **6: Glossary of Terms**

Term	Definition
CAVO	The Ceredigion Association of Voluntary Organisations promotes & supports voluntary community action throughout the county of Ceredigion.
Community	A group of people living in the same place or having a particular characteristic in common.
Community Areas	The Community Areas used to assess well-being on a local community basis in the Assessment of Local Well-being were agreed with the Ceredigion Public Services Board in July 2021, and are based on the 9 Middle Layer Super Output Areas in the County.
DFES	Department for Education and Skills.
DPP	Dyfed Powys Police
DWP	Department for Work and Pensions
Free School Meals	Free School Meals are available to children whose family claim certain welfare benefits and financial support.
GCSE	General Certificate of Secondary Education
HDdUHB	Hywel Dda University Health Board
LAC	Looked After Children (LAC) are children who are cared for by the state
LSOA	Lower Layer Super Output Areas (LSOA) are a geographic hierarchy designed to improve the reporting of small area statistics in England and Wales. LSOAs have an average population of 1500 people or 650 households.
MAWWFire	Mid and West Wales Fire and Rescue Service is responsible for providing public safety information, prevention and protection programmes, and emergency response cover for mid and west Wales.
MSOA	Middle Layer Super Output Areas (MSOA) are a geographic hierarchy designed to improve the reporting of small area statistics in England and Wales. Middle Layer Super Output Areas. are built from groups of contiguous Lower Layer Super Output Areas. The minimum population is 5000 and the mean is 7200.
NEET	Not in Education, Employment or Training
NLW	The National Library of Wales, situated in Aberystwyth, is the national legal deposit library of Wales.
NRW	Natural Resources Wales (NRW) is the organisation responsible for the work carried out by the three former organisations, the Countryside Council for Wales, Environment Agency Wales and Forestry Commission Wales. It is also responsible for some functions previously undertaken by Welsh Government. NRWs purpose is to pursue sustainable management of natural resources.
One Voice Wales	One Voice Wales is the principal organisation for community and town councils in Wales, providing a strong voice representing the councils' interests and a range of high quality services to support their work.

PHW	Public Health Wales (PHW) is the national public health agency in Wales and exists to protect and improve health and wellbeing and reduce health inequalities for people in Wales.
PSB	Public Services Board (PSB) was established by the Well-Being of Future Generations Act Wales 2016 and brings together all public services in the local authority area. The PSB has a collectively responsibility for improving social, economic, environmental and cultural well-being of the area for now and future generations
SHRN	The School Health Research Network (SHRN) is a network of Welsh secondary schools who have joined with researchers and organisations that support young people's health to improve the health and wellbeing of young people by increasing the quality, quantity and relevance of school-based health improvement research in Wales.
SMD	The Social Media Disorder Scale is a short and simple scale to diagnose a disorder in social media use.
Three Horizons Toolkit	The Three Horizons Toolkit is a framework that helps people and groups think and plan for the longer term rather than being so stuck in the immediate situation. It achieves this by keeping a clear vision and taking future trends into account, and this model was used during our engagement events with stakeholders during the summer of 2021.
UNICEF	UNICEF protects the rights of every child in the world.
USOA	Upper Super Output Area's (USOA) are geographical areas with an average population of 32,000 people
WCPP	The Wales Centre for Public Policy works to address key economic and societal challenges through the use of evidence.
Well-being of Future Generations (Wales) Act 2015	The Well-being of Future Generations Act is about improving the social, economic, environmental and cultural well-being of Wales. It requires public bodies think more about the long-term, work better with people and communities and each other, look to prevent problems and take a more joined-up approach. The aim is to help create the Ceredigion and Wales that we all want to live in, now and in the future.
WHO	The World Health Organisation (WHO) works side by side with governments and other partners across the world to ensure the highest attainable level of health for all people
WIMD	Wales Index of Multiple Deprivation (WIMD) is the official measure of relative deprivation for small areas in Wales. It is designed to identify those small areas where there are the highest concentrations of several different types of deprivation

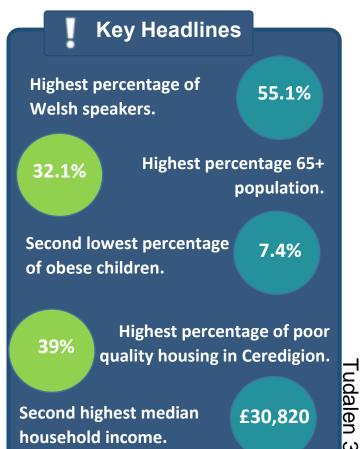
## 7: Community Areas in Ceredigion

The Statutory Guidance 'Shared Purpose: Shared Future' requires PSBs to identify geographic Community Areas which comprise of the Board's entire area for the purpose of producing the Assessment of Local Well-being. In preparation for this Assessment, a number of different options were considered to determine the geography level required to allow for a meaningful analysis at community level. This decision was based on knowledge of Ceredigion's unique landscape and rich social and cultural history.

Ceredigion's Public Services Board considered seven different geographies, including Census Output Areas, Local GP Areas and Ceredigion's Six Town Areas. A detailed report titled "Identifying Community Areas in Ceredigion" on the options was considered at the Ceredigion PSB meeting on 12<sup>th</sup> July 2021, where the nine Middle Super Output Areas (MSOAs) were agreed as the lower level areas that reflect the economic, social and cultural differences across the county, along with providing comparable statistical information to a lower geographical level. The nine Community Areas used throughout this Assessment are shown in the map below.

## Community Areas of Ceredigion based on the nine Middle layer Super Output Area geography





The Aberaeron & Llanrhystud area runs along the very western side of Ceredigion and covers around 173.3km². The area includes one main town, Aberaeron, which is a very attractive popular sea side town. Aberaeron retains its Georgian character with brightly painted houses and includes 248 listed buildings, a focal point for the rural communities. The town offers many hospitality and tourism jobs and although much busier during the summer season, Aberaeron is a holiday destination all year round. To the north of Aberaeron lies Aberarth, Llanon and Llanrhystud, all seaside villages, characterised by pebble beaches and rocky, sea eroded platforms. This area forms part of the 60 mile Ceredigion Coast Path, which runs mostly along the top of soft cliffs on the coastal flats. Llanddeiniol and Llangwyryfon are to the north of the area and are mostly made up of farm land with a lot of agricultural activities seen around this area. The A487 coast road is a vital road linking the south with the north and travels along the western boarder of the Aberaeron & Llanrhystud area.

## Population Characteristics:

		aeron & rhystud	Ceredigion	Wales
Mid-year population 2012	7,317	9.6%	75,932	3,049,971
Mid-year population 2020	7,113	9.7%	72,895	3,169,586
Males	3,523	49.5%	36,262	1,563,524
Females	3,590	50.5%	36,633	1,606,062
Aged 0-15	981	13.8%	10,774	562,730
Aged 16-64	3,846	54.1%	43,453	1,938,266
Aged 65+	2,286	32.1%	18,668	668,590
Speak Welsh	3,941	55.1%	47.3%	19%
No Skills in Welsh	2,518	35.2%	42.4%	73.3%

98.6% White 0.1% Black/ 0.2% African/ Other **Ethnic** Caribbean Groups 0.3% 0.7% Asian / Asian British Source: Census 2011

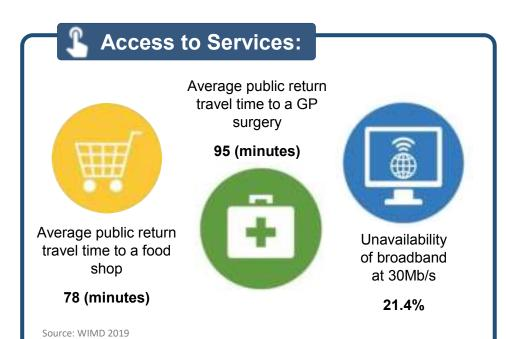
Source: ONS, MYE: 2012 & 2020 & Census 2011

## Health:

	Aberaeron & Llanrhystud	Ceredigion	Wales
GP-recorded chronic condition (rate per 100)	13.6	12.7	14.3
Limiting long-term illness (rate per 100)	19.9	20.0	22.7
Premature death (rate per 100,000)	315.5	322.4	382.4
GP-recorded mental health condition (rate per 100)	21.6	19.9	23.2
Cancer incidence (per 100,000)	496.3	545.5	611.9
Low birth weight (live single births less than 2.5kg) (%)	4.3	4.8	5.5
Children aged 4-5 who are obese (%)	7.4	10.5	11.8

Source: WIMD 2019





Physical Environment:			
	Aberaeron & Llanrhystud	Ceredigion	Wales
Average distance to nearest Park, Public Garden, or Playing Field (m)	612	914	432
Percentage of addresses with private outdoor space	88%	88%	91%
Households at risk of flooding score	19.1	22.5	-
ource: WIMD 2019 & ONS 2021	I		

## **Housing and living arrangements:**

	Aberaeron & Llanrhystud		Ceredigion
	Number	%	
Total households	3,257	-	31,562
All one person households	1,061	32.6%	10,456
All households with dependent children	737	22.6%	7,203
All households aged 65+	934	28.7%	8,261
Average household size (persons)	2.3	-	2.3

Source: Census 2011

## **Average House Prices:**








### **Economy & Employment: Top 5 Industries of Employment:** Source: WIMD 2019 Construction % of working-age people in Adults aged 10% employment deprivation: 14% 25-64 with no Human, health and social work 10% qualifications 14.4% 8% Wholesale and retail trade 7% 15% Education 13% Key Stage 4 leavers entering Higher Accommodation and food services Education Source: Census 2011. 33.5% ■ Aberaeron & Llanrhystud ■ Ceredigion ■ Wales Aberaeron & Ceredigion Wales Llanrhystud Source: WIMD 2019 **Economically** 66.2% 61.1% 65.8% 3,562 **Claimant Count: Active** ---Ceredigion **Economically** 1,822 33.8% 34.2% 38.9% Inactive ----Aberaeron & Llanrhystud **Median Household Income:** Source: ONS 2021 Wales £27,854 Ceredigion £26,605 March 2019 March 2020 March 2021 March 2018 Aberaeron & Llanrhystud £28,834 Source: ONS 2021 Source: CACI Paycheck 2021

manufacturing, catering, health trusts and the University.



Aberystwyth North is situated on Ceredigion's north-western coast and covers approximately 5.7km² of the county. Aberystwyth north includes part of the largest town in Ceredigion, Aberystwyth. The area is attractive and has a historic and cultural character of national importance. It serves an extensive rural area but also benefits from an established tourist trade and large student population. This area is home to Aberystwyth North's Beach, Constitution Hill and the Cliff Railway, considerable assets in terms of recreation and tourism. Aberystwyth North is an important administrative educational centre, being home to a number of institutions of local and national importance including Aberystwyth University, the National Library of Wales, Aberystwyth Arts Centre and Bronglais District Hospital. The

High rates of crime

relating to drug offences.

area also includes a part of the Waunfawr community, which is within the Faenor Ward. Waunfawr is an attractive place to live due to its close proximity to the University, Comprehensive School and local amenities. The community offers a relatively wide range of employment opportunities within the private and public sector, such as, retail, light

12.7 pe

100 population

udalen

ယ S

## Population Characteristics:

	Aberystv	wyth North	Ceredigion	Wales
Mid-year population 2012	10,351	16.6%	75,932	3,049,971
Mid-year population 2020	9,001	12.3%	72,895	3,169,586
Males	4,819	53.5%	36,262	1,563,524
Females	4,182	46.5%	36,633	1,606,062
Aged 0-15	624	6.9%	10,774	562,730
Aged 16-64	7,520	83.5%	43,453	1,938,266
Aged 65+	857	9.5%	18,668	668,590
Speak Welsh	2,706	27.4%	47.3%	19%
No Skills in Welsh	6,377	64.5%	42.4%	73.3%

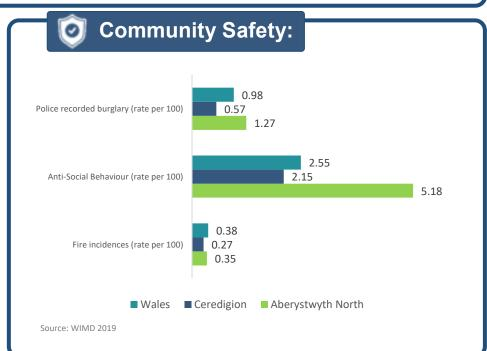
92.7% White 0.7% Black/ African/ Other **Ethnic** Caribbean Groups 3.9% 2% Asian / Asian British Source: Census 2011

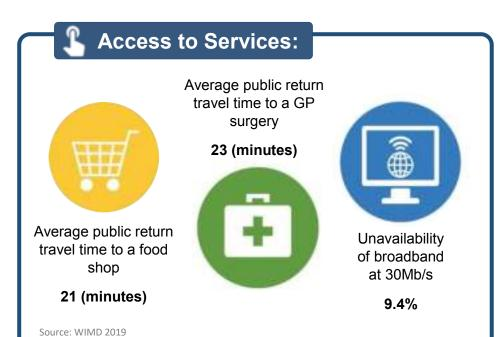
Source: ONS, MYE: 2012 & 2020 & Census 2011

	'
	Health:
	Houitin
_	

	Aberystwyth North	Ceredigion	Wales
GP-recorded chronic condition (rate per 100)	13.0	12.7	14.3
Limiting long-term illness (rate per 100)	19.2	20.0	22.7
Premature death (rate per 100,000)	371.7	322.4	382.4
GP-recorded mental health condition (rate per 100)	21.4	19.9	23.2
Cancer incidence (per 100,000)	581.7	545.5	611.9
Low birth weight (live single births less than 2.5kg) (%)	5.5	4.8	5.5
Children aged 4-5 who are obese (%)	7.3	10.5	11.8

Source: WIMD 2019





## **⊯** Physical Environment:

	Aberystwyth North	Ceredigion	Wales
Average distance to nearest Park, Public Garden, or Playing Field (m)	579	914	432
Percentage of addresses with private outdoor space	78%	88%	91%
Households at risk of flooding score	36.1	22.5	-

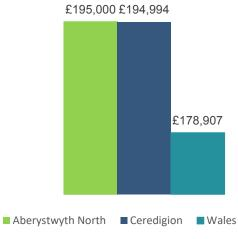
Source: WIMD 2019 & ONS 2021

## **Housing and living arrangements:**


	Aberystwyth North		Ceredigion
	Number	%	
Total households	3,321	-	31,562
All one person households	1,378	41.5%	10,456
All households with dependent children	352	10.5%	7,203
All households aged 65+	562	16.9%	8,261
Average household size (persons)	2.3	-	2.3

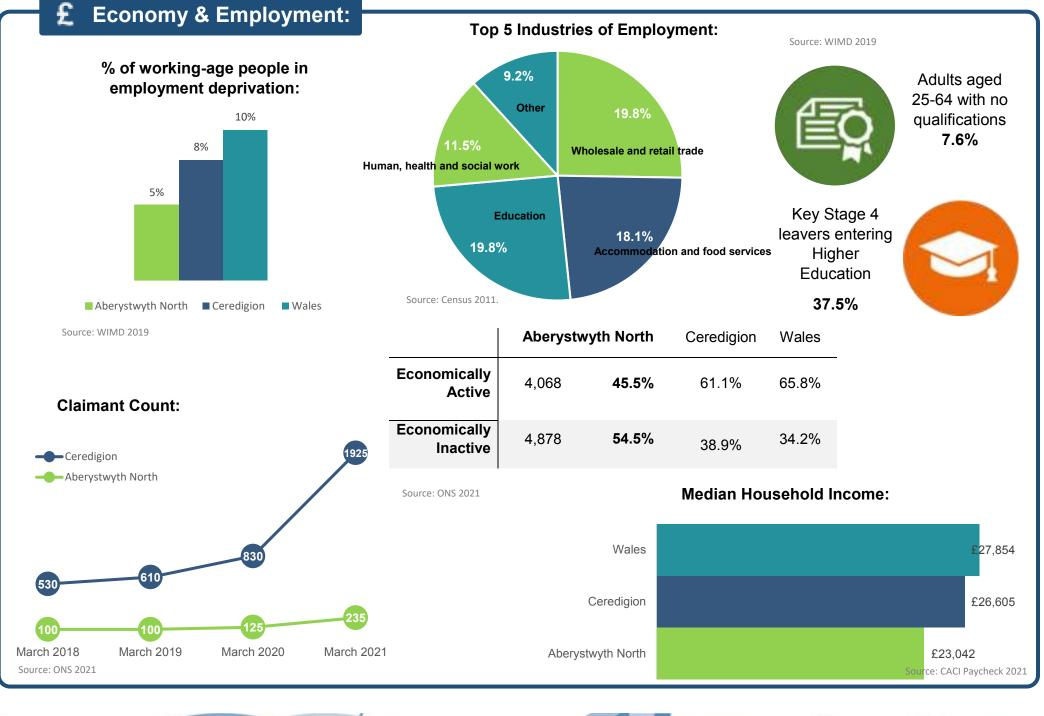
Source: Census 2011

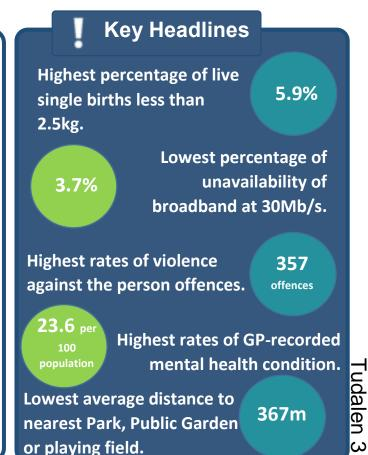
## **Average House Prices:**



Source: ONS. Median House Prices 2020







ယ

9

Aberystwyth South is situated on Ceredigion's north-western coast and covers a fairly small area. of the county. around 5.9km<sup>2</sup>. Aberystwyth South includes Penparcau, Llanbadarn Fawr, and a part of the Waunfawr settlement which are all largely built up areas classed as desirable places to live, due to their proximity to the town centre and education opportunities. There is one Welsh medium secondary school in the area and 3 primary schools. Aberystwyth University, Llanbadarn Campus is also situated within Aberystwyth South. Because of this, there are a significant amount of educational jobs in the area. The river Ystwyth reaches the sea at the very south of Aberystwyth South and the river Rheidol flows through the centre of the area, before reaching the sea towards the north. The area is also home to Pen Dinas which is a large hill upon which an extensive Iron Age Celtic hillfort of international significance is situated. The area surrounding and Pen Dinas itself offers many attractive walking opportunities and wildlife habitats, especially along the river, which attracts many to the area.

320

## Population Characteristics:

	Aberyst	wyth South	Ceredigion	Wales
Mid-year population 2012	7,674	10.1%	75,932	3,049,971
Mid-year population 2020	6,629	9.1%	72,895	3,169,586
Males	3,276	49.4%	36,262	1,563,524
Females	3,353	50.6%	36,633	1,606,062
Aged 0-15	1,157	17.5%	10,774	562,730
Aged 16-64	4,297	64.8%	43,453	1,938,266
Aged 65+	1,175	17.7%	18,668	668,590
Speak Welsh	3,773	50.8%	47.3%	19%
No Skills in Welsh	2,792	37.6%	42.4%	73.3%

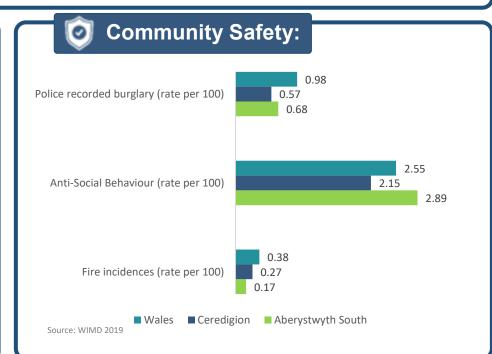
93.9% White 0.5% Black/ African/ **Ethnic** Other Caribbean Groups 2.7% 1.9% Asian / Asian British Source: Census 2011

Source: ONS, MYE: 2012 & 2020 & Census 2011

$\overline{}$	
	Health:
	I I Oditii

	Aberystwyth South	Ceredigion	Wales
GP-recorded chronic condition (rate per 100)	14.2	12.7	14.3
Limiting long-term illness (rate per 100)	21.6	20.0	22.7
Premature death (rate per 100,000)	366.4	322.4	382.4
GP-recorded mental health condition (rate per 100)	23.6	19.9	23.2
Cancer incidence (per 100,000)	617.8	545.5	611.9
Low birth weight (live single births less than 2.5kg) (%)	5.9	4.8	5.5
Children aged 4-5 who are obese (%)	12.4	10.5	11.8

Source: WIMD 2019

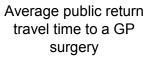


## **Access to Services:**

Average public return travel time to a food shop

24 (minutes)

Source: WIMD 2019



## 32 (minutes)





Unavailability of broadband at 30Mb/s

3.7%

## **⊯** Physical Environment:

	Aberystwyth South	Ceredigion	Wales
Average distance to nearest Park, Public Garden, or Playing Field (m)	367	914	432
Percentage of addresses with private outdoor space	86%	88%	91%
Households at risk of flooding score	26.6	22.5	-

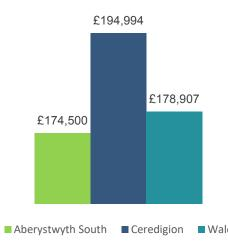
Source: WIMD 2019 & ONS 2021

## **Housing and living arrangements:**


	Aberystw	Ceredigion	
	Number	%	
Total households	2,840	-	31,562
All one person households	933	32.9%	10,456
All households with dependent children	742	26.1%	7,203
All households aged 65+	620	21.8%	8,261
Average household size (persons)	2.3	-	2.3

Source: Census 2011

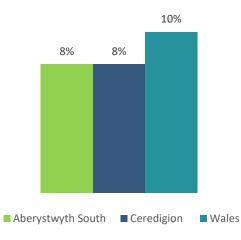
## **Average House Prices:**



Source: ONS. Median House Prices 2020



## **Economy & Employment:** % of working-age people in employment deprivation:

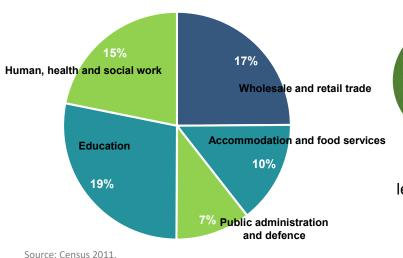


Source: WIMD 2019

## **Claimant Count:**



## **Top 5 Industries of Employment:**



Adults aged 25-64 with no qualifications 16%

Key Stage 4 leavers entering Higher Education 28.4%

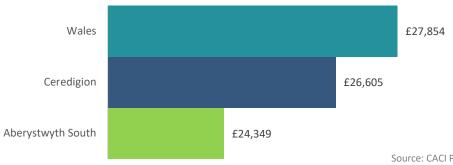
Source: WIMD 2019



	Aberystwyth South		Ceredigion	Wales	
Economically Active	3,522	58.0%	61.1%	65.8%	
Economically Inactive	2,552	42.0%	38.9%	34.2%	

Source: ONS 2021

## **Median Household Income:**





## **Key Headlines** Highest percentage of people 45.9% that can speak, read and write Welsh. Average return travel time 140 to sports facility highest in minutes Ceredigion. Lowest rate of police reported 0.26 per burglary in Ceredigion. 100 population Highest percentage of 13.8% children aged 4-5 who are obese in Ceredigion. Highest return travel time 119

to a GP surgery in

Ceredigion.

The Beulah, Troed-yr-aur & Llandysul area is home to one of Ceredigion's main towns, Llandysul and also includes part of Newcastle Emlyn. This community area is around 177.7km² and is situated to the south east of the county. The area is a largely rural area with fairy dispersed settlements. Ysgol Bro Teifi is situated within the area which is an 'all age school' educating pupils from ages 3 to 18 years old. The Gomer Press printing and publishing company is situated to the north of Llandysul, and this is the largest publishing house in Wales. A fair amount of its residents are employed in educational industries but human, health and social work along with wholesale and retail industries are the most popular.

## Population Characteristics:

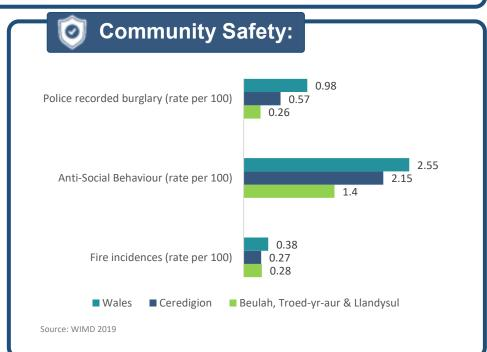
	Beulah, Troed-yr-aur & Llandysul		Ceredigion	Wales
Mid-year population 2012	7,380	9.7%	75,932	3,049,971
Mid-year population 2020	7,420	10.1%	72,895	3,169,586
Males	3,628	48.9%	36,262	1,563,524
Females	3,792	51.1%	36,633	1,606,062
Aged 0-15	1,103	14.9%	10,774	562,730
Aged 16-64	3,999	53.9%	43,453	1,938,266
Aged 65+	2,318	31.2%	18,668	668,590
Speak Welsh	3,988	54.6%	47.3%	19%
No Skills in Welsh	2,684	36.8%	42.4%	73.3%

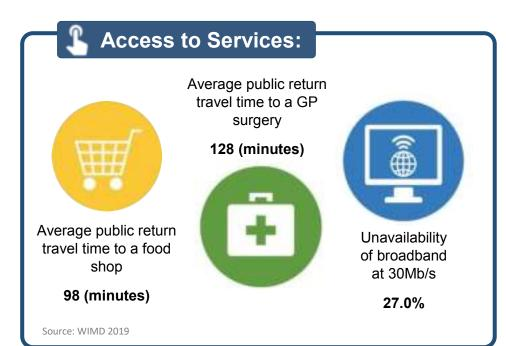
99.1% White 0.1% Black/ African/ Other **Ethnic** Caribbean Groups 0.1% 0.6% Asian / Asian British Source: Census 2011

Source: ONS, MYE: 2012 & 2020 & Census 2011

<b>W</b> Health:	Beulah, Troed-yr-aur & Llandysul	Ceredigion	Wales
GP-recorded chronic conditio (rate per 100	17 Δ	12.7	14.3
Limiting long-term illnes (rate per 100	1 /1 /	20.0	22.7
Premature death (rate pe	300 9	322.4	382.4
GP-recorded mental healt condition (rate per 100	199	19.9	23.2
Cancer incidence (per 100,000	617.1	545.5	611.9
Low birth weight (live single births less than 2.5kg) (%		4.8	5.5
Children aged 4-5 who ar obese (%	1.3.0	10.5	11.8

Source: WIMD 2019





Physical Environment:							
	Beulah, Troed-yr-aur & Llandysul	Ceredigion	Wales				
Average distance to nearest Park, Public Garden, or Playing Field (m)	1114	914	432				
Percentage of addresses with private outdoor space	91%	88%	91%				
Households at risk of flooding score	11.5	22.5	-				
ource: WIMD 2019 & ONS 2021	'						

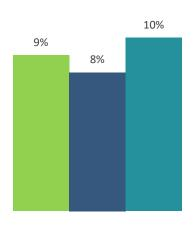
# **A** Housing and living arrangements:

	Beulah, yr-a Lland	Ceredigion	
	Number	%	
Total households	3,308	-	31,562
All one person households	1,032	31.2%	10,456
All households with dependent children	833	23.4%	7,203
All households aged 65+	916	27.8%	8,261
Average household size Source: Cen(persons)	2.3	-	2.3

nts:				carolds without cont	ndalei
	<b>Avera</b> (	ge Hous	e Prices:	Colse Nolds without central lating of the crowded house	EII (
		£194,994	£178,907	Way Wearing Work of North Sewolds	020
				No. 10.1 No. California of poor outsite to using	
	n, Troed-yr-aur Irce: ONS, Mediai			Males Source: WIMD 2019 & Census 2011	

# £ Economy & Employment:

# % of working-age people in employment deprivation:



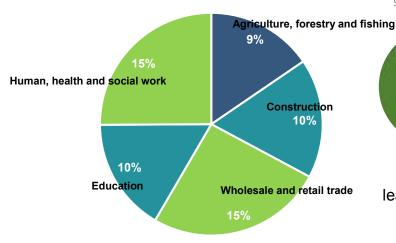
■ Beulah, Troed-yr-aur & Llandysul ■ Ceredigion ■ Wales

Source: WIMD 2019

#### **Claimant Count:**



#### Top 5 Industries of Employment:



Adults aged 25-64 with no qualifications 15.6%

Key Stage 4 leavers entering Higher Education

29.2%

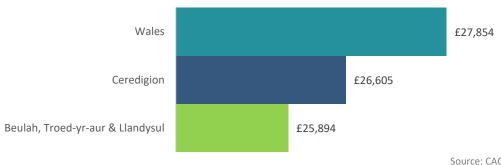
Source: WIMD 2019

Source: Census 2011.

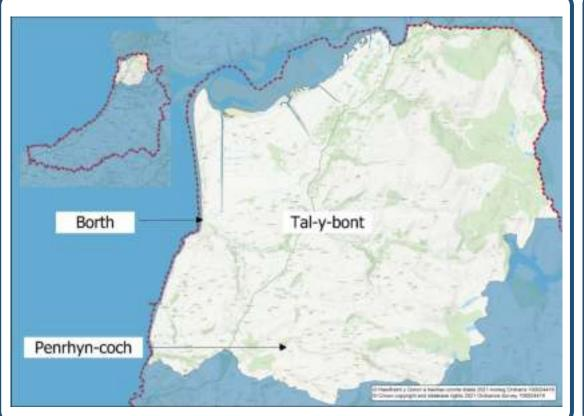
	Beulah, Troed-yr-aur & Llandysul		Ceredigion	Wales	_
Economically Active	3,460	62.7%	61.1%	65.8%	
Economically Inactive	2,056	37.3%	38.9%	34.2%	

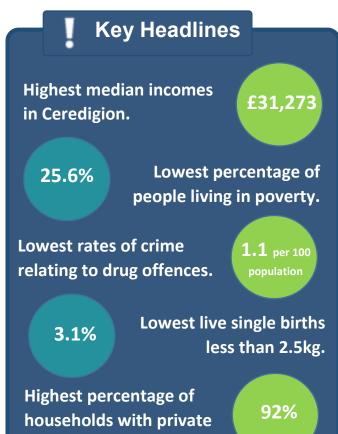
Source: ONS 2021

#### **Median Household Income:**



Source: CACI Paycheck 2021





outdoor space

Borth & Bont-goch is one of the largest community areas, covering around 195.5km² at the very north of the county. The area includes the town of Borth, a very popular tourist seaside town, situated to the West of the area. As a consequence, Borth offers many jobs in hospitality and accommodation. The village of Tal-y-bont lies almost centrally in the Borth and Bont-goch area, with neighbouring Bow Street and Llandre to the south and south west. These settlements are all popular living places, with Bow Street now having its own train station, connecting the area to Aberystwyth and the national train line. The east of the Borth and Bont-goch area is largely rural, with houses, mainly farms sparsely dispersed throughout. Many forestries are situated across the area, offering attractive walking spots. Ynyslas, part of the Dyfi National Nature Reserve, is situated at the very top of the Borth and Bont-goch area looks out at Aberdovery and is home to the largest sand dunes in Ceredigion. The sand dunes are hot spots for a variety of wildlife, which attract visitors. The A487 runs straight through the middle of the area and is a key road, linking the south of the county with the north.

# Population Characteristics:

	Borth &	Bont-goch	Ceredigion	Wales
Mid-year population 2012	7,582	10.0%	75,932	3,049,971
Mid-year population 2020	7,466	10.2%	72,895	3,169,586
Males	3,632	48.6%	36,262	1,563,524
Females	3,834	51.4%	36,633	1,606,062
Aged 0-15	1,232	16.5%	10,774	562,730
Aged 16-64	4,345	58.2%	43,453	1,938,266
Aged 65+	1,889	25.3%	18,668	668,590
Speak Welsh	3,773	50.8%	47.3%	19%
No Skills in Welsh	2,792	37.6%	42.4%	73.3%

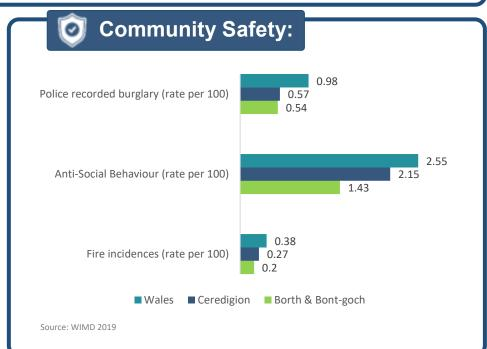
Source: ONS, MYE: 2012 & 2020 & Census 2011



	Health:
-	
	Houldin

	Borth & Bont-goch	Ceredigion	Wales
GP-recorded chronic condition (rate per 100)	12.9	12.7	14.3
Limiting long-term illness (rate per 100)	18.3	20.0	22.7
Premature death (rate per 100,000)	281.7	322.4	382.4
GP-recorded mental health condition (rate per 100)	20.8	19.9	23.2
Cancer incidence (per 100,000)	504.3	545.5	611.9
Low birth weight (live single births less than 2.5kg) (%)	3.1	4.8	5.5
Children aged 4-5 who are obese (%)	11.5	10.5	11.8

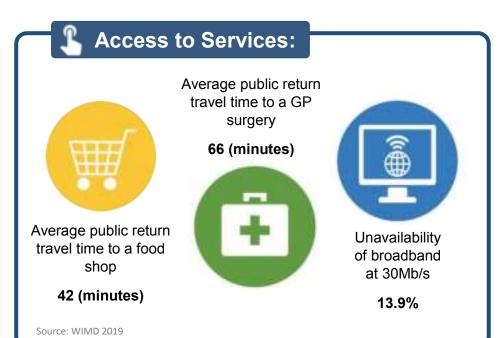
Source: WIMD 2019



Wales

432

91%



#### **⊯** Physical Environment: Borth & Ceredigion **Bont-goch** Average distance to nearest Park, Public Garden, or 1571 914

Playing Field (m) Percentage of addresses 92% 88% with private outdoor space Households at risk of 25.9 22.5 flooding score

Source: WIMD 2019 & ONS 2021

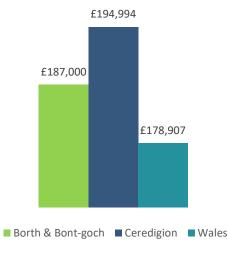
•	•	•	
,	$\sim$	o	
/		٦	
	_	. 1	
_		_	

### **Housing and living arrangements:**


_	Borth & B	Ceredigion	
	Number	%	
Total households	3,291	-	31,562
All one person households	1,009	30.7%	10,456
All households with dependent children	908	27.6%	7,203
All households aged 65+	784	23.8%	8,261
Average household size (persons)	2.3	-	2.3

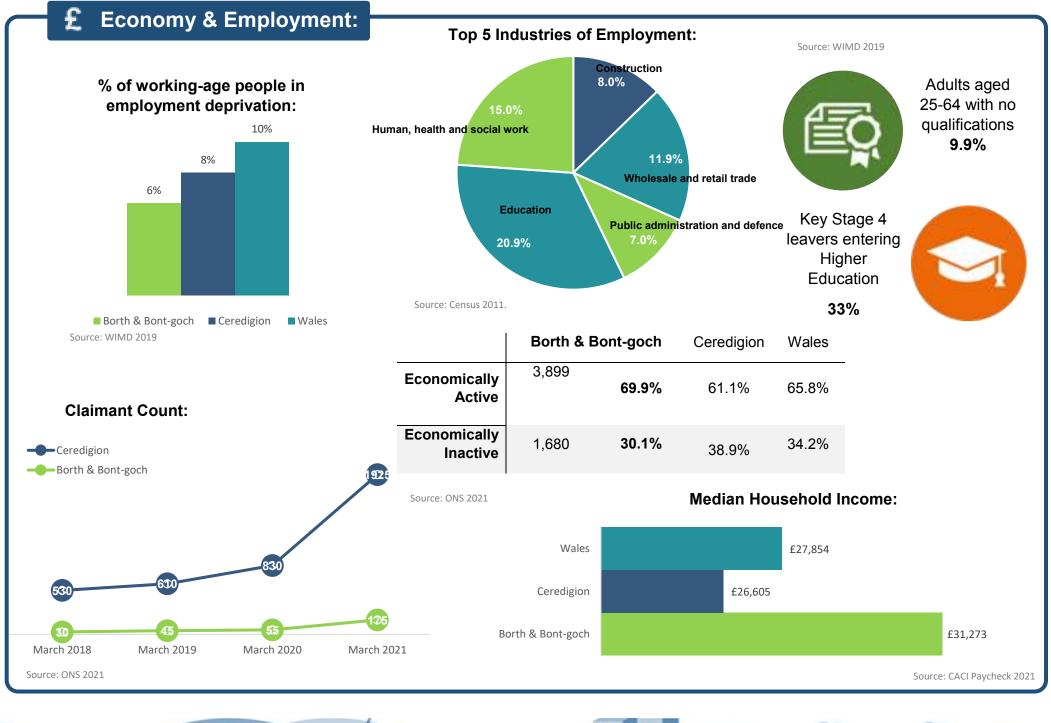
Source: Census 2011

### **Average House Prices:**

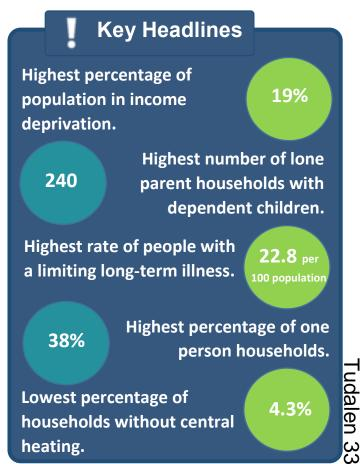


Source: ONS. Median House Prices 2020









The Cardigan and Aberporth area is situated at the very southern tip of Ceredigion and covers around 78.6km². Although the area is one of the smallest community areas in Ceredigion, it includes the second largest town in Ceredigion, Cardigan. It has a range of public and private sector employment opportunities and includes national health and further education institutions. It is well represented in the arts with the Theatre Mwldan and Small Worlds Theatre. Cardigan has a particular tourist appeal due to its built heritage spanning centuries of history and recently restored 12th Century Cardigan Castle. The area includes the Gwbert area, a very attractive area of Cardigan Bay that draws many tourists because of its popular walking spots and spectacular views. Aberporth lies to the north of the area and is another area that attracts many tourists and second home buyers. The western part of the area is largely made up of coastal cliffs and hills, home to many birds and other wildlife. The A487 runs through the area and is key to connecting north and south Wales. The A487 runs through the villages of Penparc and Blaenannerch.

# Population Characteristics:

	Cardigan	& Aberporth	Ceredigion	Wales
Mid-year population 2012	8,801	11.6%	75,932	3,049,971
Mid-year population 2020	8,873	12.2%	72,895	3,169,586
Males	4,342	48.9%	36,262	1,563,524
Females	4,531	51.1%	36,633	1,606,062
Aged 0-15	1,422	16.0%	10,774	562,730
Aged 16-64	4,778	53.8%	43,453	1,938,266
Aged 65+	2,673	30.1%	18,668	668,590
Speak Welsh	4,456	52.0%	47.3%	19%
No Skills in Welsh	3,036	35.5%	42.4%	73.3%

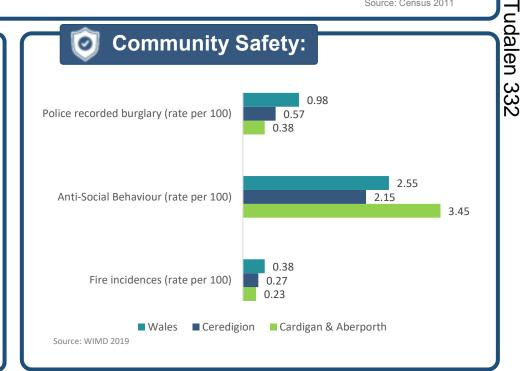
97.7% White 0.3% Black/ 0.2% African/ Other **Ethnic** Caribbean Groups 1.0% 0.8% Asian / Asian British Source: Census 2011

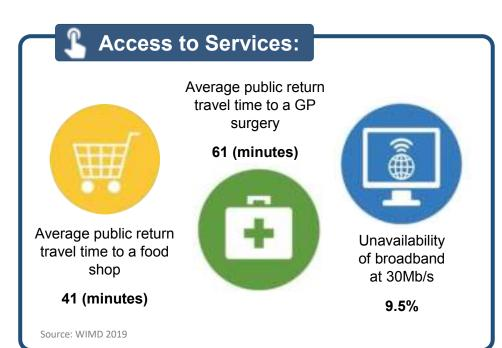
Source: ONS, MYE: 2012 & 2020 & Census 2011

	Health:
-	
	Houldin

	Cardigan & Aberporth	Ceredigion	Wales
GP-recorded chronic condition (rate per 100)	12.6	12.7	14.3
Limiting long-term illness (rate per 100)	22.8	20.0	22.7
Premature death (rate per 100,000)	397.8	322.4	382.4
GP-recorded mental health condition (rate per 100)	18.4	19.9	23.2
Cancer incidence (per 100,000)	576.8	545.5	611.9
Low birth weight (live single births less than 2.5kg) (%)	5.3	4.8	5.5
Children aged 4-5 who are obese (%)	11.1	10.5	11.8

Source: WIMD 2019





	Cardigan & Aberporth	Ceredigion	Wales
Average distance to nearest Park, Public Garden, or Playing Field (m)	648	914	432
Percentage of addresses with private outdoor space	91%	88%	91%
Households at risk of flooding score	17.1	22.5	-

Physical Environment

# **Housing and living arrangements:**

	Cardiq Aber	Ceredigion	
	Number	%	
Total households	4,165	-	31,562
All one person households	1,587	38.0%	10,456
All households with dependent children	965	23.2%	7,203
All households aged 65+	1,309	31.4%	8,261
Average household size (persons)	2.3	-	2.3


Source:	Census	2011

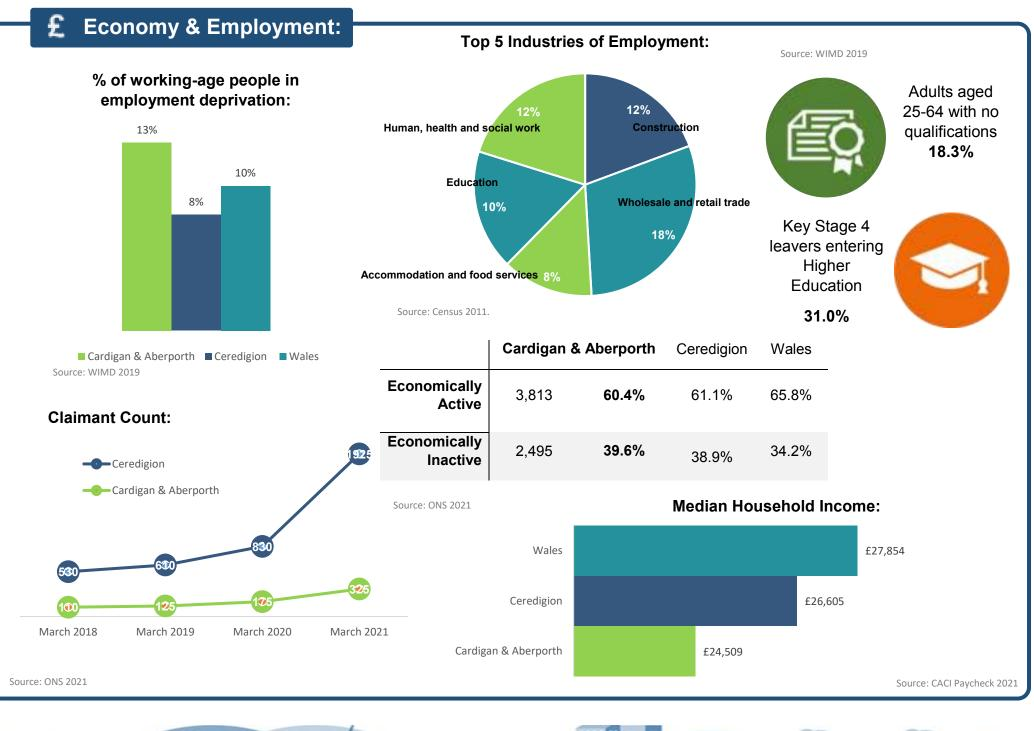
Average House Prices: £194,994					
f	£190,000				
			£178,907		
Cardigar	n & Aberp	orth ■C	eredigion	Wa	

Source: ONS. Median House Prices 2020

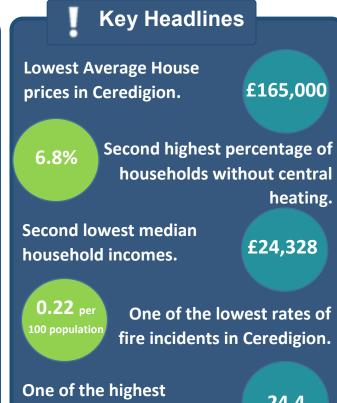
Source: WIMD 2019 & ONS 2021

Wales









households at risk of

flooding score.

Lampeter & Llanfihangel Ystrad is situated to the south east of the county, is a fully in-land area and is approximately 226.7km². One of Ceredigion's main towns of Lampeter is situated within the area. The area is well-known for being home to a large number of Polish migrants. There is one 'all age school' in the area, Ysgol Bro Pedr, which educates children from ages 3 to 18 years old. Lampeter University, is the oldest academic institution in Wales, which offers a wide range of humanities courses. One of the most popular industries of employment is therefore education, with wholesale and retail trade also being popular, likely because of the opportunities in Lampeter town. The area stretches across to the West of the county and includes the villages of Ystrad Aeron, Dihewyd, Trefilan, Talsarn and Nantcwnlle. Llanwnnen is to the south of Lampeter town and Llanfair Clydgoau is to the north. The area surrounding Lampeter town is largely very rural and made up of a hilly topography which includes many woodlands.

# Population Characteristics:

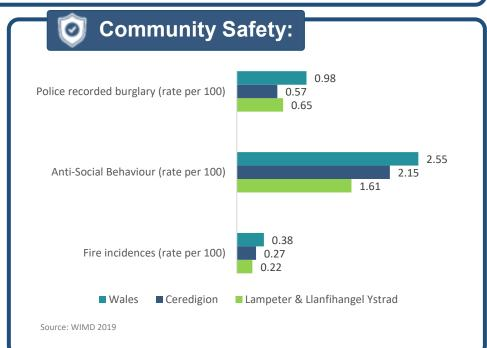
		peter & ngel Ystrad	Ceredigion	Wales
Mid-year population 2012	8,522	11.2%	75,932	3,049,971
Mid-year population 2020	8,191	11.2%	72,895	3,169,586
Males	4,086	49.4%	36,262	1,563,524
Females	4,145	50.6%	36,633	1,606,062
Aged 0-15	1,430	17.5%	10,774	562,730
Aged 16-64	4,626	56.5%	43,453	1,938,266
Aged 65+	2,136	26.1%	18,668	668,590
Speak Welsh	4,240	52.4%	47.3%	19%
No Skills in Welsh	3,168	39.2%	42.4%	73.3%

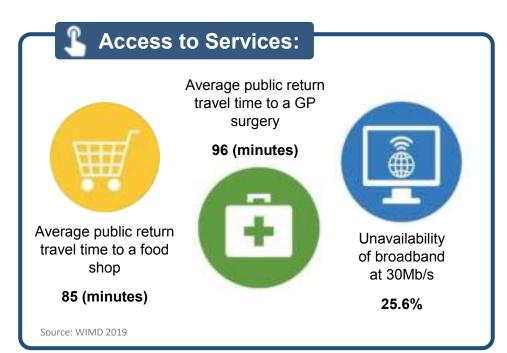
96.2% White 0.3% Black/ African/ Other **Ethnic** Caribbean Groups 1.6% 0.8% Asian / Asian British Source: Census 2011

Source: ONS, MYE: 2012 & 2020 & Census 2011

	Lampeter & Llanfihangel Ystrad	Ceredigion	Wales
GP-recorded chronic condition (rate per 100)	12.5	12.7	14.3
Limiting long-term illness (rate per 100)	20.4	20.0	22.7
Premature death (rate per 100,000)	344.0	322.4	382.4
GP-recorded mental health condition (rate per 100)	19.0	19.9	23.2
Cancer incidence (per 100,000)	523.6	545.5	611.9
Low birth weight (live single births less than 2.5kg) (%)	5.2	4.8	5.5
Children aged 4-5 who are obese (%)	9.2	10.5	11.8

Source: WIMD 2019



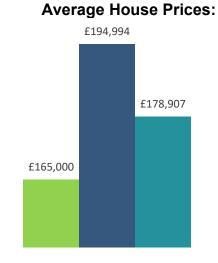


	Lampeter & Llanfihangel Ystrad	Ceredigion	Wales
Average distance to nearest Park, Public Garden, or Playing Field (m)	660	914	432
Percentage of addresses with private outdoor space	88%	88%	91%
Households at risk of flooding score	24.4	22.5	-

Physical Environment


# **Housing and living arrangements:**

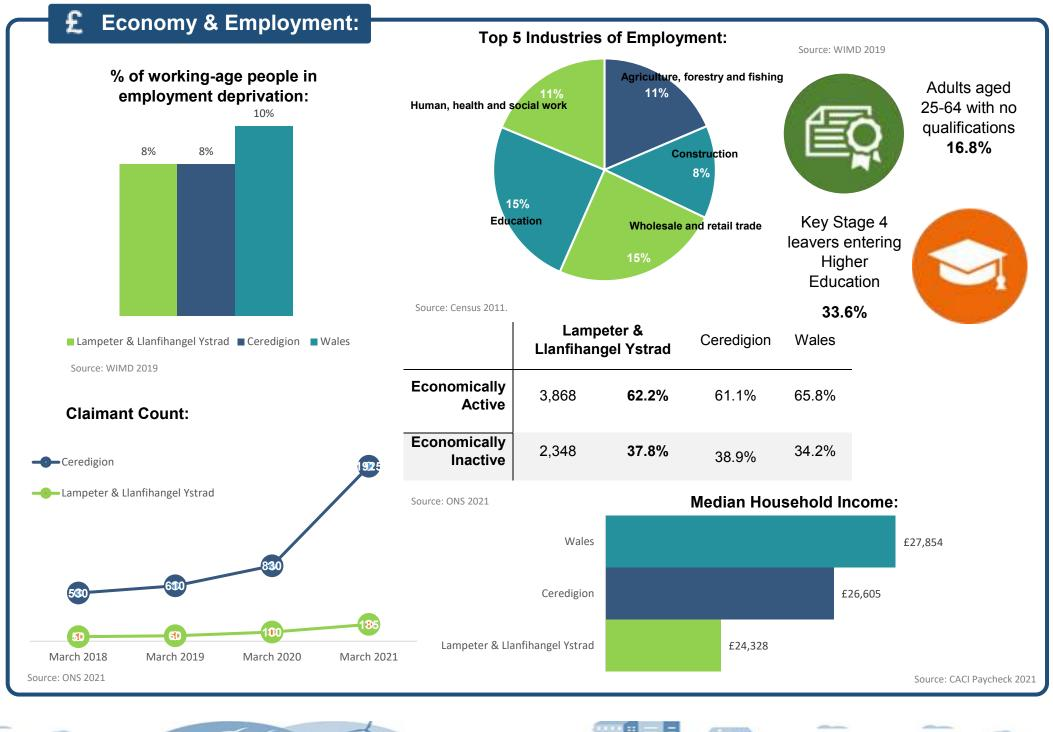
	Lampe Llanfih Yst	Ceredigion	
	Number	%	
Total households	3,432	-	31,562
All one person households	1,093	32.0%	10,456
All households with dependent children	833	24.0%	7,203
All households aged 65+	916	26.7%	8,261
Average household size Source: Cen(persons)	2.3	-	2.3



Source: WIMD 2019 & ONS 2021











mental health condition.

<u>ıdalen</u>

339

100 population

New Quay & Penbryn is situated along the coast in the south of Ceredigion. New Quay is a small seaside town, which is an extremely popular tourist destination. Quay West Caravan Park is situated just slightly to the north of New Quay and is a very important part of the local economy. It is no surprise that the most popular industries of employment are wholesale and retail trade and accommodation and food services in the New Quay and Penbryn area. Llangrannog is to the south of New Quay and is a popular sea side village which attracts many tourists. Llangrannog is also home to one of the Urdd's camps which offers activity holidays, family holidays, educational courses and children's summer camps. To the East of New Quay are the villages of Plwmp and Synod Inn. The A487, which is a key road linking south and north Wales also runs almost directly through the New Quay and Penbryn area.

# Population Characteristics:

	New Qua	y & Penbryn	Ceredigion	Wales
Mid-year population 2012	6,696	8.8%	75,932	3,049,971
Mid-year population 2020	6,579	9.0%	72,895	3,169,586
Males	3,310	50.3%	36,262	1,563,524
Females	3,269	49.7%	36,633	1,606,062
Aged 0-15	929	14.1%	10,774	562,730
Aged 16-64	3,609	54.9%	43,453	1,938,266
Aged 65+	2,041	31.0%	18,668	668,590
Speak Welsh	3,168	48.6%	47.3%	19%
No Skills in Welsh	2,683	41.1%	42.4%	73.3%

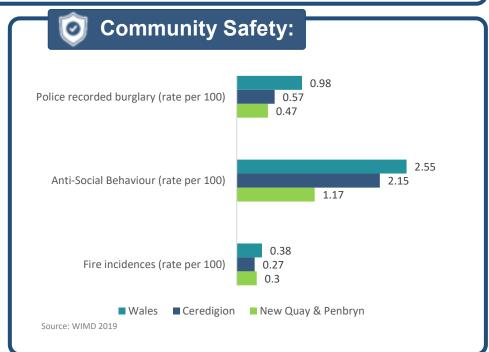
98.7% White 0.1% Black/ African/ Other **Ethnic** Caribbean Groups 0.4% 0.7% Asian / Asian British Source: Census 2011

Source: ONS, MYE: 2012 & 2020 & Census 2011

## Health:

	New Quay & Penbryn	Ceredigion	Wales
GP-recorded chronic condition (rate per 100)	10.6	12.7	14.3
Limiting long-term illness (rate per 100)	19.0	20.0	22.7
Premature death (rate per 100,000)	283.2	322.4	382.4
GP-recorded mental health condition (rate per 100)	14.5	19.9	23.2
Cancer incidence (per 100,000)	537.3	545.5	611.9
Low birth weight (live single births less than 2.5kg) (%)	3.5	4.8	5.5
Children aged 4-5 who are obese (%)	9.5	10.5	11.8

Source: WIMD 2019



### **Access to Services:** Average public return travel time to a GP surgery 104 (minutes) Average public return Unavailability travel time to a food of broadband shop at 30Mb/s 97 (minutes) 26.1%

# **■** Physical Environment:

	New Quay & Penbryn	Ceredigion	Wales
Average distance to nearest Park, Public Garden, or Playing Field (m)	1163	914	432
Percentage of addresses with private outdoor space	88%	88%	91%
Households at risk of flooding score	20.5	22.5	-

Source: WIMD 2019 & ONS 2021

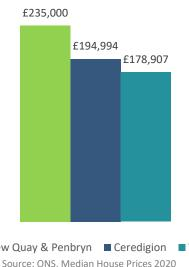
Source: WIMD 2019

# **Housing and living arrangements:**


	New Q Pent	Ceredigion	
	Number	%	
Total households	2,921	-	31,562
All one person households	854	29.2%	10,456
All households with dependent children	653	22.3%	7,203
All households aged 65+	850	29.0%	8,261
Average household size (persons)	2.3	-	2.3

Source: Census 2011

### **Average House Prices:**

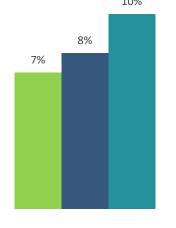






# £ Economy & Employment:

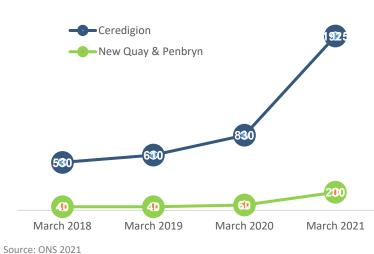
# % of working-age people in employment deprivation:



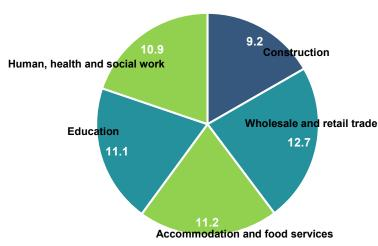
■ New Quay & Penbryn ■ Ceredigion ■ Wales

Source: WIMD 2019

#### **Claimant Count:**



### Top 5 Industries of Employment:



Source: Census 2011.



Source: WIMD 2019

Adults aged 25-64 with no qualifications **16.6%** 

Key Stage 4 leavers entering Higher Education

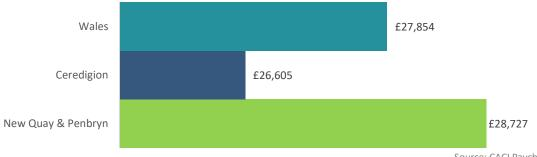
30.0%



	New Quay	& Penbryn	Ceredigion	Wales
Economically Active	3,134	63.7%	61.1%	65.8%
Economically Inactive	1,786	36.4%	38.9%	34.2%

Source: ONS 2021

#### **Median Household Income:**



Source: CACI Paycheck 2021

### **Key Headlines** Average return travel time to 131 public library highest in Ceredigion. Lowest rate of people with 18.3 per limiting long-term illness. 100 population **Highest percentage of** 31.2% unavailability of broadband at 30Mb/s in Ceredigion. Lowest rate of households 11.54 at risk of flooding. 0.98 per

Lowest rates of anti-social

behaviour.

Rheidol, Ystwyth & Caron is by far the largest community area in Ceredigion, covering approximately 758.2km² of the county and stretching across most of the eastern border. The area is largely rural and includes part of the Cambrian Mountains, a largely unspoiled and rugged landscape, dotted with farms and small rural communities. The smallest town in Ceredigion, Tregaron, is situated in the foothills of the Cambrian Mountains and is the chosen site of the 2022 National Eisteddfod of Wales. The Cors Caron National Nature Reserve is situated to the north of Tregaron, which includes three raised bogs, and is home to a mix of unique habitats and a variety of wildlife. The area includes the agricultural villages of Pontrhydfendigaid and Pontrhydygroes. The north of the area includes a part of the A44 which links Ceredigion with east Wales and the midlands, this road runs through Goginan and Ponterwyd. To the south of Ponterwyd lies Devils Bridge, this village is famous for the Devils Bridge Falls, which is a popular tourist attraction. The west of the area lies along the coast and includes a part of the A487 coastal road which runs through Llanfarian and Rhydyfelin, popular areas on the outskirts of Aberystwyth.

Tudalen 343

100 population

### Population Characteristics:

	-	Ystwyth & aron	Ceredigion	Wales
Mid-year population 2012	11,609	15.3%	75,932	3,049,971
Mid-year population 2020	11,623	15.9%	72,895	3,169,586
Males	5,686	48.9%	36,262	1,563,524
Females	5,937	51.1%	36,633	1,606,062
Aged 0-15	1,896	16.3%	10,774	562,730
Aged 16-64	6,433	55.3%	43,453	1,938,266
Aged 65+	3,294	28.3%	18,668	668,590
Speak Welsh	6,213	54.7%	47.3%	19%
No Skills in Welsh	4,025	35.4%	42.4%	73.3%

10.5

10.5

Wales

14.3

22.7

382.4

23.2 611.9

5.5

11.8

97.3% White 0.3% Black/ African/ Other **Ethnic** Caribbean Groups 1.1% 0.6% Asian / Asian British Source: Census 2011

Source: ONS, MYE: 2012 & 2020 & Census 2011

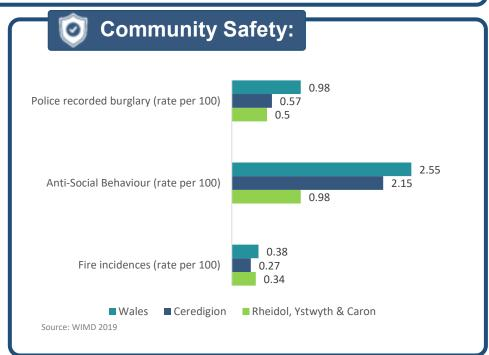
births less than 2.5kg) (%)

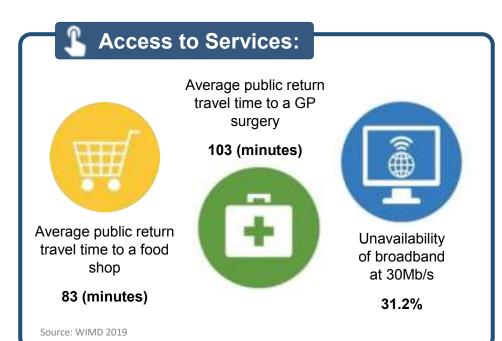
Children aged 4-5 who are

<b>Health:</b>	Rheidol, Ystwyth & Caron	Ceredigion
GP-recorded chronic condition (rate per 100)	12.8	12.7
Limiting long-term illness (rate per 100)	18.3	20.0
Premature death (rate per 100,000)	285.2	322.4
GP-recorded mental health condition (rate per 100)	19.9	19.9
Cancer incidence (per 100,000)	505.4	545.5
Low birth weight (live single	4.7	4.8

obese (%)

Source: WIMD 2019





Physical Enviro	nment:		
	Rheidol, Ystwyth & Caron	Ceredigion	Wales
Average distance to nearest Park, Public Garden, or Playing Field (m)	1512	914	432
Percentage of addresses with private outdoor space	90%	88%	91%
Households at risk of flooding score	25.6	22.5	-

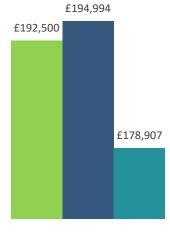
# **Housing and living arrangements:**

	Rhei Ystwyth	Ceredigion	
	Number	%	
Total households	5,027	-	31,562
All one person households	1,509	30.0%	10,456
All households with dependent children	1,272	25.3%	7,203
All households aged 65+	1,366	27.2%	8,261
Average household size (persons)	2.3	-	2.3


Source: Census 2011

#### **Average House Prices:**

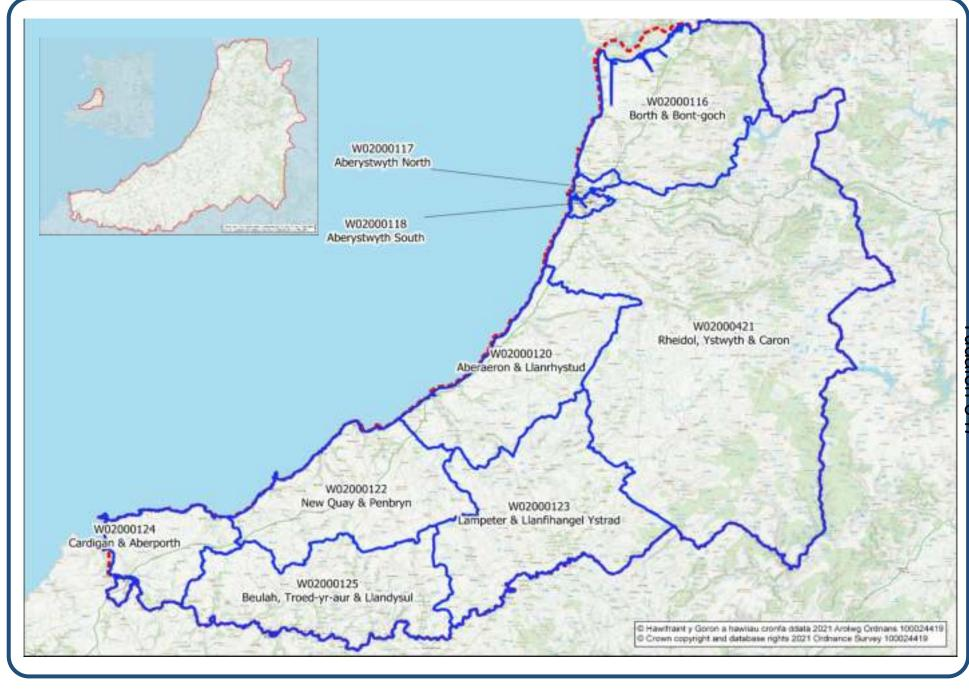
Source: WIMD 2019 & ONS 2021







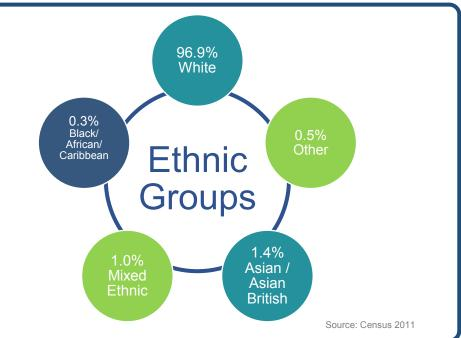
#### **Economy & Employment: Top 5 Industries of Employment:** Source: WIMD 2019 % of working-age people in Adults aged 10% employment deprivation: Construction 15% 25-64 with no 10% qualifications Human, health and social work 13.2% 8% 10% Agriculture, forestry and fishing 7% Education Key Stage 4 Wholesale and retail trade 17% leavers entering 12% Higher Education Source: Census 2011. 34.5% Rheidol, Ystwyth & Ceredigion Wales ■ Rhiedol, Ystwyth & Caron ■ Ceredigion ■ Wales Caron Source: WIMD 2019 **Economically** 5,738 67.8% 61.1% 65.8% **Active Claimant Count: Economically** 2,724 32.2% 34.2% **—**Ceredigion 38.9% Inactive Rheidol, Ystwyth & Caron **Median Household Income:** Source: ONS 2021 Wales £27,854 £26.605 Ceredigion Rheidol, Ystwyth & Caron £28,501 March 2018 March 2019 March 2020 March 2021 Source: ONS 2021 Source: CACI Paycheck 2021



# Population Characteristics:

	Cere	edigion	Wales
Mid-year population 2012	75,932	2.5%	3,049,971
Mid-year population 2020	72,895	2.3%	3,169,586
Males	36,262	49.7%	1,563,524
Females	36,633	50.3%	1,606,062
Aged 0-15	10,774	14.8%	562,730
Aged 16-64	43,453	59.6%	1,938,266
Aged 65+	18,668	25.6%	668,590
Speak Welsh	34,964	47.3%	19%
No Skills in Welsh	31,286	42.4%	73.3%

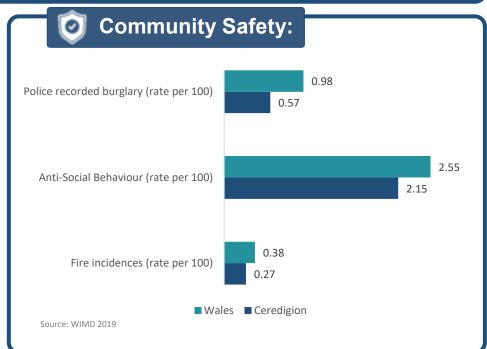
Source: ONS, MYE: 2012 & 2020 & Census 2011

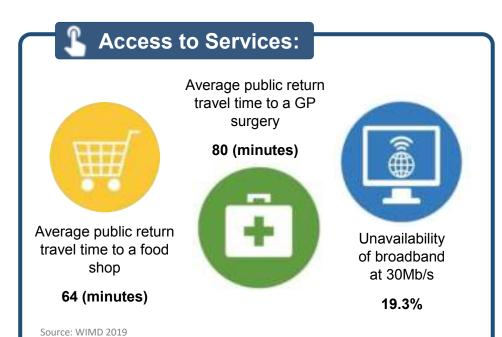


# Health:

	Ceredigion	Wales
GP-recorded chronic condition (rate per 100)	12.7	14.3
Limiting long-term illness (rate per 100)	20.0	22.7
Premature death (rate per 100,000)	322.4	382.4
GP-recorded mental health condition (rate per 100)	19.9	23.2
Cancer incidence (per 100,000)	545.5	611.9
Low birth weight (live single births less than 2.5kg) (%)	4.8	5.5
Children aged 4-5 who are obese (%)	10.5	11.8

Source: WIMD 2019





# **Physical Environment:**

	Ceredigion	Wales
Average distance to nearest Park, Public Garden, or Playing Field (m)	914	432
Percentage of addresses with private outdoor space	88%	91%
Households at risk of flooding score	22.5	-

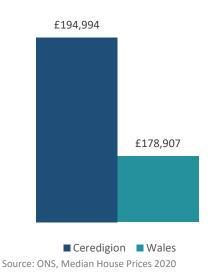
Source: WIMD 2019 & ONS 2021


## **Housing and living arrangements:**

	Ceredigion		
	Number	%	
Total households	31,562	-	
All one person households	10,456	33.1%	
All households with dependent children	7,203	22.8%	
All households aged 65+	8,261	26.2%	
Average household size (persons)	2.3	-	

Source: Census 2011

### **Average House Prices:**





#### **Economy & Employment: Top 5 Industries of Employment:** Source: WIMD 2019 Construction % of working-age people in 10% Adults aged employment deprivation: 15% 25-64 with no Human, health and social work 10% qualifications 14.4% Wholesale and retail trade 8% 12% Education Key Stage 4 17% Agriculture, forestry and fishing leavers entering 10% Higher Education Source: Census 2011. 32.2% ■ Ceredigion ■ Wales Ceredigion Wales Source: WIMD 2019 **Economically** 35,064 61.1% 65.8% **Active Claimant Count: Economically** 22,341 34.2% 38.9% Inactive **Ceredigion Median Household Income:** Source: ONS 2021 Wales £27,854 Ceredigion £26,605 March 2018 March 2019 March 2020 March 2021 Source: ONS 2021 Source: CACI Paycheck 2021

# 9: National Well-being Indicators

The 46 National Indicators measure progress towards delivering the seven National Well-being Goals. Ceredigion's Assessment of Local Well-being has considered the indicators in its production and in particular where they assist our understanding of well-being in the County, and references can be found throughout this document. The following table provides a summary of the latest results for reference and the Well-being Goals that it supports.

A prosperous Wales
A resilient Wales
A healthier Wales
A more equal Wales

A Wales of cohesive communities

A Wales of vibrant culture and thriving Welsh language
A globally responsible Wales

N/A Data not available at county level

			Date of		Goals						
Nati	onal Well-being Indicators	Ceredigion	Wales	result	1	2	3	4	5	6	7
1	Percentage of live single births with a birth weight of under 2,500g	5.5%	6.1%	2020	•	•			•	•	•
2	Healthy life expectancy at birth including the gap between the least and most deprived	6.7 Female 9.3 Male	18.2 Female 18.7 Male	2010-14							
3	Percentage of adults who have fewer than two healthy lifestyle behaviours	10.80% (2019/20)	7.41%	Q4 2020/21	•	•					•
4	Levels of nitrogen dioxide (NO2) pollution in the air	4	9	2019				•	•	•	
5	Percentage of children who have fewer than two healthy lifestyle behaviours	N/A	12.31%	2017/18	•	•					•
6	Measurement of development of young children	N/A	7 in 10 Pupils at a stage of development consistent with or greater than their age in personal & social development, well-being and cultural diversity	2019	•	•	•	•	-	•	•
7	Average capped 9 points score of pupils, including the gap between those who are eligible or are not eligible for free school meals	N/A	74.9% (A*-C)	2019/20	•	•	•		•		•
8	Percentage of adults with qualifications at the different levels of the National Qualifications Framework	86.9% Level 2+ 72.9% Level 3+ 51.6% Level 4+ 4.8% None	80.9% Level 2+ 62.3% Level 3+ 41.4% Level 4+ 7.3% None	2020		•	•	-	٠	•	٠
9	Gross Value Added (GVA) per hour worked (relative to UK average)	70.22	84.10	2019		•	•		•	•	•

				Date of				Goal	S		
Natio	onal Well-being Indicators	Ceredigion	Wales	result	1	2	3	4	5	6	7
10	Gross Disposable Household Income per head	£16,673	£17,100	2018		•					•
11	Percentage of businesses which are innovation-active	N/A	34%	2016-18			•	•	•	•	
12	Capacity (in MW) of renewable energy equipment installed	266	4,059	2019			•	•		•	
13	Concentration of carbon and organic matter in soil (gC per Kg)	N/A	107.6	2013-16			•	•		•	
14	The Ecological Footprint of Wales (Mgha = million global hectares)	N/A 3.59 (gha/c)	10.05 3.28 (gha/c)	2011			•		•	•	•
15	Amount of waste generated that is not recycled, per person	226 kg	180 kg	2018/19			•	•		•	
16	Percentage of people in employment, who are on permanent contracts (or on temporary contracts, and not seeking permanent employment) and who earn more than 2/3 of the UK median wage	N/A	70.7%	2020		•	•	•			•
17	Gender pay difference	-£3.08	£0.59	2020			•		•	•	
18	Percentage of people living in households in income poverty relative to the UK median: measured for children, working age and those of pension age	32.4% All ages (2020) 32.9% All ages Wales (2020)	30.6% Children 22.35% Working age 17.86% Pensioners	2017-20	-	-	•	•	•	•	•
19	Percentage of people living in households in material deprivation	11%	13%	2019/20							
20	Percentage of people moderately or very satisfied with their jobs	N/A	82%	2019/20		•				•	•
21	Percentage of people in employment	73.3%	72.2%	31 Mar 2021		•					•
22	Percentage of people in education, employment or training, measured for different age groups	N/A	88.9% 16-18yrs 84.3% 19-24yrs	2019		•				•	•
23	Percentage who feel able to influence decisions affecting their local area	18%	19%	2018/19	•	•	•			•	
24	Percentage of people satisfied with their ability to get to/ access the facilities and services they need	70%	80%	2018/19	•	•					•
25	Percentage of people feeling safe at home, walking in the local area, and when travelling	89%	71%	2018/19	•	•				•	•
26	Percentage of people satisfied with local area as a place to live	94%	85%	2018/19	•						


			redigion Wales	Date of result	Goals						
Nati	onal Well-being Indicators	Ceredigion			1	2	3	4	5	6	7
27	Percentage of people agreeing that they belong to the area; that people from different backgrounds get on well together; and that people treat each other with respect	58%	52%	2018/19					•	•	
28	Percentage of people who volunteer	30%	26%	2019/20		•	•	•			
29	Mean mental well-being score for people	N/A	51	2018/19	•	•			•	•	•
30	Percentage of people who are lonely	N/A	15%	2019/20	•					•	•
31	Percentage of dwellings which are free from hazards	N/A	82%	2017/18	•					•	•
32	Number of properties (homes and businesses) at medium or high risk of flooding from rivers and the sea	513 River 557 Tidal	20,518 River 9,792 Tidal	2019	•				•	•	•
33	Percentage of dwellings with adequate energy performance	N/A	47%	2017/18				•	•	•	
34	Number of households successfully prevented from becoming homeless per 10,000 households	32	405	2019/20						•	•
35	Percentage of people attending or participating in arts, culture or heritage activities at least three times a year	66%	71%	2019/20		•	•		•	•	•
36	Percentage of people who speak Welsh daily and can speak more than just a few words of Welsh	36%	10%	2019/20	•	•	•	•			
37	Percentage of people who can speak Welsh	47.3%	19.0%	2011	•	•	•	•			
38	Percentage of people participating in sporting activities three or more times a week	34%	32%	2019/20		-	•		•	•	•
39	Percentage of museums and archives holding archival/heritage collections meeting UK accreditation standards	N/A	59% Museums 86% Archives	2019	•	•	•	•	•	•	•
40	Percentage of designated historic environment assets that are in stable or improved conditions	79% Monuments 76.6% Listed Buildings	59% Monuments 76% Listed Buildings	2020/21						•	•
41	Emissions of greenhouse gases within Wales (MtCO2e)	N/A	77.0	2019				•	•	•	
42	Emissions of greenhouse gases attributed to the consumption of global goods and services in Wales (MtCO2e)	N/A	34	2011				•		•	•
43	Areas of healthy ecosystems in Wales (ha)	N/A	640,827	2018							

		Ceredigion Wales		Date of	Goals						
Nati	National Well-being Indicators		Wales	result	1	2	3	4	5	6	7
44	Status of Biological diversity in Wales	Indicator under development				•	•				
45	Percentage of surface water bodies, and groundwater bodies, achieving good or high overall status	N/A	40%	2019	•			•			
46	The social return on investment of Welsh partnerships within Wales and outside of the UK that are working towards the United Nations Sustainable Development Goals	Indicator under development					•	•	•	•	

# Regional Framework for Engagement and Consultation







**Awdur** / Author: Carmarthenshire, Ceredigion & Pembrokeshire Regional Working Group

# **Contents**

1. Introduction	2
2. Background	2
3. Regional Approach to Engagement and Consultation	3
3.1 Linking the Future Generations and Social Services and Well-being Acts	4
3.2 Standards	5
3.3 Core Engagement Themes	5
3.4 Stakeholder Engagement	6
3.5 Recent Relevant Consultation	6
3.6 Clarification on Conducting the Regional Well-being Survey	7
3.7 Engagement Options	8
3.8 Regional and Local Approach	8
4. The Action Plan	10
Appendix 1 – Timeline	12
Appendix 2 – West Wales PSB Group Structure	13

# Assessment of Local Well-being: Regional Framework for Consultation and Engagement

#### 1. Introduction

The Regional Engagement and Consultation Framework aims to provide a standardised approach to conducting the engagement and consultation activity for the Assessment of Local Wellbeing across the three PSB areas of Carmarthenshire, Ceredigion, and Pembrokeshire. Our 'engagement led' approach to the Assessment ensures the views of our citizens are the main drivers for producing the document and placing them at the heart of the next Well-being Plan. The regional approach to engagement and consultation provides opportunity to gather locally held views and priorities (attitudinal data), contextualise and probe salient quantitative findings and plug any gaps in the analysis.

#### 2. Background

Well-being Assessments and Population Assessments are requirements of the Well-being of Future Generations (Wales) Act 2015, and Social Services and Wellbeing (Wales) Act 2014, respectively.

Engagement and Consultation is a critical source of information - it provides **qualitative data** which will help us to understand people's lived experiences, attitudes, and stories. Furthermore, this process will help identify gaps in the data and point to those groups that may be 'hidden' in numbers (for example, the homeless community). It will also complement the **quantitative data** gathered, resulting in deeper and more 'nuanced' insights. Fig 1. shows the four stages of producing the Assessments.

Fig 1. The four stages to delivering the Assessments of Local Well-being



A sound Well-being Assessment or Population Assessment is built on data of both varieties (qualitative and quantitative) and the relationship is dynamic – the data might suggest that an issue is a concern but the qualitative data will confirm or deny if it is a concern to citizens, and equally whether people's perceptions are backed up by the data. An effective combination of these during the data analysis will help establish the Assessments as having a high degree of policy relevance, particularly in the context of driving Well-being Plans.

#### 3. Regional Approach to Engagement and Consultation

Effectively involving people and communities is at the heart of improving well-being. Therefore, engagement and consultation will be the key driver during this round of assessments, and will be conducted in two steps – the initial engagement and then the consultation on the draft Assessment of Local Well-being.

Engagement work with partners, stakeholders and citizens will take place during August-September 2021. Subsequently, an analysis of the findings will be undertaken with the aim of completing the first set of draft Assessments by the autumn of 2021.

Consultation on the draft Assessments will be conducted between November and January 2021, before being revised and published in late March 2022. The Assessment will be the corner-stone in the building of the next Well-being Plans by May 2023. Fig 2 displays the activities and timescales to deliver the engagement and consultation for the Assessments. A more detailed timeline outlining the main deliverables of the Assessments up to the publication date in March 2022, is included at Appendix 1.

Fig 2. Delivering the West Wales Engagement Led Approach

		Timescales	Activity				
Key Driver	Third Sector	May - Jun 2021	Regional engagement with PSB members on the Regional Survey				
Consultation	Citizens PSB Fartners Businesses Covnmunity Groups	Jul 2021	Regional Survey Group designs the Regional Well-being Survey				
		Aug - Sep 2021	The Regional Survey is run along with local stakeholder events				
1	Other Public Service Frontiers	Nov - Dec 2021	Consultation on the draft Assessments of Local Well-being				

The regional approach to engagement and consultation will enable partners to both take advantage of combining resources at a regional level, but also providing the flexibility to deploy them locally to capture bespoke local data:

#### **Combine resources regionally**

- Planning including agreeing this Regional Framework document, the Joint Methodology and the overall timescales for production.
- Sharing capacity including the process of recruiting a Regional Well-being Coordinator, liaising with the Local Government Partnership Team on progress and applying for Coproduction Network for Wales' support.
- Delivery of 'set piece' engagement exercises that can be delivered at scale including the running of PSB Member engagement workshops to capture their
  views across the three PSB areas, and also designing and running of the
  regional well-being survey.

#### Use a common format with own resources and deploy locally

- The identification of pre-existing relevant consultation data.
- Delivery of engagement exercises to a standard format but undertaken on a county basis, for example the stakeholder toolkit for running local stakeholder events.

#### 3.1 Linking the Future Generations and the Social Services and Well-being Acts

The table below demonstrates how the Social Services Well-being (Wales) Act requirements are similar to those of the Well-being of Future Generations Act (Wales) 2015 Act. Where possible, opportunities will be taken to align the engagement and consultation activity to meet the requirements of both legislation. This may be through combining engagement activity, the sharing of expertise or simply through coordinating both so they complement each other.

Table 1: Engagement requirements of the Well-being of Future Generations (Wales) Act 2015 and Social Services and Well-being (Wales) Act 2014

	WFG Act	SSWB Act
Key population groups	Communities in the area; communities of interest in the area; town and community councils  Key groups suggested in line with Equality Act (also vulnerable / disadvantaged children, young people and people with care and support needs)	Carers and people with support needs including children & young people; physical disability; learning disability; mental health; older people; victims of domestic abuse
'Well-being' definition	Economic, social, environmental and cultural	Individual (carers and those with support needs)
Scale of assessment	County and community areas	Region (with county dimension)

#### 3.2 Standards

We will adopt the following National Principles and Standards into our engagement work and activities:

- The National Principles for Public Engagement in Wales the Principles were developed by Participation Cymru and have been endorsed by the Welsh Government.
- Children and Young People's National Participation Standards
- Five Principles of Co-production co-production is an asset-based approach to public services that enables people providing and people receiving services to share power and responsibility, and to work together in equal, reciprocal and caring relationships.

#### 3.3 Core Engagement Themes

Engagement will focus on the attitudes, feelings and experiences of well-being of different groups across the three PSBs areas, especially in terms of:

- Social well-being
- Economic well-being
- Environmental well-being
- Cultural well-being

Similar to the last round of assessments, we will be adopting the 'life stages model', which allows a unique insight into the differences and similarities in experiences of well-being throughout a person's life. There are five life stages, namely New Beginnings, Childhood, Youth, Working Age Adults and Older Adults, see Fig 3. This approach corresponds to evidence that our personal well-being changes over time and provides the following specific benefits:

- It provides a way of integrating across themes by focusing for example in considering the relationship between deprivation, housing quality and health.
- Using it in the engagement and consultation provides a detailed understanding of well-being for individuals and their public service needs.

Fig 3: The Life Stages Approach Adopted by the three PSBs



#### 3.4 Stakeholder Engagement

Gathering the views of the local community, particularly the harder to reach groups and those with protected characteristics is of vital importance to undertaking the assessments. This time, specific provision also needs to be made in view of the Covid-19 pandemic to ensure the engagement remains inclusive and that those citizens unable to contribute online or remotely, are catered for. As such, a comprehensive stakeholder analysis has been carried out to identify the common set of groups to engage with, including the following:

Core Stakeholder List		
Chambers of Trade	Youth councils / groups	Homelessness Forum/ groups
Town and Community Councils	Student unions	Religious groups
Community enterprise groups	50+ Fora	Covid-19 support groups
Service user and carer groups	Family centres / parents	Hywel Dda Stakeholder List
Trade Unions	Schools / schools councils	Red Cross
Citizens' panels	Sports associations	Landlords Forum
Carers Fora	Governing bodies	Adult community learning organisations
PSB partner organisations	Businesses and tourist venue	Supporting People Forum
Disability / access groups	Armed Forces Veterans Forum	Strategic Housing Partnerships
Dementia actions groups	Foster carer groups	Third Sector Organisations
Tenant associations	Young carers groups	Young Farmers Clubs
Other equality groups	Mental Health groups/ forum	Youth Clubs
Charities helping carers and those with support needs	Flying Start Locality Groups	Carers' Register
After schools clubs	Religious Groups	Community and Sports Groups
Family Centres	Further and Higher Education	GP Surgeries
Housing Associations / RSLs	Community Papers	Parent Teacher Associations
Private Sector Nurseries / Play Schemes	School Governors	WI
Community Safety Partnerships	Gypsy and Traveller Network	Local Action Group
Covid Community Support Groups	Age Cymru	Hywel Dda Stakeholder List

#### 3.5 Recent Relevant Consultation

One of the key sources available to PSBs are recent consultations, a sample list for Ceredigion is shown below:

- Mid and West Wales Regional Strategic Plan (2017-2020)
- Strategic Equality Plan (2020-2024)
- Aberystwyth University Research: The impact of Covid-19
- Building a healthier future after Covid Hywel Dda
- Economic Impact Update Report
- Boosting Ceredigion's Economy: A Strategy for Action

- Nature re-connecting
- Local Development Plan Consultation
- Public Engagement on Waste
- Welsh Government consultation on the Curriculum for Wales Enabling Pathways guidance
- Physical Activity Strategy Consultation
- Welsh Government Race Equality Action Plan consultation

The gap analysis in the light of recent consultations will vary per county. It is suggested that engagement activity specific to each county will reflect and address this variation.

#### **3.6 Engagement Options**

Technique	Description	Considerations	Scale of delivery	Timescales
Regional Wellbeing Survey	Collecting qualitative and quantitative data via a regional survey. Paper and online copies will be available (incl. easy read and plain text). Online submissions to be encouraged, but paper survey available on a request basis.  Links to online survey circulated to all stakeholders identified in the Core Stakeholder List.  Telephone service will be provided to ensure that everyone has the opportunity to take part whilst we remain in lockdown and with social distancing measures in place. (Ceredigion only)	<ul> <li>Cost</li> <li>Time – each county to coordinate dissemination and input of surveys</li> <li>Inclusion of demographic Qs to disaggregate / cross-tab results.</li> <li>Ensure that the paper survey methods are Covid-19 risk assessed and comply with Local Authority guidelines.</li> <li>Ensure that methods are available to citizens who do not have digital access.</li> <li>Survey fatigue</li> </ul>	Regional	i) Preparatory work (survey design & sampling) July 2021 ii) Delivery (response time, data input & mailout on request) – 26 <sup>th</sup> July to 9 <sup>th</sup> August iv) Aim to run Regional Well-being Survey 10 <sup>th</sup> August to 8 <sup>th</sup> October 2021 9 weeks iii) Analysis – 11 <sup>th</sup> October to 29 <sup>th</sup> October
Stakeholder Events	Inviting key stakeholders to interactive stakeholder events to debate and discuss pertinent issues in groups. Held via video conference. Utilise quick polls and key discussion questions.	<ul> <li>Target audience</li> <li>Attendance</li> <li>Stakeholder toolkit</li> <li>Access to those without digital access</li> </ul>	Common approach agreed regionally and delivered local	<ul> <li>Lead-in time of 3 weeks (publicity, setting agenda)</li> </ul>
Focus Groups	Focus groups from PSB organisations to sense check the draft Assessment of Wellbeing and gather expert views.	<ul><li>Attendance</li><li>Focus Group membership</li><li>Capacity of all PSB Member organisations</li></ul>	Local	Once events listed and format established, reactive approach can be taken.
'Piggy- backing' events & meetings	Join meetings virtually which have already been established.	<ul><li>Identifying suitable events / meetings</li></ul>	Local	Once events listed and format established, reactive approach can be taken

Engagement HQ	An interactive engagement platform. If in place in time, Engagement HQ offers an attractive online opportunity for people to engage with the Assessment of Well-being. Tools include forums, ideas, places and stories.	<ul><li>Success of trial</li><li>Timeliness</li></ul>	Regional	•	Dependent on whether the software is available in time and the success of the trial.
------------------	-------------------------------------------------------------------------------------------------------------------------------------------------------------------------------------------------------------------------	-------------------------------------------------------	----------	---	--------------------------------------------------------------------------------------

#### 3.7 Clarification on Conducting the Regional Well-being Survey:

The **Regional Engagement Working Group**, comprising of 'engagement leads' from PSB organisations across the three areas, will be setup in May/June 2021 and run workshops to record partners views on how the engagement and consultation should be conducted for this round of assessments, along with views on the themes that should be included.

The **Regional Survey Group**, consisting of the engagement leads for the local authorities and any PSB members interested in being involved in the detail of survey design, will meet during July 2021 to consider the feedback from PSB Members and develop the Regional Well-being Survey and stakeholder engagement activities. The survey itself will be hosted by Carmarthenshire County Council but analysed by individual PSBs. The structure of the West Wales PSB groups is contained in Appendix 2 for reference.

Individual partners will manage the dissemination and data input of **paper/physical returns** for their area/organisation. (Physical returns include the easy-read and plain text versions of the survey).

Successful engagement and consultation relies on **effective communication**. Although the content will be developed centrally, individual partners will maximise the opportunities to publicise the regional survey and stakeholder events through existing local channels. Mechanisms include free council papers, websites, social media and any others used by individual organisations.

#### 3.8 Regional and Local Approach

At the local (county) level, Councils will take the lead on running the Regional Wellbeing Survey but will fully engage with all PSB partners. The three Authorities will share best practice and ideas through the Regional Survey Group in relation to the proposed approach, in the interests of learning and improved practice. The distinction between those activities delivered regionally and locally is shown overleaf:

#### Agreed regionally, delivered regionally:

 Agree to undertake standard Regional Well-being Survey (authorities to determine the methods of dissemination)

#### Agreed regionally, delivered locally (per PSB area):

- Map and engage existing meetings and events ('piggybacking') delivered according to common format (with scope for county variation)
- Stakeholder event deliver according to common format (with scope for county variation)

#### Agreed locally, delivered locally:

- Undertake gap analysis of existing recent consultation to help determine issues of county-specific engagement and consultation interest
- Develop list of local stakeholders
- Implement communications plan for engagement and consultation opportunities

### 4. Action Plan

The Action Plan to deliver the Regional Well-being Survey and the Stakeholder Engagement Events is outlined below.

What	How	When (completion)	Who	Comment
Overall approach to the engagement and consultation for the Assessment of Local Well-being	Agreed through each of the PSBs	February 2021	All	Agreement to will in partnership with regional colleagues which will enable the sharing of resources, capacity and expertise across the three counties.
Identify engagement leads from PSB member organisations	Leads identified through organisational contacts	1- 21 May 2021	All	To establish the appropriate contacts to be involved in the Regional Engagement Working Group
Regional Engagement Working Group Meetings	Workshops held with all PSB Members' engagement leads	28 May 2021 & 11 June 2021	All	To seek views on the overall approach to engagement this time and the themes that should be included in the survey
Regional Survey Group	Workshops held with LA engagement leads and PSB member engagement leads who wish to be involved in survey design	8 July 2021 & 9 July 2021	All	Smaller working group tasked with designing and delivering the Regional Well-being Survey based on the feedback from PSB Members to include – survey design, agreement of themes, agreement of questions and timescales.
Agree common format for stakeholder engagement sessions	Workshops held with LA engagement leads and PSB member engagement leads who wish to be involved in stakeholder event design	8 July 2021 & 9 July 2021	All	To be agreed at the Regional Survey Group to include agreement of common format, arrangements for recording information from engagement sessions and agree arrangements for collating engagement reports.
Build the Regional Well-being Survey	Using SNAP surveys and hosted by Carmarthenshire County Council	July 2021	All	Translating the agreed survey from the Regional Survey Group into SNAP ready for 'go live'.
Run Regional Well-being Survey	Live SNAP survey available online and physical formats and advertised locally	10 <sup>th</sup> August to 8 <sup>th</sup> October 2021	All	The SNAP survey goes live online and paper copies (easy read, plain text) are available if required, and the survey is advertised locally.

What	How	When (completion)	Who	Comment
Deliver engagement sessions to identified stakeholder meetings	Using the agreed common format for stakeholder events	August to September 2021	All	Events are held across the three PSB areas alongside the Regional Well-being Survey, and are delivered either by PSB Member organisations.
Deadline for all stakeholder engagement feedback reports	Engagement reports to be fed back to the engagement lead in each LA	15 October 2021	All	The feedback reports in the common format are collated ready for analysis by each LA.
Formal consultation on Wellbeing Assessment report	Document on partner websites Publicity – press releases and social media	November to January inclusive	All	This will be coordinated locally by each LA but aim is to consult at the same time.

### **Appendix 1 - Timeline**

# **Timeline**

LOCAL ASSESSMENT OF WELL-BEING

Develop Joint Methodology Framework

Spring 2021

March 2021

Analysis of Data

Summer 2021

**Analyse Findings** 

Autumn 2021

Consultation on Draft
Assessments

March 2022

PUBLISH FINAL ASSESSMENTS
OF WELL-BEING

Spring 2021

**Conduct Data Review** 

Summer 2021

Commence Engagement

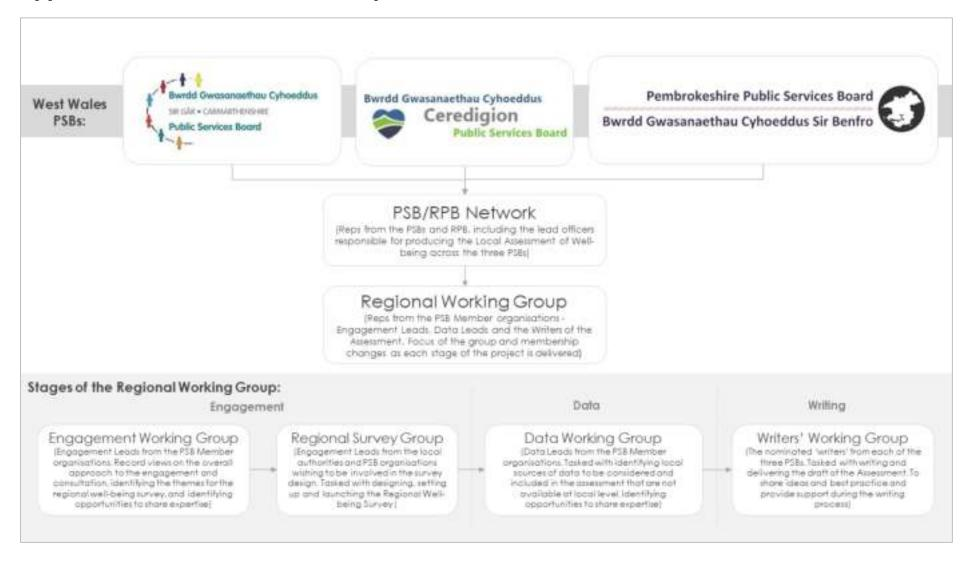
Autumn 2021

Complete First Draft of Assessments

January 2022

Present Final
Assessments to PSB

### **Appendix 2 – West Wales PSB Group Structure**





# Ceredigion Public Services Board Well-being Survey



Engagement Feedback Report

November 2021

# **Contents**

1	Introduction	3
2	Well-being Survey	4
3	Schools Survey	27
4	Stakeholder Events	31
5	Have Your Say Ceredigion	35
6	Protected Characteristics	36

### INTRODUCTION



#### **Background**

Between 10<sup>th</sup> August and 8<sup>th</sup> October 2021, the Ceredigion Public Services Board (PSB) engaged with residents on well-being in the county to complete the Assessment of Local Well-being. The survey was conducted on a regional basis, along with Carmarthenshire and Pembrokeshire, and the questions were standardised to allow for identification of wider regional issues affecting West Wales.

#### **Response Rate**

There were a total of **405** responses to the survey, **39** in Welsh, **366** in English. There were also **741** written comments and suggestions made, and although it's not possible to include them all verbatim in this report, it does provide a selection to demonstrate the differing viewpoints.

### Methodology

Due to the ongoing COVID-19 health pandemic, the survey was made available online and advertised through PSB partners networks and social media. Paper copies were also available, along with an easy read version, and respondents could also provide their responses via the telephone on request. A stakeholder list was created to ensure all partners and local groups were informed of the survey.

The PSB will use the feedback of residents, businesses and other groups to help inform the Assessment of Local Well-being and subsequently the five year Well-being Plan.

It is important to note that the Well-being Survey was only one part of the engagement activity deigned to support the Assessment of Local Well-being. In addition, there were also a number of workshops held with various groups across the county, and hosted by PSB partners. The aim of these were to delve into more detail the issues affecting well-being in the county and to their group. The structure of these sessions used the Three Horizons approach to futures thinking where the first question discussed where we are here and now, the second discussed the transitional period between where we are now and where we want to get to, and the final question discussed where we want to get to, i.e. the Ceredigion we want to create in the future. Further details of the approach taken to the engagement can be found in the Regional Methodology and the Engagement Toolkit.

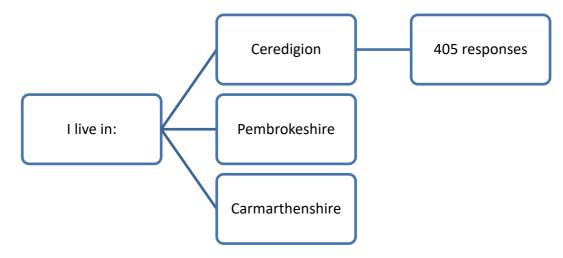
The paragraphs that follow provide a summary of the findings.

### **MONITORING QUESTIONS**

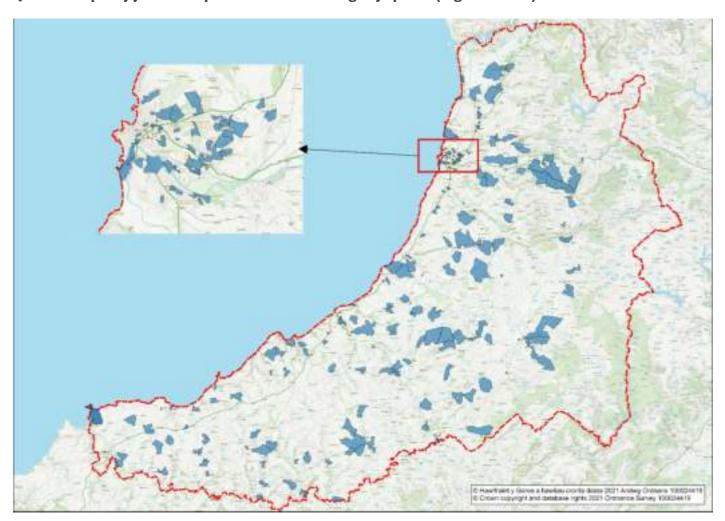


#### Q1. I live in Ceredigion

The first question respondents were asked on our Well-being Survey, was which county they lived, to differentiate data between the regions. Out of 1,333 responses, 405 (30%) said that they lived in Ceredigion.

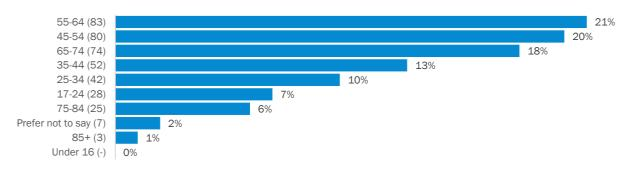


#### Q2.Please specify your home postcode without using any spaces (e.g. SA154EA)



The map above demonstrates where responses have come from in Ceredigion. The second question of the Survey asked respondents to note down their full postcode. A total of approximately 225 different postcodes were noted down for this question. Even though there were 405 responses in total, we must take into account that some people may live in the same postcode area. It is clear from looking at the map above that responses have come from all areas across Ceredigion.

#### Q3. What is your age group?



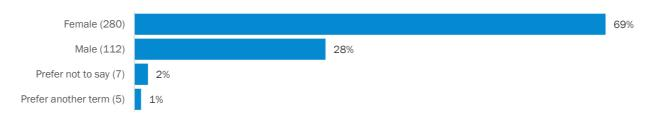
The majority of respondents to our Well-being Survey were aged between 55 and 64 years of age (21%). Very close behind this was the 45 to 54 age group (20%). 18% of responses were from those aged 65 to 74 and 13% from those aged 35 to 44. Just 1% of responses were from those aged 85+. 2% of respondents preferred not to say what their age group was. There were no responses from under 16 year olds, although there were other surveys that were more suitable for this age group.

# Q4. Pregnancy and maternity/paternity: Please indicate if any of the following apply to you?



Most of the respondents to the survey (97%) were not pregnant, hadn't had a baby in the last six months and weren't on maternity or paternity leave. 2% of respondents preferred not to say and 1% of respondents had a baby in the last six months.

#### Q5. Sex: How would you describe yourself:



#### Please specify 'prefer another term'

- Genderfluid
- Genderfluid
- Nonbinary
- Gender Fluid (they/Them)
- Genderfluid

The majority of respondents to our Well-being Survey described themselves as female (69%) with 28% describing themselves as male. 2% of respondents preferred not to say how they'd described themselves and 1% preferred another term. The majority of those who preferred another term noted 'Genderfluid' as the term they preferred.

# Q6. Disability: Are your day-to-day activities limited because of a health problem or disability which has lasted, or is expected to last, at least another 12 months?



20% of our respondents said that their day-to-day activities were limited because of a health problem or disability which has lasted, or is expected to last, at least another 12 months.

76% said that their day-to-day activities were not limited because of health problem or disability which has lasted, or is expected to last, at least another 12 months.

16 respondents (4%) preferred not to disclose this information.

# Q7. Gender reassignment: Is your present gender the same as the one assigned to you at birth?



Almost 90% of respondents (89%) to our well-being survey said that their gender was the same as the one assigned at birth.

8% answered no to this question, meaning that their gender was not the same as the one assigned at birth and 3% preferred not to say.

# Q8. Caring Responsibilities: Do you provide regular, unpaid, substantial care for a relative, friend or neighbour who is unable to manage at home without help because of sickness, age or disability?



80 of our respondents (20%) said that they had caring responsibilities and provided regular, unpaid, substantial care for a relative, friend or neighbour who is unable to manage at home without help because of sickness, age or disability.

Almost 80% of respondents (77%) noted that they did not have caring responsibilities and 3% preferred not to disclose this information.

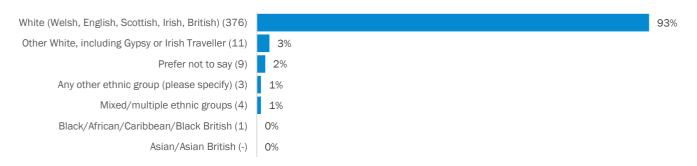
#### Q9. Sexual Orientation: What is your sexual orientation?



Most respondents to our Well-being Survey noted that they were heterosexual/straight (82%). 7% preferred not to say.

5% of respondents said they were bisexual, 2% said they were a gay woman/lesbian or other and just 5 respondents (1%) said they were a gay man.

#### Q10. Ethnic Group: What is your ethnic group?



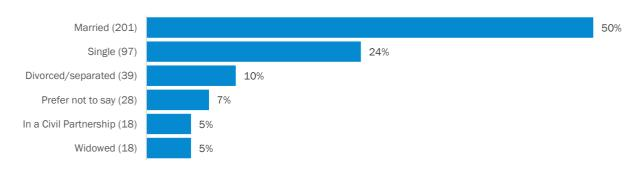
#### Please specify 'any other ethnic group'

- Northern Irish
- Greek, Jewish welsh
- Welsh Canadian with history of British ethnic family (Scottish, Irish, English and Welsh) only

Over 90% of respondents noted that they identified as being 'White (Welsh, English, Scottish, Irish, British)' (93%). 3% noted that they identified as 'Other white, including Gypsy or Irish Traveller) and 2% preferred not to say. Just 4 respondents or 1% said that they identified as mixed/multiple ethnic groups.

3 respondents or 1% identified as another ethnic group and noted how they identified which can be seen in the list above.

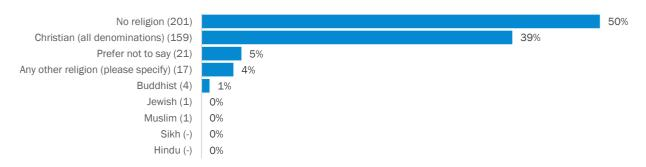
#### Q11. Marriage and civil partnership: Are you?



Exactly half of the respondents to our Well-being Survey said that they were married (50%). Second to this was 'single' with 97 respondents noting this (24%). 10% of respondents noted that they were divorced or separated and 7% preferred not to say.

Equally 10% of respondents were either in a civil partnership (5%) or widowed (5%).

#### Q12. Religion: What is your religion?

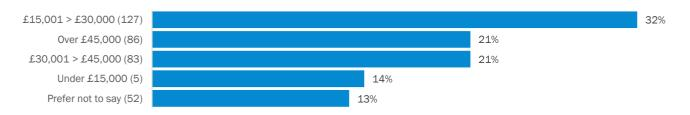


#### Please specify any other religion:

- Pagan
- Spiritualist
- Pagan
- Pagan
- Pagan
- Quaker
- Pagan
- Roman Catholic
- Panentheist
- Pagan
- Pagan
- Pagan
- Tolkienism
- Spiritual
- Pagan
- letsism
- Spiritualism

Half of our respondents noted that they had no religion (50%) and 39% said they were Christian (all denominations). 5% respondents preferred not to say and 4% noted another religion, which the responses for can be seen in the list above. 4 respondents (1%) said they were Buddhist.

# Q13. Household Income: Approximately how much income comes into your household each year?



Most of our respondents noted their household income as between approximately %15,001 and £30,000 (32%). Second to this was household income of over £45,000 (21%) and £30,001 to £45,000 (21%). 14% of respondents not their households income as being under £15,000 and 13% of respondents preferred not to disclose this information.

#### Q14. Welsh Language: Can you understand, speak or write Welsh?



Over half of our respondents said that they could understand spoken Welsh (54%). Able to speak Welsh and able to read Welsh both received 44% of votes, whilst 38% said they could write Welsh. 37% of respondents chose 'none of the above' meaning that they cannot understand, speak, read or write in the Welsh language.

#### Q15. What is your main language?



English was the main language of the most of the respondents to our Well-being Survey (81%). Welsh was the main language for 17% of respondents and 2% listed another language, which can be seen in the list below.

#### Please specify your other 'main language':

- German
- English but Learning Welsh slowly
- German
- German
- Prefer not to say
- Polish
- Russian
- Main language English. Basic Welsh

#### Q16. Do you volunteer?



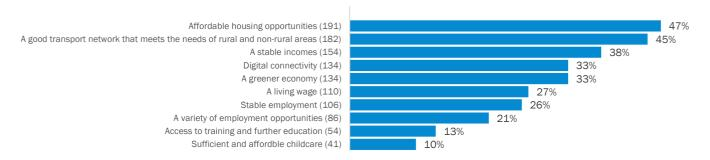
The majority of our respondents noted that they do not volunteer (66%). With this said 34% said they do volunteer.

#### Q17 Please tell us in what capacity you volunteer and for how many hours per month?

### A PROSPEROUS CEREDIGION



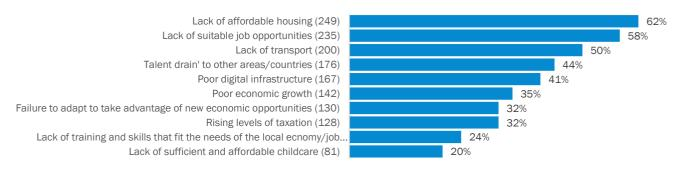
#### Q18. Which three things do you value most in a prosperous community?



The top three answers respondents chose when asked which three things they valued most in a prosperous community were affordable housing opportunities (47%), shortly followed by a good transport network that meets the needs of the rural and non-rural areas (45%) and a stable income (38%).

The least common answer to this question was sufficient and affordable childcare (10%). We know that childcare prices are on the rise. The majority of our responses to this survey have come from people over the age of 45, and they are less likely to need sufficient and affordable childcare.

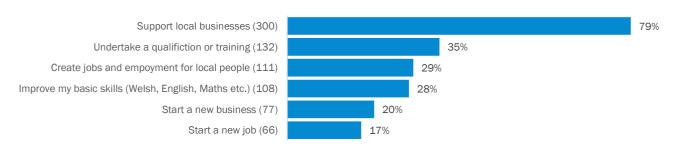
#### Q19. Looking ahead, what concerns you the most about prosperity in the county?



Thinking about the future, lack of affordable housing (62%) was the thing that concerned respondents the most about prosperity in the county, with lack of suitable job opportunities coming second (58%). These responses relate to our findings in the Assessment itself, house prices have been rising and the cost of living has also been increasing. There needs to be more affordable houses in Ceredigion but also job opportunities that correlate with high house prices and high costs of living.

According to our survey the thing that least concerned our respondents about future prosperity was lack of sufficient and affordable childcare, but this was still chosen by 20% of respondents. Again, the age demographics of respondents will have had an effect on this topic.

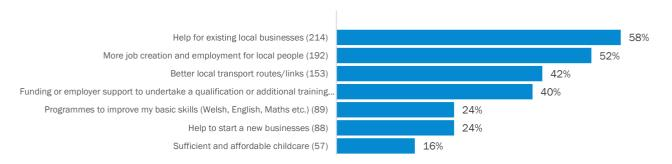
### Q20. What would you consider doing to improve your own or your community's economic circumstances?



When asked what would you consider doing to improve their own or communities economic circumstances, by far the most popular answer was support local businesses (79%). This is a recurring theme seen throughout out Wellbeing Survey. We know that Ceredigion has many opportunities to buy and sell all kinds of produce locally and respondents want to do more of this.

Quite far behind this, the second most popular answer was undertake a qualification or training (35%).

#### Q21. What support would need to be in place to do these things?



Coinciding with the above responses, it is no surprise that when asked about what support would need to be in order, help for existing local businesses came out on top (58%). Secondly, was more job creation and employment for local people (52%). Again, quite surprisingly, sufficient and affordable childcare was the least popular response (16%), but this could be due to the demographics of respondents and because we've seen in increase in those being able to work flexibly.

#### **Q22.** Any other comments

There were 51 written comments provided by respondents for this section of the survey, 13% of total respondents. No clear trends came from these responses as a lot of different topics were mentioned.

One thing that was mentioned possibly slightly more often than anything else was digital connectivity. We know that around 12% of households in Ceredigion do not have access to the internet. Additionally, we know that there are many not-spots in Ceredigion that have difficulty receiving a reliable phone and internet connection.

Another topic mentioned was more opportunities to access further training and education. Ceredigion has an ageing population, we know that the older generations often find worth and a sense of purpose if when they complete courses or training to improve their skills.

Supporting local businesses also comes out in these written responses with a participant noting that we cannot continue as we are and must make changes so that people can support businesses locally.

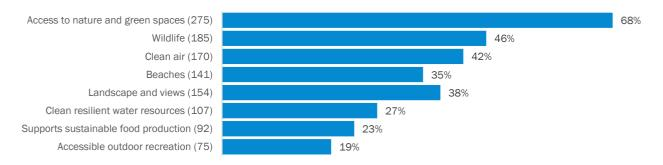
Below are a sample of comments taken from the 51 written responses provided for this section of the survey.

Sample comments	
"A prosperous Ceredigion relies heavily on good digital connectivity. Why are some rural parts of the county still without any digital connections at all."	"Better digital connectivity – I'd either be working remotely out of county (job level and opportunities) or starting a business reliant in better connectivity and public transport links."
"Flexible opportunities to access learning outside of working hours."	"Opportunities for varied and interesting education both academic and practical."
"More investment is needed in local businesses start up, as well as the arts, to help improve social mobility."	"We must think about new ideas on how to support local businesses instead of continuing to do the same thing."
"Raise living wages or force landlords to charge rent that is affordable."	"Decent healthcare, public transport, bring back the markets."

### A RESILIENT CEREDIGION

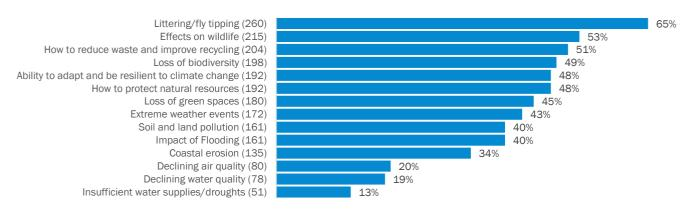


#### Q23. Which three things do you value the most about your local environment??



Respondents to our Well-being Survey noted that access to nature and green spaces was by far one of the three things they valued most about their local environment (68%). In second and third position were wildlife (46%) and clean air (42%).

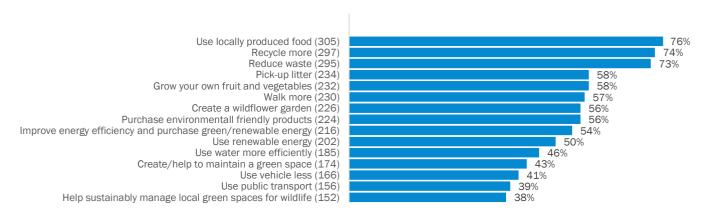
#### Q24. Looking ahead, what concerns you the most about your local environment?



Quite surprisingly the thing that concerned our respondents the most about their local environment in future was littering/fly tipping (65%), we are now far more aware of the effects littering/fly tipping can have on our environment and wildlife. This also coincides with the fact that the second most selected answer was effects on wildlife (53%). Our awareness around how things that we as humans can affect our wildlife and the future of habitats.

The least popular answer was concerns around insufficient water supplies/droughts (14%).

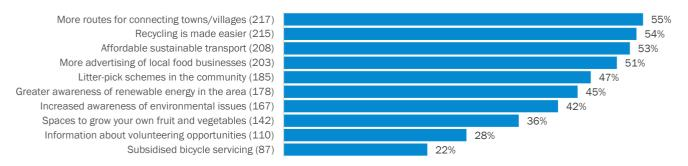
#### Q25. What would you consider doing to improve your local environment?



When asking what our respondents would consider doing to improve their local environment, there were three clear stand out top answers. Use locally produced food (76%), recycle more (74%) and reduce waste (73%) were the top

answers. Respondents were given the option to choose all options that applied from the list, as seen above and it is clear that many respondents chose multiple options as the lowest chosen answer which was help sustainably manage local green spaces for wildlife still received 38% of votes.

#### Q26. What support would need to be in place to do these things?



Respondents believed that the support that would need to be in place to enable them to do the above things were to have more routes for connecting towns/villages (55%), for recycling to be made easier (54%) and affordable sustainable transport (53%). Ceredigion has an excellent track record for recycling but respondents believe that there are things that could be done to make the process easier. We know that transport to and from the most rural areas of Ceredigion are quite poor, therefore it is no surprise that the majority of respondents want more routes to connect areas and affordable sustainable transport.

#### **Q27.** Any other comments

A total of 65 respondents provided a written comment for this section of the Well-being Survey, 16% of total respondents. The topic mentioned most was how transport links could be improved in Ceredigion. As previously mentioned transport link between rural areas is known to be fairly poor and increasing the amount of public transport available would make things much easier for some.

Not only this, many comments relate to improving roads in and out of the county. Ceredigion's roads are mostly B and C roads with only one dual carriageway in the County. Respondents believe that things would be safer and easier if roads were improved.

Additionally, maintaining and improving cycle paths and cycle routes away from vehicle traffic would mean that people are more likely to choose greener transport.

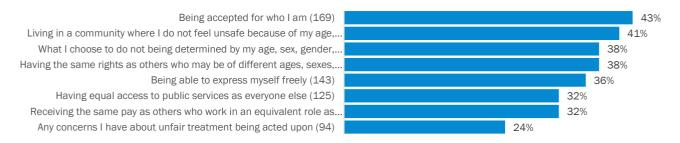
The samples below have been taken from the 65 written comments provided by respondents in this section of the Well-being Survey.

Sample comments	
"I already do most of these things – lack of public transport is my biggest issue as I cannot manage without my car currently although I would use a bus if there was a bus."	"There is no public transport available apart from Bwcabus, although very valuable, is not a regular bus service."
"Maintain the cycle paths which nobody does."	"Existing cycle routes are not maintained. Separate cycle paths away from traffic."
"Better roads out of the County."	"Maintenance of existing rights of ways, i.e. Bridleway and footpaths. Many are overgrown, inaccessible / difficult to use. This is due to ground conditions (boggy/overgrown/difficult to open gates)."
"I already do most of these things – lack of public transport is my biggest issue as I cannot manage without my car currently although I would use a bus if there was a bus."	"There is no public transport available apart from Bwcabus, although very valuable, is not a regular bus service."

### A MORE EQUAL CEREDIGION

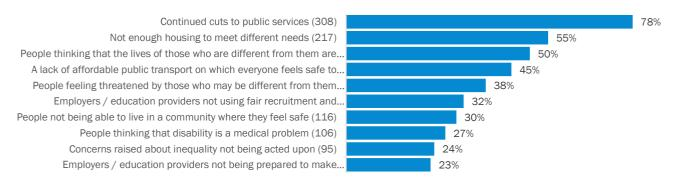


# Q28. Which three things do you value the most about living in a society which strives to be equal for all?



Our Well-being Survey asked which three things our respondents valued the most about living in a society which strives to be equal for all. The top three answers were, being accepted for who I am (43%) and living in a community where I do not feel unsafe because of my age, sex, gender, race, background, belief or disability / non disability (41%). It should be noted that, as seen in the graph above all responses to this question were fairly evenly distributed.

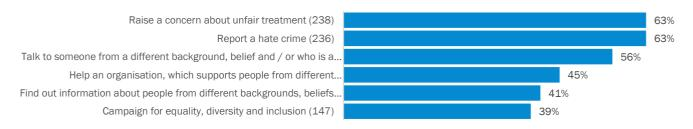
# Q29. Looking ahead, what concerns you the most about your community becoming fairer for everyone?



By far the thing that concerned our respondents the most about their community becoming fairer for everyone in future was the continued cuts to public services (78%). Public services are something that everyone uses, it is a clear concern to our respondents that there could be cuts to public services, which may affect how easily we can access these services in future.

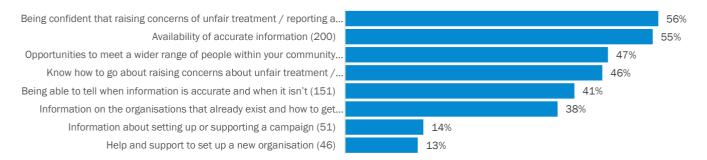
Two other concerns were not enough housing to meet different needs (55%) and people thinking that the lives of those who are different from them are less valuable then their own (50%). Housing to meet different needs is a theme seen often throughout the responses to our Well-being Survey. As we have an ageing population and the number of people aged 65+ will increase in future we may see an increased need for housing that meets the needs of older people.

# Q30. What would you consider doing to help make things fairer for everyone in your community?



The responses to the question what would you consider doing to help make things fairer for everyone in your community were all fairly evenly selected. For example, the least selected option for this question was campaign for equality, diversity and inclusion (39%) and the most selected options were raise a concern about unfair treatment (63%) and report a hate crime (63%).

#### Q31. What support would need to be in place to do these things?



Respondents noted that being confident that raising concerns of unfair treatment / reporting a hate crime would not have negative consequences for me or my family (56%) was the most popular thing that needed to be in place to enable them to do the above. This could mean that respondents need to be made aware of the opportunities on how to report a hate crime or unfair treatment and to be ensured that there would be no negative consequences from this.

#### Q32. Any other comments

There were just 27 written responses to this section of the Well-being Survey, relating to an Equal Ceredigion, just 7% of all respondents.

There were no clear themes that could be identified from these written comments. Although, a few comments did relate to how people feel that they are not treated equally as a non-Welsh speaker. Recurring themes such as suitable housing and affordable housing were also mentioned in the written comments.

Unfortunately some of our written comments from our respondents do also note that they have been subject to hate crimes, abuse and bullying. But, on the other hand there are comments which note that they live in a friendly, accepting community. It is clear that there are some disparities between communities.

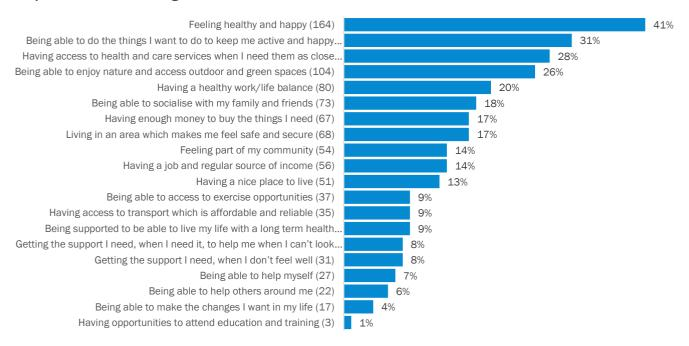
Below are a sample of comments taken from the 27 written responses from this section of the Well-being Survey.

Sample comments	
"I am concerned that as a non-Welsh speaker the LA is prejudiced against my needs."	"There is a constant 'Anti-English' sentiment underlying much of the politics and some policies in place in West Wales."
"Access to housing that meets the need of my mental health condition."	"I am disabled and have been victimised and bullied all my life and living here has not changed anything. I cannot go shopping without some form of intimidation, health appointments are the same."
"I live in an inclusive village that welcomes and supports all well."	"In my job I often feel discriminated against for being English."
"Very nasty people live in this village and I have suffered criminal damage and abusive behaviour."	"If we really want to build a fairer society we need to ensure that there are house available for all."

### A HEALTHIER CEREDIGION

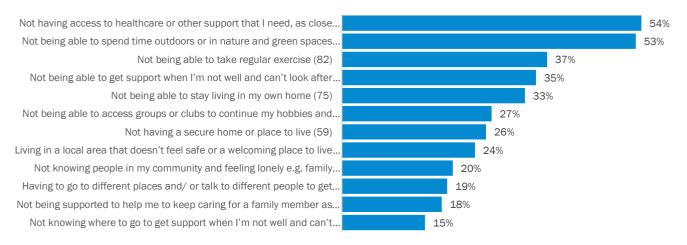


# Q33. Which three things do you value the most in relation to your physical health and/or mental well-being?



The three things that our respondents valued the most in relation to their physical health and/or mental well-being were feeling healthy and happy (41%), being able to do the things I want to do to keep me active and happy (31%) and having access to health and care services when I need them as close as possible to home or available through technology (28%).

# Q34. Thinking ahead over the next ten years, what concerns you the most about being able to stay physically and/or mentally well?



When thinking ahead over the next ten years, not having access to healthcare or other support that I need, as close to home as possible or available through technology was the thing that concerned our respondents the most (56%). This is no surprise when we consider that Ceredigion is a very rural county, for example average travel times to a GP surgery are very high. As well as this, we know that Ceredigion's 65+ population is going to continue increasing, as we get older we are more likely to have some sort of health issue, this could put increasing pressures on our healthcare services, making it difficult to access.

Secondly our respondents were concerned about not being able to spend time outdoor or in nature and green spaces, in future (52%). This could be due to worries over climate change and/or developments reducing the amount of outdoor, green spaces available or because of worries around getting older and not being able to get out as much.

#### Q35. Looking ahead, what could you do to improve your own physical and/or mental wellbeing?

211 (52%) respondents answered the open-ended question which asked what they could do to improve their own physical and/or mental well-being, with a written response.

"Exercise more" or similar comment on taking exercise, staying active or keeping fit was mentioned by 37% of respondents.

17% commented on staying connected or socialising with friends, family or community groups, with comments including "getting to know more people locally..." and "...meet with friends".

The next most prevalent theme was looking after own wellbeing with 9% commenting on this, including "self-care", self-motivation or personal time management and text answers including "help myself more..." and "make time for myself...".

This was followed by improved work/life balance (7%), accessing green space or spending time outdoors (6%) and improving or maintaining a healthy diet (6%).

Below are some sample comments taken from these open-ended responses.

Sample comments	
"Exercise even more in social settings".	"Stay connected".
"Exercise more".	"Better work life balance, increased self-care – exercise and managing weight".
"Join more exercise classes".	"Walk in green spaces more".
"Socialise with people".	"Better balance of work and relaxation".

#### Q36. What, if anything, would need to be in place for you to do these things?

189 (47%) gave a text answer for the question what, if anything would need to be in place to enable them to do the above.

13% of these respondents commented a greater availability of or access to leisure and exercise classes that are appropriate, affordable or free. Comments included "better access to gyms in the more rural areas...", "more exercise classes..." and "access to facilities at a reasonable cost".

13% commented on improved or improved access to healthcare services (including primary care, secondary care, mental health services and dental services) such as "...a better health service...", "regular free health and dentistry checks" and "better access to GP...".

A comment relating to support – being listened to and supported, improved social care support, or support from employers, was given by 8% of those giving a text answer to this question.

Better personal time management, self-motivation or willpower (comments related to the individual or 'self') was mentioned by 7%.

5% of those in Ceredigion who gave a text answer to this question mentioned local community groups, activities or courses. 5% commented on money, including more money, security of income and higher wages or pension.

Below are some sample comments taken from the written responses given to this question.

Sample comments	
"Facilities to remain open and well-maintained."	"Better access to GP. More opportunities to discuss ways to improve my health with health professionals, and have regular health checks."
"More classes locally available so I can join in, get fit and meet people."	"Care and support when it's needed."
"Access to low cost gym and health facilities."	"A close community of support."
"Better provision of services."	"Self-motivation."

#### Q37. Any other comments

When asked for any other comments, this was less commonly answered than the previous two questions with 59 (15%) text responses. It was felt that the answers to this question were predominantly a reiteration of previous points, very specific/ personal or very broad/ unrelated to the topic of health and wellbeing. Therefore, there were no clear themes and no further analysis was performed on the answers to this question.

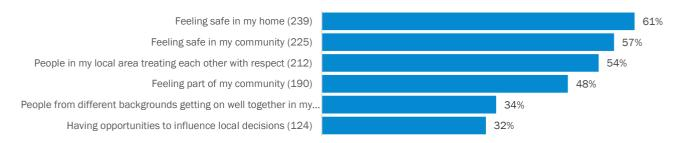
Below are a sample of comments taken from the written responses to this section of the Well-being Survey.

Sample comments	
"Get the leisure centres and swimming pools open	"The health service needs to be better funded."
again."	
"Sport and exercise facilities and opportunities are	"Have more green spaces in housing developments."
greatly lacking."	
"Importance of green spaces to exercise and promote	"I need to improve my diet and learn how to budget
good mental health."	better."

### A CEREDIGION OF COHESIVE COMMUNITIES

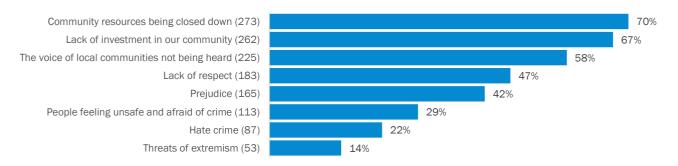


# Q38. Which three things do you value the most in relation to the community that you live in?



When asked which three things they valued the most in relation to the community that they lived in, the majority of respondents said feeling safe in their home (61%). A close second to this was feeling safe in their community (57%). The third most popular answer was people in their local area treating each other with respect (54%).

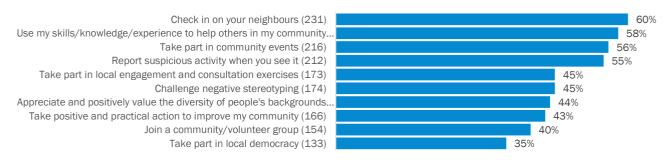
#### Q39. Looking ahead, what concerns you the most about community cohesion?



Community resources being closed down (70%) was the thing that concerned our respondents the most about community cohesion. Lack of investment in our community was the second most common thing that concerned our respondents (67%). The COVID-19 pandemic has had major effects on community resources and funding for such things, and the pandemic is likely to continue having an effect on these thing in future. Our respondents think that investing in our communities and ensuring that resources are not closed down are most important.

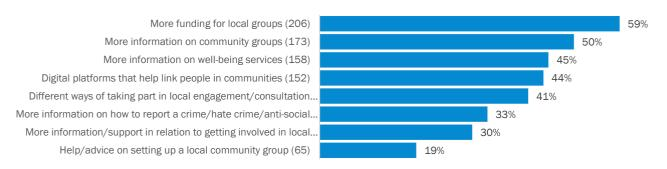
At the other end of the scale threats of extremism was the thing that concerned respondents the least (14%).

# Q40. What would you consider doing to help achieve good community cohesion in your neighbourhood?



Respondents are most likely to check on their neighbours (60%), use their skills/knowledge/experience to help other in their community (58%) and take part in community event (56%) in order to help achieve good community cohesion in their neighbourhood. Ceredigion is known to having fairly good community cohesion and known for having high percentages of people feeling safe in their communities and feeling like people in their communities get on well. This is reflected in these responses.

#### Q41. What support would need to be in place to do these things?



In order for respondents to be able to do the things noted in the question above, more funding for local groups (59%) and more information on community groups (50%) were noted most. Local and community groups are one way that we can ensure cohesive communities in Ceredigion were people are coming together to discuss matters and resolve where possible.

Help/advice on setting up a local community group was the least common answer (19%).

#### **Q22.** Any other comments

26 (6%) respondents supplied this section of the Well-being Survey with a written comment. Again, there was a variety of topics discussed in the open-ended comments and no clear front runner.

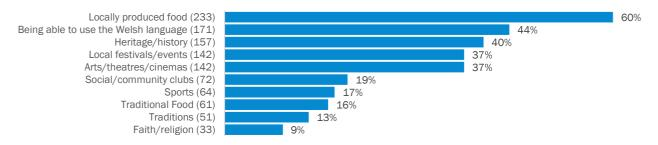
A fair few of the written comments for this section note that the respondents is already doing the things noted in the previous questions. This said, respondents are calling for more opportunities locally to be made available to them, so they can do more. One comment mentions that there is no community hall in their village, a space like this could be essential to ensure that the area has good community cohesion, where people can discuss maters.

Additionally, time is something that people struggle with, with a few comments noting that if they have a full-time job and children it can be difficult to do more things in our communities to be cohesive.

Sample comments	
"Again, I do a lot of these things already."	"Somewhere for our community to get together. There is no community hall in the village."
"I already do a lot for my local community."	"More time – full-time job (where I support others), family duties and supporting member of my family by caring means that I don't have much time to volunteer."
"I do all the above already as does my family."	"More time – as a parent who works full time it's difficult to make time for anything else. There is a huge resource in recently retires people that we could call upon to help with community resilience."
"There are things I used to do but I can't now. I contributed when I could."	"I already run community groups I can't do more!"

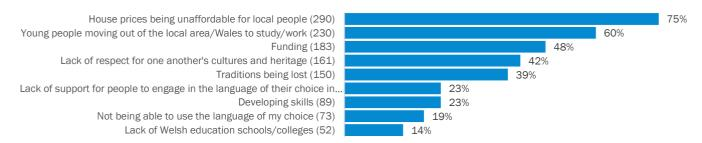


# Q43. Which three things do you value the most in relation to your County's vibrant community and thriving Welsh language?



When asked which three things our respondents value the most in relation to the County's vibrant community and thriving Welsh language, the top three answers were as followed. Locally produced food (60%), being able to use the Welsh language (44%) and heritage/history (40%). Faith/religion was the least selected answer (9%).

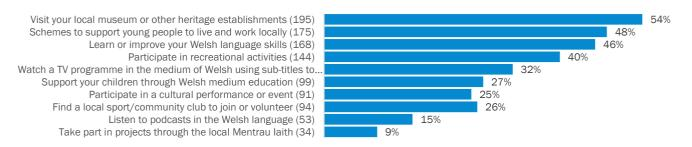
# Q44. Looking ahead, what concerns you the most about your County's vibrant community and thriving Welsh language?



By far the thing that most concerned our respondents about the County's vibrant community and thriving Welsh language in future was house prices being unaffordable for local people (75%). Coming second was young people moving out of the local area/Wales to study/work (60%). This does not come as a surprise as Ceredigion has seen a sharp increase in house prices, we know that if people cannot afford to buy a house here, they are very likely to move elsewhere.

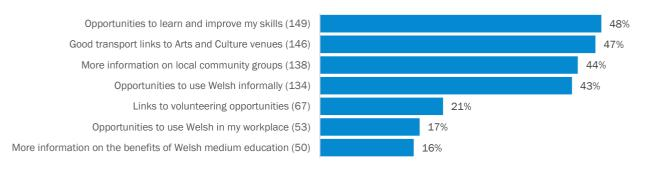
The thing that concerned respondents the least was lack of Welsh education schools/colleges (14%). Ceredigion's education system is one of its major assets, a majority of Ceredigion's schools are Welsh medium or bilingual and therefore it isn't out of the ordinary for respondents being less concerned about this.

# Q45. What would you consider doing to help achieve a vibrant community with a thriving Welsh language?



In order to help achieve a vibrant community with a thriving Welsh language, our respondents are most likely to visit their local museum or other heritage establishments (54%), closely followed by schemes to support young people to live and work locally (48%). Again, this relates to the concerns around local people moving elsewhere because of unaffordable house prices. Respondents were least likely to take part in projects through the local Mentrau laith (9%).

#### Q46. What support would need to be in place to do these things?



According to our respondents, the support needed to enable us to do the above would be opportunities to learn and improve skills (48%) and good transport links to Arts and Culture venues (47%). In Ceredigion, there has been a decrease in the number of people participating in arts, culture or heritage activities at least three times a year, providing good transport link to such events could alleviate this. Additionally, more information on local community groups (44%) and opportunities to use Welsh informally (43%) were also ranked highly as things that would need to be in place to do the above.

#### Q47. Any other comments

When asked for any other comments, there were 56 written responses in total. 14% of all respondents to this survey have provided a written comment for this section. These written comments mentioned a variety of topics. This said, a majority of comments (around 23%) related to issues with the non-Welsh speaking community. It is clear that some of our respondents do not feel welcomed in their community because they are either non-Welsh speakers or Welsh learners. Some respondents also feel that there is too much emphasis on the Welsh language and that English should be valued just as much.

Additionally, many comments related to needing more opportunities to learn the Welsh language in Ceredigion, and specifically opportunities for adults to learn the Welsh language. Learning a new language can be daunting prospect and as mentioned in some comments being able to learn Welsh in less formal environments would be beneficial. Some written comments relate to not having enough opportunities to use the Welsh language, Welsh learners can often feel less confident to speak Welsh around fluent Welsh speakers and more encouragement is needed.

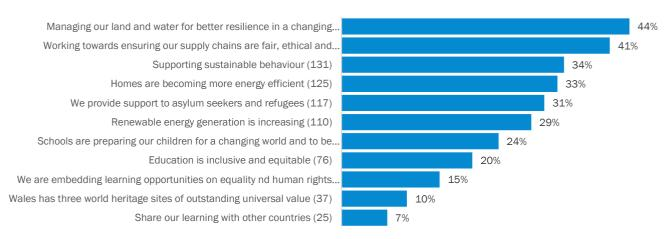
Below are a sample of comments taken from the 56 written comments.

Sample comments	
"Need more support and access to learning Welsh and free courses."	"I would really like to learn Welsh, it would be great if this could be done at a local level e.g community hall or local pub, rather than going to a college or doing and online course. By doing it at a local social venue it becomes easier to practice among the local Welsh speaking community and would develop better social cohesion."
"Run Welsh events in local Community Centres e.g The Hub in Penparcau, it's a Wellbeing space. I find it frustrating that I can't use Welsh in my community and that it's difficult to walk to other communities safely."	"Respect for Welsh learners."
"Learning Welsh is becoming a necessity however given that I am not good at language, I need to be able to make the time to learn."	"Free Welsh lessons."
"To value English as much as Welsh."	"It's equally important to remember that choosing not to speak Welsh should be a valued option."

### A GLOBALLY RESPONSIBLE CEREDIGION

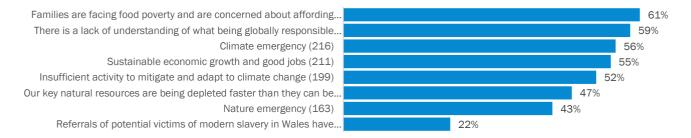


# Q48. Which three things do you value the most in your county's global responsibility?



When asked in our Well-being Survey what three things do you value the most in your county's global responsibility, the top three answers were; managing our land and water for better resilience in a changing climate (44%), working towards ensuring our supply chains are fair, ethical and sustainable (41%) and supporting sustainable behaviour (34%).

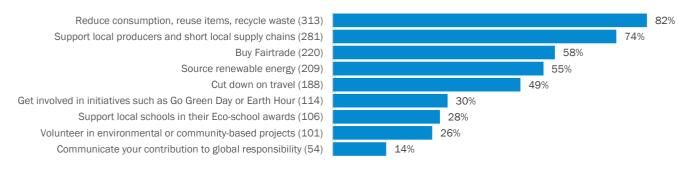
# Q49. Looking ahead, what concerns you the most about your county's global responsibility?



When referring to a globally responsible Ceredigion, the thing that concerns our respondents most about the future is that families are facing food poverty and are concerned about affording food (61%). We know that poverty is increasing in Ceredigion and specifically child poverty has seen one of the biggest increases. It is clear that our respondents are aware of these changes and fear that this could only get worse in future.

Closely following the above was that there is a lack of understanding of what being globally responsible means (59%). The thing that respondents were least concerned about was that the referrals of potential victims of modern slavery in Wales have increased in recent years, although it should be noted that this still had 84 votes (22%).

#### Q50. What could you do to help your community be globally responsible?



To help their community be globally responsible, the vast majority of respondents noted that they would reduce consumption, reuse items and recycle waste (82%). Ceredigion already has a good track record of levels of reducing, recusing and recycling items, continuing to do this and/or increasing this will be beneficial for Ceredigion.

Secondly, respondents would support local producers and short local supply chains (74%). We know that Ceredigion has a rich food culture and there are many opportunities for people to buy locally. Respondents were least likely to communicate their contribution to global responsibility (14%).

#### Q51. What support would need to be in place to do these things?



By far the most common thing that respondents believed would need to be in place in order to do the things above were have more information on sourcing local food and resources (64.4%) and information on sourcing renewable/green energy, community energy opportunities and energy from waste possibilities (59.2%). It is clear that more emphasis is need on advertising opportunities to do these thing in Ceredigion.

#### **Q52.** Any other comments

A total of 55 written comments were provided for this section of the survey, 14% of all respondents. By far, the most common written comments related to buying local produce. As noted previously, we know that Ceredigion has a very rich food culture and it is important to support the local businesses in order to be more globally responsible.

Additionally, making local produce more affordable to people was also mentioned many times in the written comments. We know that the general cost of living is increasing and with this food prices are rising. There is a lot of competition from supermarket chains that sell produce at a much lower cost. If local produce is more affordable, people are more likely to buy it.

A few comments from this section also related to cycle paths being improved and being more accessible across the County. We know that being more globally responsible can be done by using greener transport, but roads and paths need to be safe in order to do this.

Below are some sample comments taken from the 55 written responses for this section of the survey.

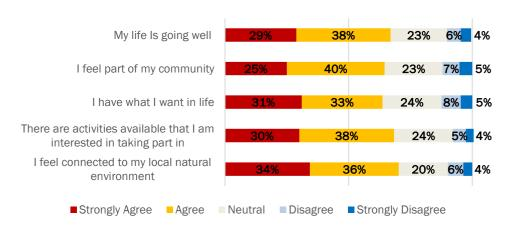
Sample comments	
"In order to support local businesses and fair trade enterprises prices need to be competitive."	"Lack of local meat and vegetables, support local businesses."
"Supporting local is essential, but must compete with Tesco/Asda/Morrisons."	"Support and promote local farmers to produce our food. Promote organic which is good for our health and the environment."
"Affordable local produce."	"Instead of just providing info – incentivise these things! Money is a barrier to being able to e.g. buy locally produced foods – it's cheaper in Lidl."
"More cycle paths or shared use paths are essential for encouraging more people to walk/ cycle."	"We definitley need safer roads for cyclists here."

### **SCHOOLS SURVEY**

As part of our engagement with the public we engaged with primary and secondary school pupils in Ceredigion on our **Schools Survey** to ensure that the voices of future generations were represented. Overall, we had 212 responses to the schools survey, 156 completed the survey in English and 58 participated in Welsh. The survey was structured around the four well-being themes; economic, social, environmental and cultural well-being. The following section provides an overview of the main results.

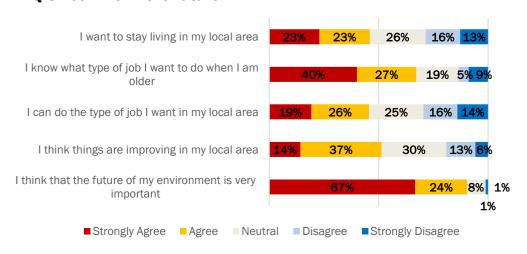
When pupils were asked questions on how their life was going, the answers that gained the most positive response were in relation to **general well-being** and the **environment**. The majority of respondents (71%) felt that *their life is going well*, 11% neither agreed nor disagreed with this statement, whilst 8% of respondents disagreed with the statement. Similarly, 71% of respondents felt *connected to the environment*, 10% were unsure, whilst 9% did not feel any connection. Respondents felt less strongly about there **being activities available that they were interested in**, 67% felt that there were, 24% neither agreed nor disagreed, whilst 9% disagreed.

#### Q.2 Your life now

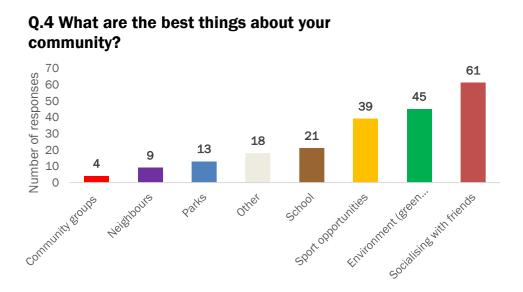


Interestingly, Welsh respondents felt more optimistic about their life in general, compared to those who participated in English. This was particularly acute when respondents were asked if they *felt part of their community*, 77% of Welsh respondents either strongly agreed or agreed with this statement, whilst just over half (59%) of English respondents agreed. This trend is also seen in national surveys, such as the National Survey for Wales, which could be due to a number of factors. For example, respondents may feel connected to their area through using the Welsh language in everyday life.

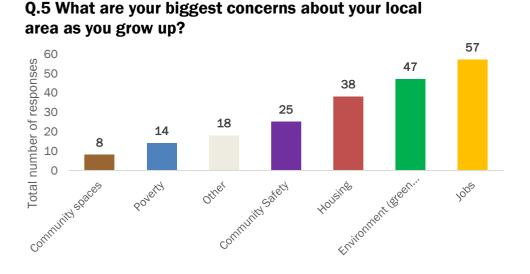
### Q.3 Your life in the future



When pupils were asked questions in relation to their life in the future, again, the value of the **environment** was reflected very strongly, with 91% of participants agreeing that the *future of the environment is very important*. Overall, this statement gained the highest proportion of agreement amongst participants. Over half of the respondents (67%) knew the **type of job** they wanted to do, however, only 45% believed that they could work their desired job in their local area. There were variations in responses when pupils were asked if they wanted to **stay living in their local area**, just under half wanted to stay (46%), whilst 26% were unsure and 29% wanted to leave

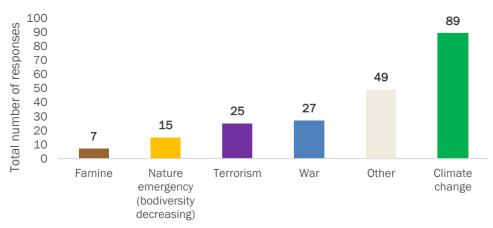


Out of the eight options provided, on average, **socialising with friends** was noted by participating pupils as the best thing about their community, with 61 respondents selecting this answer. This was followed by the **environment** (45 responses), **sports opportunities** (39 responses) and **school** (21 responses). **Community groups**, **neighbours** and **parks** were less valued by participants. In Ceredigion, we know that there the provision of parks and play spaces needs improving (particularly in the more rural communities), which may have influenced the findings.



Pupils participating in the survey were most concerned about **jobs** in their local area in the future, with 57 respondents selecting this response. This is a common theme across our engagement with the public (during the general well-being survey and the stakeholder events), whereby the lack of job opportunities and high paid jobs were identified as key challenges by the participants. Following on from jobs, were concerns relating to the **local environment** and **housing**, again, these concerns were raised throughout our engagement with the public. Participants were less concerned about the future of **community spaces** and **poverty** in their local area.

# Q.6 What are the biggest challenges facing the world right now?



When asked about the biggest challenges facing or world at present, **climate change** was by far the most common response, 89 participants identified this as the greatest challenge. This indicates that pupils participating in the survey were more concerned about the impact of climate change on a global scale, than on a local scale. The 'other' category was the second most common response, the majority of comments in this section related to the impact of **COVID-19**. This was followed by **war** (27 responses) and **terrorism** (25 responses).

### STAKEHOLDER EVENTS

#### **Background**

Between July and October, Ceredigion Public Services Board (PSB) held stakeholder events to capture the views of the local community on well-being, particularly the harder to reach groups and those with protected characteristics. Six stakeholder events were held with the following groups; Ceredigion Disabled Peoples Forum, Ceredigion Children & Young Peoples Services Provider Forum, Give Us Support (RAY Ceredigion), Equalities Working Group, Ceredigion Carers Alliance and the Armed Forces Community. There was approximately 90 people that participated in the stakeholder events. The sessions were centred on the four pillars of well-being; social, economic, environmental and cultural well-being. This summary provides an overview of the discussions at each of the events, highlighting the key issues raised and includes some sample commentary.

### **Ceredigion Disabled People's Forum**

A stakeholder event was held virtually with Ceredigion Disabled Peoples Forum on the 7<sup>th</sup> of July 2021, thirteen people attended to give their views on well-being issues specifically relating to disabilities in Ceredigion. Capturing the voices of people with disabilities was key to ensuring that everyone's voices are heard in the Assessment, as it will help us to plan and design services to meet future needs over the next 5 years.

Overview of main points raised during the stakeholder event with the Ceredigion Disabled Persons Forum

Accessibility; parking, level access; public transport; venues; footpaths

Better paid and permanent jobs

High number of second homes

Improvement of waste disposal and collection services

More affordable prices for cultural activities

Accessibility was by far the most discussed topic during the session. The disabled community expressed the need for better access to the towns, shops, footpaths (particularly the Aberaeron to Llanechaeron path), disabled toilets, nightclubs, restaurants and certain venues such as Aberystwyth Art Centre. The lack of adequate public transport, the Safe Zones (introduced in Ceredigion to keep people safe as businesses re-opened after the first lockdown), lack of level access and scarcity of disabled parking were barriers to accessing these venues and services. Participants also highlighted that shopping locally was important to them, and suggested whether local deliveries (which started in lockdown) could be encouraged as online shopping was far easier than going in to town.

### **Ceredigion Children & Young People Services Provider Forum**

**Ceredigion Children & Young People Services Provider Forum** virtual stakeholder event was held on the 20<sup>th</sup> of September 2021, twenty-eight people participated in this event, voicing their opinion on well-being issues specifically related to children and young people's services in Ceredigion. It is positive that this session was very well attended, particularly as the Assessment and subsequent Local Well-being Plan will need to ensure that the needs of our younger population and future generations are met.

Key points raised in relation to well-being during the Children and Young People Services Provider Forum stakeholder event

Better employment opportunities More leisure activities for young people

Better public transport networks

Positive impact of cultural events on the Welsh language

High cost of living

This event provided an important insight into the key challenges and assets of Ceredigion in relation to children and young people. The need for **greater employment opportunities** in Ceredigion to retain the younger population was prevalent throughout the session. Participants highlighted that better paid and higher skilled jobs were required, in addition to jobs with career progression (instead of seasonal work at minimum wage). Participants were concerned about the **high cost of living** for younger people, particularly because it makes it difficult for them to afford a house in their local area.

The lack of and affordability of leisure activities for younger people was a common concern, participants noted that community pubs are declining, arts and cultural activities are often too expensive, and that there was a lack of community spaces for people to meet within rural areas. A suggestion was put forward to utilise the village halls to provide activities in rural areas, the Arts of Well-being Compassionate Communities Project was used as a good example of a well-received event.

The lack of **public transport networks** shared concern amongst the attendees, who expressed deep dissatisfaction with the recent reduction of the T1 bus service which has prevented some of the children and younger people accessing their services. The need to improve the rural transportation link was a priority for them.

Cultural events such as the Eisteddfod, Royal Welsh and Young Farmers Clubs were seen as being very **important to the maintenance of the Welsh language and thriving culture** of Ceredigion. Participants raised their concerns about the **high levels of littering** and suggested integrating environmental activities into the school curriculum on the damaging impacts of littering. However, it was made very clear through the school's well-being survey that children and young people have a great appreciation for the environment in Ceredigion.

### **Give Us Support**

A stakeholder event was held face-to-face with **Give Us Support** (GUS) on the 5<sup>th</sup> of October 2021, which was facilitated by RAY Ceredigion. Four attendees contributed to the discussion on young people's well-being in Ceredigion. This session was structured slightly differently compared to the other stakeholder events to help facilitate the discussion, whereby 3-4 questions were asked on each well-being theme. The following provides an overview of the key results.

On the whole, the young people in attendance did not want to stay living in their local area. Participants wanted to seek work or education opportunities (University/ Apprenticeships) outside of the county or move to be closer to their family. Future concerns were raised over poverty, finding a job and housing. On the whole, the young people participating felt that they were part of their community, however, again, the lack of activities and spaces to socialise locally was a common concern.

The future of **community safety** was raised as a concern by half of the young people in attendance. A comment included, "Feel safe now but worried about my safety in the future". This concern was shared across the different forms of engagement on well-being (stakeholder events, PSB workshops, well-being survey and Have Your Say Ceredigion).

The majority of the young people in attendance felt that they were **connected to their local environment**. Concerns were raised on the future of the environment because of the impact of COVID-19 pandemic, global warming, overpopulation and littering.

Key points raised at the Give Us Support stakeholder event

Young people looking to leave the county for work or education

Poverty, finding a job and housing are future concerns

Lack of activities and spaces to socialise

The future of community safety

Environmental concerns are global warming, over-population and littering

#### **Youth Council**

The **Youth Council** held their stakeholder event with 17 young people in attendance. The following provides an overview of the key points raised during the event.

Job opportunities, housing, transport, digital connectivity and future needs were the topics which stimulated the greatest discussion during the stakeholder event. Again, job opportunities in Ceredigion were viewed as largely negative, the lack of higher paid jobs and opportunities available were raised as concerns. Housing was seen in a similar light, unaffordable housing, long waiting-list for council housing, lack of understanding on the buying process and lack of support for younger people to buy, were some of the concerns raised.

Again, the younger people in attendance felt that the **public transport network is underdeveloped**, which limits job opportunities. Greater availability of bus times, better bus networks in the rural communities and a rail network linking the north to the south of Ceredigion were put forward as suggestions.

When asked about their future needs, **better quality, consistent and more affordable digital connectivity** was the most prevalent answer given. Increasing the **minimum wage** was also highlighted, in addition to **improving transport links** to enable better access to job opportunities.

Key points raised at the Youth Council stakeholder event

Job opportunities and lack of higher paid jobs

Access to housing and affordable housing Higher
quality,
reliable and
affordable
Digital
connectivity

Underdeveloped public transport

### **Corporate Equalities Working Group**

A stakeholder event was held with the **Corporate Equalities Working Group** on the 9<sup>th</sup> of July 2021, nine people attendant this event to give their views on well-being in Ceredigion in terms of equalities.

Overall, participants felt that **equalities has improved** in Ceredigion since the last Assessment of Local Well-being. This was expressed largely as a result of the new services that the local authority has put in place, these included but were not limited to; establishment of Porth Y Gymuned, creation of a larger Community Cohesion Team and development of Well-being Centre. However, it was felt that the pandemic has had a significant negative impact on

play and social opportunities for children and young people, especially for people with disabilities. In order for Ceredigion to become a more equal place, the Corporate Equalities Group would like to see more **affordable housing**, **affordable and accessible transport**, **better disability access and flexible working**.

The top concern was in relation to improving the local economy to create **higher paid and higher skilled jobs** to retain the younger population and address the **ageing population** crisis.

The key future challenges to well-being and equalities identified by the Corporate Equalities Working Group

The need to improve the local economy

The need for higher quality paid jobs

The need for equalities of language Affordable housing to retain the younger population

### **Ceredigion Carers' Alliance**

The PSB ran a stakeholder event with **Ceredigion Carers Alliance** on the 8<sup>th</sup> of September 2021. Eleven members of the Carers Alliance contributed their views on what needs to change to secure well-being for future generations. The **lack of replacement care** and the detrimental impact on unpaid carer's ability to work, attend training and spend time with family was raised as a significant concern. Again, the need for **appropriate and affordable housing** was highlighted as it not only impacts the cared for but also the unpaid carer. The Carer Alliance members expressed their deep concerns on the **limited earning ability** of unpaid carers, as often working hours are reduced, or work is discontinued altogether. Not only does this limit their earning potential in the present time, but in the future due to the loss of earnings through their pension. Allowing unpaid carers to **access services in their language of choice** is a realm important to them.

Again, **greater accessibility** to the natural environment was important to members, a suggestion was made to provide beach wheelchairs that would allow the cared for person to use. The **impact of climate change and extreme weather** on the cared for persons economic well-being was raised, for example, hotter summers has meant that carers are finding it challenging to keep those they care for cool, many reporting an increase in energy costs.

Key suggestions put forward to secure the well-being of carers and cared for person in the future

In-person peer support for unpaid carers Re-model direct payments Increased provision of replacement care Increased public awareness of the range of disabilities

Positive encouragement and support of bilingual culture

### **Armed Forces Group**

A regional stakeholder event was held with the **Armed Forces Group** so that members had the opportunity to voice their views on what needs to change to secure the well-being of future generations.

Again, the need for **higher paid jobs** in West Wales was raised, often the jobs veterans seek are lower paid in the community than what was paid for their skill set in the Armed Forces. Members highlighted need for **greater support** and advice on transferring from the Armed Forces into the local labour market (e.g. advice on how to fill in CV's,

types of suitable jobs available). **Integrating back into the community** was important to veterans, as was the appreciation for the environment and outdoor spaces. Members felt that there needed to be **more investment in usable outdoor spaces** in their local communities.

Need for higher paid jobs

Greater support for veterans joining the local labour market Importance of integrating back into the community

More investment in useable outdoor spaces

### **Town and Community Councils**

**Housing affordability** is a major challenge for the young and old – house prices are rising significantly in the county and local people are concerned about second homes. There is a shortage of suitable housing for first time buyers and last time buyers who will buy for the last time. There are no options for older people to buy smaller houses that are cheaper to run. Many older people experience housing poverty.

Impact on **Welsh language and culture** as a result of properties being bought up by those from outside Ceredigion and not local people. Important that the Welsh language is protected for future generations, and one of helping to do that is to celebrate the language.

**Job opportunities** – a greater variety of jobs are required in the county, along with larger sized businesses. Business support – greater support to entrepreneurs and smaller businesses is needed.

**Green economy** - there's opportunities in Ceredigion to develop a green economy. Need to focus on the agriculture economy and look at different structures within Ceredigion.

**Environment** – people value the environment in communities. Cleanliness and waste collection is very important. We also need to keep water and land clean. Attitudes to the local environment are an asset - people are very proud of the environment in Ceredigion and want to be a part of it.

**Population change** – greater partnership working is needed to keep people in the county.

**Feeling safe** - Many people don't feel safe within their community, particularly in Aberystwyth which doesn't feel as safe as what it did ten years ago. Anti-social behaviour has become a big concern within communities in Ceredigion, particularly drug misuse in Aberystwyth. However, many people have felt safer in Ceredigion during the pandemic rather than in other areas.

### **Key points raised at the Town and Community Council events**

Housing affordability for younger people and local people

Protecting the Welsh language for future generations

High number of second homes

Improvement of waste disposal and collection services More affordable prices for cultural activities

### HAVE YOUR SAY CEREDIGION

Our Have your Say Ceredigion site offered participants the option to write and comments on 'ideas' for Ceredigion.

By far the thing that was mentioned the most here was the **loss of green spaces** in Ceredigion and how this could affect many different things. Some of the things that concerned people around the loss of green spaces were the loss of biodiversity, wildlife, flowers. Additionally, green spaces can provide an area for someone to walk, exercise and improve their mental health.

Another 'idea' mentioned was that **empty properties** could either be used to help businesses start up or could be used instead of building new housing developments and therefore loosing green spaces.

Key suggestions put forward to secure the well-being of carers and cared for person in the future



Use of Empty Properties

### PROTECTED CHARACTERISTICS

#### Young People (17-24 year olds)

Young people aged between 17 and 24 years old made up 7% of all responses to our Well-being Survey, there were 28 responses from this age cohort in total.

In order to help make things fairer for all, young people would be most likely to talk to someone from a different background, belief and/or who is a disabled person (75%), compared to 56% of all respondents. Additionally, younger people would be more likely to report a hate crime (71%) compared to 63% of total respondents. Many of the other responses from younger people corresponded to what the top responses were throughout the survey. This said, younger people were more likely to consider recycling more (79%) compared to 74% of total respondents, in order to improve their local environment. Younger people were less likely to consider reducing waste (64%) compared to 73% of all other respondents.

#### Welsh Language (those who can understand spoken Welsh)

Over half (54%) of respondents to our Well-being Survey noted that they could understand spoken Welsh, 215 respondents. 147 respondents said that they could **not** speak, read, write or understand Welsh (37%). There were differences between these two groups in some answers, especially those around the Welsh language. Over 53% of the respondents who could understand spoken Welsh said that they would consider participating in schemes to support young people to live and work locally in order to achieve a vibrant culture and thriving Welsh language, this is compared to 30% of those who could not speak, read, write or understand Welsh. 19% of respondents who could understands spoken Welsh believed that a lack of Welsh education school/colleges was something that concerned them the most about the county's vibrant culture and thriving Welsh language, in future. This is compared to 3% of those who could not speak, read, write or understand Welsh.

#### **Ethnic Groups**

11 respondents (3%) said that their ethnic group was 'Other white, including Gypsy or Irish Traveller', 4 (1%) respondents were mixed/multiple ethnic groups, 3 identified as being another ethnic group (Northern Irish, Greek Jewish Welsh, White Canadian) and 1 respondents (0%) said their ethnic group was Black/African/Caribbean/Black British.

Similar trends are seen in the results from the ethnic minorities as is seen in the overall survey results. For example, the majority of respondents from ethnic minorities said that they would consider reducing waste (89%), recycling more (89%) and use locally produced food (89%) to improve their local environment.

72% of responses from ethnic minorities said that prejudice was something that concerned them the most about their community in future, compared to 42% of total respondents. 72% of responses from ethnic minorities also noted that they would like to learn or improve their Welsh language skills, compared to 46% or total respondents.

#### Respondents with a disability or health problem

Out of the 405 survey respondents, 82 (20%) had a health problem or disability which limits their day-to-day activities. Overall, the top three answers provided by respondents with a disability or health related problem were similar to the total responses, however, in some areas, such as the economic and health sections, the order of the most common responses varied.

Respondents with a disability or health problem placed a higher value on a good transport network (54%) compared to 45% total respondents. Public transport can be a lifeline to people with disabilities and health problems, as some may not own a car or won't be able to drive. We know that public transport in Ceredigion has experienced service cuts in recent years and some routes have been discontinued, which has disproportionately affected this group. This group were also more concerned about not being able to get support when unwell and unable to look after themselves (52%), compared to 33% total respondents. This is unsurprising, as people with disabilities or health problems may already have a greater awareness of their health implications, and how these may deteriorate as they get older.

#### **Pregnancy and Maternity**

1 respondent noted that they were expecting a baby, 2 respondents noted that they had a baby in the last six months and 1 respondents noted that they were currently on maternity leave.

Unsurprisingly, the majority of these respondents (3 out of 4 or 75%) noted that sufficient and affordable childcare was something that would need to be in place in order for them to improve their prosperity, compared to just 16% of total respondent's. Additionally, the majority of these respondents (75%) noted that schools preparing our children for a changing world and to be leaders of change was one of the top three things they valued the most about being globally responsible, compared to 24% of all respondent's.

#### Gender

Our well-being survey had significantly more female participants compared to males. Out of the 405 survey respondents, 280 (69%) were female, 112 (28%) were male, whilst 5 (1%) preferred another term. When considering a prosperous community, male participants placed a greater value on income security than females, with 48% selecting a stable income compared to 34% of females. In terms of healthcare, more males (54%) were concerned about not being able to access healthcare or other support, as close to home as possible or available through technology, than females (33%).

The majority (80%) of respondents who preferred another term for their gender were concerned about employer/education providers not being prepared to make reasonable adjustments for employees of different ages, sexes, gender, races, background, beliefs and/or who are disabled, in future. This is compared to 24% of females and 16% of males. 100% of the respondents that preferred another term for their gender, valued people in their local area treating each other with respect more than males (50%) and females (50%).

#### **Gender Reassignment**

32 respondents (8%) noted that their gender was not the same gender as was assigned at birth. Many of the responses from this group did reflect the overall results from the well-being survey. There were some anomalies in terms of being equal and in terms of community cohesion, as discussed below.

In terms of making things fairer for all, those who noted that their gender was not the same gender as was assigned at birth were more likely to report a hate crime (72%) compared to 58% of total respondents. Coinciding with this, this characteristic were more likely to raise a concern about unfair treatment (66%) compared to all respondent's (56%), in order to make things fairer for all.

In order to achieve good community cohesion, those who noted that their gender was not the same gender as was assigned at birth, thought that more information on well-being services was needed in Ceredigion (53%), compared to 39% of total respondents.

#### **Sexual Orientation**

A total of 41 respondents noted that they were not heterosexual/straight. There were 21 respondents (5%) who noted that they were bisexual, 7 respondents (2%) were gay women/lesbian, 8 respondents (2%) said other and 5 respondents (1%) said they were a gay man.

In order to achieve good community cohesion, those who noted that they were not heterosexual/straight were far more likely to challenge negative stereotyping (71%) compared to 43% of total respondents. Additionally, these respondents thought that we should appreciate and positively value the diversity of people's backgrounds and circumstances more (63%) compared to 42% of all responses.

63% of respondents who noted that they were not heterosexual/straight that they would need to feel confident that raising concerns of unfair treatment/reporting a hate crime would not have negative consequences for them or their family, in order to make things fairer for all, compared to 51% of all responses. Also in terms of striving to be equal to all, those who were not heterosexual/straight were more likely to want to talk to someone from a different background, belief and/or who is a disabled person (73%), compared to 52% of all respondents.

#### **Marriage and Civil Partnerships**

Half of respondent's to the survey, noted that they were married (50%), 24% noted that they were single, 10% were divorced/separated, 5% were in a Civil Partnership and 5% were widowed.

One area where there were some differences between these groups were regarding a healthier Ceredigion. Those who were widowed were most concerned about not having access to healthcare or other support, as close to home as possible or available through technology (61%), this is compared to 57% of those who were married or in a civil partnership, 56% of those who were divorced or separated and 40% of those who were single.

#### **Religion and Beliefs**

Most of our respondents noted that they either had no religion (50%) or that they were Christian (all denominations) (29%). 1 respondents said that they were Jewish (0%), 1 said that they were Muslim (0%), 4 respondents (1%) noted that they were Buddhist and 17 respondents said that they were part of another religion (4%).

The majority of respondents who noted that they were either Jewish, Muslim, Buddhist or other (74%) said that being accepted for who they are, was one of the things they valued most about living in an equal society, this was compared to 41% of those who noted that they were Christian or had no religion.

Additionally, in order to achieve good community cohesion, 42% of those who were Christian or had no religion would challenge negative stereotyping, compared to 65% of those who noted that they were either Jewish, Muslim, Buddhist or other.

## 12: Feedback from Project Group Workshops

During May and July 2021 a series of workshops were held with Ceredigion's PSB Project Groups as part of the preparations for the Assessment of Local Well-being. These sessions included interactive polls and discussion questions. The aim was to record initial feedback on well-being themes in the county, identify data sources and also seek views in preparing for the engagement and writing of the Assessment. These sessions were successful and a summary of the main findings are listed below.



### **ENTERPRISE & INNOVATION**

- Housing Affordability Rising house prices means it's difficult for local people to buy homes.
- **Economy** the economy will see challenges due to **demographic change** and in particular the ageing population and outward migration of young people.
- **Skills shortages** could hold businesses back and the construction sector, in particular, is predicted to see a skills shortage.
- **Better paid jobs** are needed in the economy to provide opportunities for young people to remain in the area.
- **Talent drain** concern that skilled people from local areas are moving elsewhere.
- Remote locations may struggle to access **high speed broadband** which could hold back businesses in these areas, specifically farmers and food producers.
- There is an over-reliance on the **public sector** in Ceredigion, and more **private sector** businesses need to be created, particularly medium and large sized businesses.
- **Tourism sector** has improved since the COVID-19 pandemic. Visitors are coming to Ceredigion more often for shorter breaks.
- Private sector essential for creating **job opportunities** for young people and keep them in the area.
- More businesses are trading online and customers more conscious about how they can support and buy locally.
- A potential 'benefit' of COVID-19 was identified as the heightened awareness of mental well-being in the work place and that businesses have been supporting their staff more.



### CLIMATE CHANGE & NATURAL RESOURCES

- Senior engagement in sustainability has improved.
- The declaration of the **Climate Emergency** has recognised importance of the situation.
- Decline in the sense of being part of the community mainly due to COVID-19 restrictions.
- There is increased **anxiousness** within communities due to COVID-19 and more concerns around **behaviour** and **health**.
- **Public transport is deteriorating** people who don't own a vehicle cannot rely on public transport.
- Species and **biodiversity loss** is a major problem.
- **Phosphate levels** in the Teifi is a concern but this has been recognised and means that action is being taken.

- The declaration of the **nature emergency** by the Senedd is positive.
- The increase in **extreme weather events** such as increase in temperatures will mean we need to think more about keeping houses cool in summer as well as insulating during the winter.
- **Population change** challenge to rebalance age distribution of population, i.e. retraining opportunities and skills to keep people in the county.
- Achieving Carbon Neutral by 2030 will involve huge financial costs.
- Rising sea levels could mean that some areas are under water in 40 years' time.



### CO-LOCATION AND INTEGRATION OF FRONTLINE SERVICES

- Early Yeas support and in particular midwifery is successful in Ceredigion.
- Accessible and affordable childcare has become increasingly important the COVID-19 pandemic, and the Childcare Hubs that were created for key workers' children highlighted this.
- Employers are more understanding of **childcare issues** following COVID-19 and employers are now more willing to be flexible with staff regarding around childcare needs.
- There are **less childcare opportunities** following COVID-19 4 after schools clubs have closed parents working from home need to be more flexible.
- **Recruitment problems** mean that there are less childcare workers and some parents/children are being turned away.
- The pandemic has also highlighted that **carers' level of pay** does not reflect their duties.
- There are **many skilled young people** in Ceredigion, but not able to get to jobs that they are qualified to do. For example, long waiting lists for driving tests means people do not have a license and which is essential in Ceredigion.




### RESILIENCE TRAINING

- There is a greater awareness of employee well-being following COVID-19.
- Access to rural services has improved during the COVID-19 pandemic as services are now being
  delivered online, which is a benefit particularly for particularly for younger people. For example, the
  delivery of online learning (e-sgol), increases accessibility for children wanting to join certain
  lessons and provides more flexibility of working.
- **Flexible working** has improved as people can now work at times which are more suited to their home-life, positively impacting on individual well-being. There is also a greater acceptance that flexible working can benefit an organisation and does not impact negatively on productivity.
- **Social media** is being used as a platform for people to use to gain better support in relation to well-being issues.
- Working remotely has made it more challenging to support people who are struggling with their mental health. It is more difficult for people to reach out for support and also for managers to notice any issues.
- **Social media** and digitization is both positive and negative. Children in particular are using mobile devices and social media more than they used to instead of going outside to play.



### UNDERSTANDING OUR COMMUNITIES

- The COVID-19 pandemic has been positive in **bringing people and communities together**.
- The increasing use of social media can be seen negatively or positively.
- Issue like COVID-19 and Brexit have had an impact on **community cohesion**, as people with strong opinions are voicing them and community tensions can rise as a result.
- Loss of jobs and lack of financial security as a result of COVID-19.
- Access to services COVID has highlighted the issue of rurality and those who are 'digitally excluded'.
- Mental Health is a concern as people are feeling more isolated and there is increased anxiety
  around things going back to normal after COVID-19. Concern also around delays in healthcare as a
  result of the pandemic.
- Good **community cohesion** requires spaces where people from different backgrounds can come together.
- Ceredigion has an **ageing population** and it is likely that **healthcare needs will increase**. This is combined with a decrease in the working age population. There are concerns around how the health sector will cope.
- Environmental concerns around climate change the need to protect the environment.
- **Housing affordability** The lack of housing in Ceredigion and particularly the lack of affordable houses for young people is causing young people to move out of the county. People buying second homes in more rural areas are causing community cohesion concerns.



Eitem Agenda 9

### **Cyngor Sir CEREDIGION County Council**

ADRODDIAD I'R: Pwyllgor Cydlynu Trosolwg a Chraffu

DYDDIAD: 1 Rhagfyr 2021

LLEOLIAD: ZOOM

TEITL: Blaenraglen Waith Ddrafft 2021/22

PWRPAS YR ADRODDIAD: Adolygu rhaglen waith bresennol y Pwyllgor

Y RHESWM PAM FOD

CRAFFU WEDI GOFYN AM Mae blaenraglen waith y Pwyllgor yn cael ei harolygu a'i

Y WYBODAETH HON: diweddaru ymhob cyfarfod

#### **CEFNDIR:**

Mae'r Pwyllgorau Trosolwg a Chraffu'n goruchwylio gwaith y Cyngor er mwyn sicrhau y darperir gwasanaethau yn y ffordd orau posib a hynny er budd y gymuned leol.

Swyddogaeth Trosolwg a Chraffu yw ystyried y gwasanaethau a'r materion sy'n effeithio ar bobl yng Ngheredigion. Mae'r broses yn rhoi cyfle i Gynghorwyr archwilio amryw swyddogaethau'r Cyngor, holi cwestiynau am sut y gwnaethpwyd penderfyniadau, ystyried os ellir gwneud gwelliannau i wasanaethau a gwneud argymhellion yn unol â hynny.

Mae craffu'n hanfodol wrth hyrwyddo atebolrwydd, effeithlonrwydd ac effeithiolrwydd wrth i'r Cyngor fynd ati i wneud penderfyniadau a'r ffordd mae'n darparu gwasanaethau.

Prif swyddogaethau'r Pwyllgorau Trosolwg a Chraffu yw'r canlynol:

- Galw'r Cabinet a'r Swyddogion i gyfrif ynghylch eu penderfyniadau
- Bod yn 'gyfaill beirniadol', drwy holi cwestiynau am sut y gwnaethpwyd penderfyniadau, fel bod y bobl sy'n penderfynu'n destun 'rhwystrau a gwrthbwysau', gan wneud y drefn o benderfynu yn fwy dilys
- Cynnal adolygiadau o wasanaethau a pholisïau'r Cyngor
- Cynnal adolygiadau ar gyfer datblygu gwasanaethau a pholisïau'r Cyngor
- Ystyried unrhyw fater arall sy'n effeithio ar y sir
- Sicrhau bod Ceredigion yn perfformio hyd eithaf ei allu ac yn darparu gwasanaethau o'r radd flaenaf i'w ddinasyddion
- Asesu effaith polisïau'r Cyngor ar gymunedau lleol, ac argymell ffyrdd o wella
- Gweithio gyda'r cyhoedd i ddatblygu polisïau a gwasanaethau sy'n canolbwyntio ar y dinasyddion.

### Gall trefn effeithiol o Drosolwg a Chraffu arwain at y canlynol:

- Penderfyniadau gwell
- Gwelliant o ran Darparu Gwasanaethau a Pherfformiad
- Trefn gadarn ar gyfer Datblygu Polisïau, yn seiliedig ar ymgynghori â'r cyhoedd a chyfraniad arbenigwyr annibynnol
- Gwelliant o ran Democratiaeth, Cynhwysiant, Arweinyddiaeth Gymunedol ac Ymgysylltu
- Ychwanegu haen eglur o dryloywder ac atebolrwydd i brosesau gwleidyddol y Cyngor
- Rhoi cyfle i bob Aelod feithrin sgiliau a gwybodaeth arbenigol a allai fod o fudd yn y dyfodol wrth lunio polisïau a monitro perfformiad
- Creu diwylliant o hunan-herio ar sail tystiolaeth.

#### Y SEFYLLFA BRESENNOL:

#### Cwestiynau i'w hystyried wrth ddewis pynciau

- A oes amcan clir dros archwilio'r pwnc hwn?
- Ydych chi'n debygol o lwyddo i gael y canlyniad a ddymunir?
- Beth yw'r manteision tebygol i'r Cyngor a dinasyddion Ceredigion?
- Ydy'r mater yn un sylweddol?
- Oes yna gysylltiadau â'r Strategaeth Gorfforaethol?
- A yw'n fater allweddol i'r cyhoedd?
- Ydy'r materion wedi cael eu codi gan archwiliad allanol?
- A yw'n wasanaeth sy'n perfformio'n wael?

#### Dewis pynciau

Dylai Pwyllgorau Trosolwg a Chraffu ystyried gwybodaeth o'r Strategaeth Gorfforaethol, Cynllun Gwella, Cynllun Strategol, Cynlluniau Gwasanaeth, y Gofrestr Risg Gorfforaethol, arbedion yn y gyllideb – cynigion ac effaith, cyfarfodydd chwarterol y panel Rheoli Perfformiad Corfforaethol a mewnbwn adrannol wrth ddewis pynciau a chynllunio eu Blaenraglenni Gwaith, ynghyd ag unrhyw waith sy'n parhau.

#### **ARGYMHELLIAD (ARGYMHELLION):**

Adolygu a diweddaru'r Blaenraglen Waith bresennol.

Enw Cyswllt: Lisa Evans

**Dynodiad:** Swyddog Craffu a Safonau

Dyddiad yr Adroddiad: 24/11/2021

Acronymau: BW- Blaenraglen Waith

FWP- Forward Work Programme

### Blaenraglen Waith y Pwyllgorau Trosolwg a Chraffu 2021/22

Pwyllgor	Eitem (disgrifiad/teitl)	Siaradwyr Gwadd	Pwrpas e.e. monitro, polisi, argymhellion
Cydlynu			
16 Mehefin	Cofnodion y Bwrdd Gwasanaethau Cyhoeddus (gan gynnwys Cadeirydd y grŵp prosiect)  Adroddiadau Diogelu Cysur / CWMPAS  Cofnod o Gamau Gweithredu'r Grŵp Rheoli Aur yn wyneb COVID-19	Diana Davies Sian Howys Elin Prysor	Monitro  Monitro  Monitro
15 Medi	Diweddariad ar Brosiect Cylch Caron  Adroddiad Blynyddol Bwrdd Gwasanaethau Cyhoeddus  Cynllun Cydraddoldeb Strategol Cyngor Sir Ceredigion 2020-24  Adroddiad Blynyddol Amcanion Llesiant a Gwella 2020/21  Polisi RIPA a Polisi Cyfryngau Cymdeithasol RIPA  Adroddiadau Diogelu Cysur / CWMPAS	Donna Pritchard Diana Davies / Lynne Walters  Michael Smith  Robb Starr  Elin Prysor / Hannah Rees Sian Howys	Monitro  Monitro  Monitro  Monitro  Monitro  Monitro  Monitro

1 Rhagfyr	Diweddariad ar Dyletswydd Economaidd-gymdeithasol	Michael Smith
	Cofnod o Gamau Gweithredu'r Grŵp Rheoli Aur yn wyneb COVID-19	Hannah Rees/Elin Pryso
	Asesiad o Lesiant Lleol y Bwrdd Gwasanaethau Cyhoeddus	Diana Davies
	Adroddiad Blynyddol Craffu	Lisa Evans
	Hunanarfarnu Craffu 2020-21	Lisa Evans
2022 10 Chwefror Paratoi'r Gyllideb	Paratoi'r Gyllideb  Dyletswydd Diogelu	Diana Davies
	Trosedd ac Anrhefn	
Cyfarfodydd y gorffennol	Effaith Brexit ar economi gyffredinol Ceredigion  Diweddariad ar Cylch Caron (Mai 2022)	

Pwyllgor	Eitem (disgrifiad/teitl)	Siaradwyr Gwadd	Pwrpas e.e. monitro, polisi, argymhellion
Cymunedau sy'n Dysgu			
27 Mai	CYSGA	Silyn Roberts	
	Defnyddio darpariaeth rithiol i'r dyfodol	Meinir Ebbsworth/Non Davies	
	Cytundeb Partneriaeth rhwng yr ALI a'r Ysgolion 2021- 24		
20 Medi	Cwricwlwm i Gymru	Gillian Evans	
	Strategaeth Anghenion Dysgu Ychwanegol  Diweddariad ar y Gwasanaeth Dysgu Gydol Oed a	Elen James	
	Sgiliau a'r Gwasanaeth Cymorth ag Atal. Llythyr Estyn, tymor yr Haf 2021	Meinir Ebbsworth	
	Proses dyfarnu canlyniadau TGAU a Lefel A 2021	Meinir Ebbsworth	
15 Rhagfyr	Adborth o ymgynghoriad Cynllun Strategol y Gymraeg mewn Addysg 2022-32	Meinir Ebbsworth	

Diweddariad ar e-sgol	Meinir Ebbsworth
Cofnodion Cyngor Ieuenctid	Lowri Evans
Cyllideb	
Asesiad Digonolrwydd Gofal Plant	Carys Davies
Asesiad Digonolrwydd Chwarae	Cathryn Morgan
Safonau ac Ysgolion ADY, Cynhwysiant a Lles Porth Cymorth Cynnar	Meinir Ebbsworth Gillian Evans Elen James
	Cofnodion Cyngor leuenctid  Cyllideb  Asesiad Digonolrwydd Gofal Plant  Asesiad Digonolrwydd Chwarae  Safonau ac Ysgolion  ADY, Cynhwysiant a Lles

Pwyllgor	Eitem (disgrifiad/teitl)	Siaradwyr Gwadd	Pwrpas e.e. monitro, polisi, argymhellion
Cymunedau Ffyniannus			
26 Mai	Adroddiad Blynyddol ar Reoli Carbon	Lyndon Griffiths	
15 Gorffennaf	Cod Ymarfer ar gyfer Arolygu Priffyrdd	Rhodri Llwyd	
1 Hydref	Parthau Diogel	Rhodri Llwyd / Russell Hughes Pickering	
1 Tachwedd	Cyflawni Sero-Net erbyn 2030 - bob chwe mis	Lyndon Griffiths	
	Teithio Llesol	Rhodri Llwyd	
	Adroddiad ar sefyllfa bresennol y rhaglen Gwaith Trin Carthffosiaeth	Lyndon Griffiths	
8 Tachwedd	Parthau Diogel	Rhodri Llwyd / Russell Hughes Pickering	
2022 20 Ionawr	Parcio ceir yn y trefi – edrych ar y sefyllfa yn ariannol, yn flynyddol, yn dymhorol, ac yn ôl lleoliad.		
	Diweddariad ar Clefyd coed ynn		

	Casglu sbwriel Gwahoddiad i Dwr Cymru (materion cynllunio) Tyfu Canolbarth Cymru (?)	
25 Ionawr Paratoi'r Gyllideb 9:30am	Paratoi'r Gyllideb	
Cyfarfodydd y dyfodol	Afonydd a llifogydd  Defnyddio Mannau Agored	

Pwyllgor	Eitem (disgrifiad/teitl)	Siaradwyr Gwadd	Pwrpas e.e. monitro, polisi, argymhellion
Adnoddau Corfforaethol			
13 Mai Cyfarfod Arbennig			
	Polisi Gofalwyr	Geraint Edwards	Cyn-Cabinet
	Rheoli slyri Ffermydd y Sir	Russell Hughes- Pickering	Cais gan y Pwyllgor a chan Aelodau'r Pwyllgor Cymunedau Ffynniannus yn ystod cyfarfod y Gyllideb
7 Gorffennaf 2021	Polisi Pryderon a Chwynion Corfforaethol Strategaeth Iechyd a Lles	Marie-Neige Hadfield Geraint Edwards	Cyn-Cabinet Cyn-Cabinet
14 Hydref 2021	Adroddiad ar Dlodi yn ystod y Pandemig, gan gynnwys y Strategaeth i Fynd i'r Afael â Chaledi	Sian Howys Diana Davies Cathryn Morgan	Cais gan Aelodau

	Siarad, Gwrando a Gweithio Gyda'n Gilydd, Polisi Ymgysylltu Drafft Cyngor Sir Ceredigion	Michael Smith	Cyn Cyngor
	Diweddariad ar Clic Llyfrgelloedd	Joy Lake/Anna Gawthorpe/Gareth Griffiths	Cais
	Adroddiad ar Ystadegau 2020 Uwch Grwner Ceredigion	Hannah Rees	
	Polisiau fan Pobl a Pherfformiad	Geraint Edwards	Cyn Cabinet
Cyfarfod arbennig 27 Hydref	Adroddiad Blynyddol Cwynion, Canmoliaeth a Rhyddid Gwybodaeth 2020/21	Marie Neige-Hadfield	
Cyfarfod arbennig 29 Tachwedd, 2pm	Gweledigaeth ynghylch creu llwybr i Genhedlaeth Ifanc Ceredigion berchen ar eu tŷ eu hunain, gan y Grŵp Annibynnol	Eifion Evans	
2022 13 Ionawr	Adroddiad Absenoldeb oherwydd salwch Cysylltedd Digidol	Geraint Edwards  David Owen	Cais
25 Chwefror			

Paratoi'r Gyllideb 1:30pm		
17 Mawrth		
Grŵp Gorchwyl a Gorffen	Ystadau – Ffermydd y Sir – cyfarfod anffurfiol efo Tenantiaid Ffermydd y Sir (gohiriwyd cyfarfod Ebrill oherwydd y pandemig)	
Cyfarfodydd y dyfodol	Cyfarfod o'r grwp Gorffen a Gorchwyl Ffermydd y Sir ar 13.7.2021, am 3 o'r gloch. (nid yw'r cyfarfod yma yn agored i'r cyhoedd).	
	Diweddariad ar Clic Mehefin 2022	
	Adroddiad y Crwner October 2022	

Pwyllgor	Eitem(disgrifiad/teitl)	Siaradwyr Gwadd	Pwrpas e.e. monitro, polisi, argymhellion
Cymunedau Iachach			
24 Mehefin	Y Swyddog Adolygu Annibynnol (IRO)  Diweddariad oddiwrth Cadeirydd y Pwyllgor yn dilyn cyfarfod Mai 2021 Cyd-bwyllgor Iechyd a Gofal y Canolbarth	Sian Howys	Monitro
17 Medi Arbennig Gwahoddiad I Aelodau Cymunedau sy'n Dysgu 2pm	Y Strategaeth Gydol Oes a Lles  Archwiliad Sicrwydd Arolygiaeth Gofal Cymru (AGC) 2021: Cyngor Sir Ceredigion	Caroline Lewis Sian Howys	
22 Medi arbennig	Tipio Anghyfreithlon – esbonio'r weithdrefn Rheoli Plâu	Heddwyn Evans Anne Louise	Ar gais Ar gais

	Gwasanaethau Canolfannau Lles a'r datblygiadau yng Nghanolfan Lles Llambed	Elen James a Carwyn Young	Cais gan y swyddog
	Rheoliadau Lles Anifeiliaid (Trwyddedu Gweithgareddau sy'n Ymwneud ag Anifeiliaid) (Cymru) 2021	Heddwyn Evans	Cyn-Cabinet
6 Hydref	Pryder – rhaid dod o hyd i fwy o ofalwyr maeth sy'n siarad Cymraeg fod yn flaenoriaeth i blant sy'n derbyn gofal yng Ngheredigion. Tynnodd aelodau o'r cymunedau iachach sylw at y ffaith bod plant Cymraeg eu hiaith yn cael eu rhoi gyda theuluoedd Saesneg eu hiaith. Dywedodd Aelod ei fod yn broblem hirsefydlog a bod y plant hyn mewn amgylchiadau rhyfedd iawn yn gorfod newid iaith.	Donna Pritchard Nerys Lewis	Cais mewn cyfarfod pan yn trafod adroddiad yr IRO
	Pecynnau Gofal gan gynnwys Dementia	Donna Pritchard a Heather West	Ar gais
	Effaith defnydd cyffuriau yn y Sir	John Callow	Ar gais
	Adroddiad Swyddog Adolygu Annibynnol cwarter 4 2021	Sian Howys	Monitro
20 Hydref arbennig	Safonau Masnach (scamiau)	Anne Louise	Ar gais
arborning	Adroddiad Blynyddol Gofalwyr Adroddiad Blynyddol Rhanbarthol Gofalwyr	Lowri Evans	Cyn-Cabinet

16 Rhagfyr	Polisi Grantiau a Benthyciadau	Llyr Hughes	Cyn-Cabinet
	Lles Anifeiliad	Heddwyn Jones	Ar gais
	Polisi Tynnu Ceffyl a Chart	Anne-Louise Davies	Cyn-Cabinet
	IRO quarter 1	Sian Howys	
	Adroddiad Blynyddol Cyfarwyddwr Statudol y Gwasanaethau Cymdeithasol	Donna Pritchard	Monitro
	CYD-BWYLLGOR CANOLBARTH CYMRU AR GYFER IECHYD A GOFAL ADRODDIAD DIWEDDARU – HYDREF 2021		
2022 24 Chwefror Paratoi'r Gyllideb 9:30am			
16 Mawrth	Diweddariad ar Rheoli Plau	Anne-Louise Davies	
	Lles Anifeiliaid	Heddwyn Evans	
Eitemau i'r dyfodol	Diweddariad ar Gwasanaethau lechyd Meddwl		
2,.333.	Diweddariad ar Faethu – yn dilyn adroddiad 6.10.21	Nerys Lewis Donna Pritchard	Monitro
	Diweddariad ar Gofal Cartref – yn dilyn adroddiad 6.10.21	Heather West Donna Prtichard	Monitro

Mae'r dudalen yn wag yn fwriadol

Cofnodion Cyfarfod o PWYLLGOR CYDLYNU TROSOLWG A CHRAFFU a gynhaliwyd yn rhithiol drwy Zoom ar ddydd Dydd Mercher, 15 Medi 2021

**PRESENNOL:** Y Cynghorydd Rowland Rees-Evans (Cadeirydd), y Cynghorwyr Elaine Evans, Bryan Davies, Lyndon Lloyd MBE, Wyn Thomas, Ivor Williams, Dan Potter, Marc Davies, Elizabeth Evans (Sylwedydd).

**HEFYD YN BRESENNOL:** Y Cynghorwyr Ray Quant MBE, (Dirprwy Arweinydd y Cyngor), Rhodri Evans, Gareth Lloyd, Catherine Hughes, Alun Williams.

SWYDDOGION YN BRESENNOL: Donna Pritchard, Swyddog Arweiniol Corfforaethol, Nerys Lewis, Rheolwr Corfforaethol, Diana Davies, Rheolwr Corfforaethol, Partneriaethau a Pherfformiad, Lynne Walters, Swyddog Partneriaethau, Geraint Edwards, Swyddog Arweiniol Corfforaethol, Michael Smith, Swyddog Ymgysylltu a Chydraddoldeb, Rob Starr, Rheolwr Perfformiad ac Ymchwil. Alison Hodgson, Swyddog Perfformiad a Gwella Corfforaethol, Sian Howys, Swyddog Arweiniol Corfforaethol a Chyfarwyddwr Statudol y Gwasanaethau Cymdeithasol, Ein Prysor, Swyddog Arweiniol Corfforaethol, Hannah Rees, Swyddog Llywodraethu, Lisa Evans, Swyddog Craffu a Safonau, Dwynwen Jones, Swyddog Trosolwg a Chraffu, Iona Davies a Dafydd Williams, Cyfieithwyr.

**HEFYD YN BRESENNOL:** Peter Skitt, Cyfarwyddwr Sir, Ceredigion, Bwrdd Iechyd Prifysgol Hywel Dda/ Cyfarwyddwr Rhaglen Cydbwyllgor Canolbarth Cymru.

(10.00 am - 12.03 pm)

#### 26 Ymddiheuriadau

Derbyniwyd ymddiheuriadau gan y Cynghorydd Mark Strong am na allai fod yn bresennol yn y cyfarfod.

Datgelu buddiant personol (gan gynnwys datganiadau chwipio) Atgoffir aelodau am eu cyfrifoldeb personol yn datgan unrhyw fudd personol a budd sydd yn rhagfarnu yn gysylltiedig â materion a gynhwysir yn yr agenda hwn yn unol â darpariaethau Deddf Llywodraeth Leol 2000, Cyfansoddiad y Cyngor a Chod Ymddygiad Aelodau. Yn ogystal, mae'n rhaid i Aelodau ddatgan unrhyw chwip plaid gwaharddedig a roddwyd ar Aelod yng nghyswllt y cyfarfod yn ôl Mesur Llywodraeth Leol (Cymru) 2011.

Ni ddatganwyd unrhyw fuddiant personol/buddiant sy'n rhagfarnu.

#### 28 Diweddariad ynghylch Cylch Caron

Croesawodd y Cadeirydd Nerys Lewis a Peter Skitt i'r cyfarfod. Esboniodd Nerys y sefyllfa fel a ganlyn. Wedi i Gymdeithas Dai Canolbarth Cymru (Barcud wedi hynny) roi'r gorau i fod yn bartner datblygu, drwy gydsyniad, nodwyd bod yr holl bartneriaid eraill yn parhau yn gwbl ymrwymedig i

ddarparu Canolfan Adnoddau Integredig yn Nhregaron, sef Cylch Caron. Esboniodd Nerys hefyd i Peter Skitt arwain y prosiect ers i Sue Darnbrook, Cyfarwyddwr Statudol y Gwasanaethau Cymdeithasol ymddeol fel yr Uwch Swyddog Cyfrifol. Hysbysodd Peter Aelodau'r Pwyllgor fod gweithgor o swyddogion y Bwrdd Iechyd a Swyddogion y Cyngor yn adolygu ac yn diweddaru'r achos busnes ar hyn o bryd, yn barod ar gyfer bwrw ymlaen â'r cynllun. Y bwriad yw cychwyn aildendro am bartner datblygu yn ystod tymor yr hydref 2021. Cam nesaf y prosiect partneriaeth fydd trefnu digwyddiad 'Cwrdd â'r Prynwr' er mwyn ailsefydlu'r broses o ddenu partner datblygu newydd. Bydd proses dendro ffurfiol ar waith wedi hynny.

Yna, rhoddwyd cyfle i aelodau ofyn cwestiynau ac atebwyd y cwestiynau hynny gan y Swyddogion a oedd yn bresennol.

Yn dilyn trafodaeth, gofynnwyd i Aelodau'r Pwyllgor nodi'r wybodaeth yn yr adroddiad. Diolchodd y Cadeirydd i Peter Skitt a Nerys Lewis am fynychu'r cyfarfod ac am ddarparu'r wybodaeth ddiweddaraf am Gylch Caron. Cynigiodd y Cadeirydd fod y Pwyllgor yn derbyn diweddariad arall ymhen 6/8 mis, yn dilyn y digwyddiad 'Cwrdd â'r Prynwr' a'r broses dendro ffurfiol. Cytunwyd i hyn

# 29 Cofnodion cyfarfod Bwrdd Gwasanaethau Cyhoeddus (PSB) Ceredigion a gynhaliwyd ar 12 Gorffennaf 2021 ac Adroddiad Blynyddol Cynllun Llesiant Lleol Ceredigion 2020-21

Croesawodd y Cadeirydd Diana Davies a Lynne Walters i'r cyfarfod i gyflwyno'r adroddiad.

Cyfeiriodd y Cynghorydd Bryan Davies at bryder y dylid ystyried ei godi mewn cyfarfod o'r Bwrdd Gwasanaethau Cyhoeddus yn y dyfodol, sef pryder sy'n ymwneud â Chyfoeth Naturiol Cymru. Gwnaeth y Cynghorydd Davies gais i'r pryder hwn gael ei drafod mewn Pwyllgor Craffu. Mae Cyfoeth Naturiol Cymru yn rhoi caniatâd i Ddŵr Cymru ollwng carthion heb eu trin i afonydd. Cyfeiriodd y Cynghorydd Davies at enghraifft yn ei ward, sef yr Afon Llethi, Llanarth ac enghraifft arall yng Ngilfachreda. Mae'r afon hon yn llifo i'r môr rhwng Traeth Gwyn a Chei Bach. Cafwyd rhybudd ar y cyfryngau cymdeithasol yr wythnos hon i'r cyhoedd beidio ag ymdrochi yn y môr oherwydd llygredd!

Cododd y Cynghorydd Davies bryder arall a oedd yn gysylltiedig â'r pryder uchod, sef lefelau uchel o ffosffadau yn afon Teifi a'r afonydd / nentydd sy'n llifo iddi. Mae ceisiadau cynllunio sydd yn y llefydd hyn yn wynebu proses hir oherwydd rheolau Cyfoeth Naturiol Cymru. Mae'n effeithio ar ddwy ran o dair o Geredigion. Oni ddylai Dŵr Cymru a Chyfoeth Naturiol Cymru fod yn unioni'r sefyllfa yn hytrach na beio'r ffermwyr neu'r datblygwyr?

Cytunwyd y byddai Diana Davies yn archwilio cysylltiadau gyda Chyfoeth Naturiol Cymru ac yn nodi'r pryder hwn mewn cyfarfod o'r Bwrdd Gwasanaethau Cyhoeddus yn y dyfodol.

Cyflwynodd Lynne Walters gofnodion drafft cyfarfod y Bwrdd Gwasanaethau Cyhoeddus a gynhaliwyd ar 12 Gorffennaf 2021, adroddiad pob un o

Grwpiau Prosiect y Bwrdd Gwasanaethau Cyhoeddus ac Adroddiad Blynyddol Cynllun Llesiant Lleol Ceredigion ar gyfer 2020-2021.

Roedd llawer o gwestiynau ac fe'u hatebwyd yn eu tro gan y Swyddogion. Tynnwyd sylw at y ffaith hefyd bod Bwrdd Gwasanaethau Cyhoeddus Ceredigion ar hyn o bryd yn cynnal ymarfer ymgysylltu er mwyn i'r wybodaeth honno fod yn sail i'r Asesiad Llesiant Lleol nesaf. Maent am gasglu gwybodaeth am lesiant pobl a chymunedau lleol, yn awr ac i'r dyfodol. Gall llawer o bethau ddylanwadu ar lesiant unigolion a chymunedau, megis ffactorau economaidd, cymdeithasol, amgylcheddol a diwylliannol. Mae gwybodaeth am yr ymgysylltiad wedi ei hanfon at bob Cynghorydd, Cyngor Cymuned a Chyngor Tref a rhanddeiliaid eraill er mwyn iddynt gyfrannu. Y dyddiad cau ar gyfer ymateb i'r Holiadur Llesiant Rhanbarthol yw 8 Hydref 2021.

Yn dilyn trafodaeth, gofynnwyd i Aelodau'r Pwyllgor ystyried yr argymhellion canlynol:

#### **ARGYMHELLIAD/ARGYMHELLION:**

- 1. Derbyn cofnodion drafft cyfarfod Bwrdd Gwasanaethau Cyhoeddus Ceredigion a gynhaliwyd ar 12 Gorffennaf 2021;
- 2. Derbyn yr adroddiad diweddaraf ar gyfer pob un o Grwpiau Prosiect y Bwrdd Gwasanaethau Cyhoeddus fel y'i cyflwynwyd i'r BGC;
- 3. Derbyn Adroddiad Blynyddol Cynllun Llesiant Lleol Ceredigion am y flwyddyn 2020-21.

Cytunodd Aelodau'r Pwyllgor â phwyntiau 1-3 uchod.

Diolchodd y Cadeirydd i Diana Davies a Lynne Walters am fynychu'r cyfarfod ac am eu cyflwyniad.

# 30 'Ceredigion Teg a Chyfartal' - Adroddiad Monitro'r Cynllun Cydraddoldeb Strategol 2020-21

Croesawyd Michael Smith i gyflwyno'r adroddiad.

Yn dilyn trafodaeth, gofynnwyd i Aelodau'r Pwyllgor dderbyn a chefnogi Adroddiad Monitro'r Cynllun Cydraddoldeb Strategol rhwng mis Ebrill 2020 a mis Mawrth 2021 a gwneud argymhellion fel y bo'n briodol pan gyflwynir yr adroddiad i'r Cabinet ar 5 Hydref 2021.

Cytunodd yr aelodau i dderbyn Adroddiad Monitro'r Cynllun Cydraddoldeb Strategol rhwng mis Ebrill 2020 a mis Mawrth 2021 ac awgrymwyd y dylai'r Cabinet ei gefnogi fel y'i cyflwynwyd.

Diolchodd y Cadeirydd i Michael Smith am fynychu'r cyfarfod ac am ei gyflwyniad.

31 Drafft ar yr Adroddiad Blynyddol 2020/21 yr Amcanion Llesiant a Gwella Croesawyd Rob Starr ac Alison Hodgson i'r cyfarfod. Cyflwynodd Rob Starr Adroddiad Blynyddol Amcanion Llesiant a Gwella 2020/2021.

Yn dilyn trafodaeth, cytunodd yr Aelodau ar Fersiwn Ddrafft Adroddiad Blynyddol yr Amcanion Llesiant a Gwella am y flwyddyn 2020-2021 cyn iddo gael ei ystyried gan y Cabinet a'r Cyngor.

Diolchodd y Cadeirydd i Rob Starr ac Alison Hodgson am fynychu'r cyfarfod ac am eu cyflwyniad.

# Adroddiad ar ddefnydd y Cyngor o Ddeddf Rheoleiddio Pwerau Ymchwilio 2000 ('RIPA')

Croesawodd y Cadeirydd Elin Prysor a Hannah Rees i'r cyfarfod Cyflwynodd Hannah yr adroddiad gan hysbysu aelodau'r pwyllgor na fu unrhyw weithgarwch RIPA gan unrhyw un o wasanaethau'r Cyngor yn ystod y cyfnod rhwng 1 Rhagfyr 2020 a 12 Awst 2021. Mae Swyddogion Awdurdodi wedi cadarnhau nad ydynt wedi ystyried unrhyw geisiadau RIPA yn ystod y cyfnod hwn. Cyfeiriodd Hannah at Bolisi Corfforaethol a Dogfen Weithdrefnu RIPA (dogfen ddrafft – atodiad 1 papurau'r agenda) sy'n cynnig crynodeb o'r newidiadau arfaethedig. Yna, cyfeiriodd yr Aelodau at Bolisi Cyfryngau Cymdeithasol RIPA (atodiad 2 papurau'r agenda) a defnyddio'r rhyngrwyd/y cyfryngau cymdeithasol.

Yn dilyn trafodaeth, gofynnwyd i Aelodau'r Pwyllgor ystyried yr argymhellion canlynol:

- 1. Nodi cynnwys yr Adroddiad;
- 2. Nodi na fu unrhyw weithgarwch RIPA gan unrhyw un o wasanaethau'r Cyngor yn ystod y cyfnod rhwng 1 Rhagfyr 2020 a 12 Awst 2021; a
- 3. Nodi cynnwys fersiwn ddiwygiedig ddrafft y Polisi Corfforaethol a Dogfen Weithdrefnau RIPA (Atodiad 1) a'r Polisi Cyfryngau Cymdeithasol RIPA drafft (Atodiad 2), ac yn argymell bod y Cyngor yn cymeradwyo'r dogfennau hyn.

Cytunodd Aelodau'r Pwyllgor i (1) nodi cynnwys yr adroddiad (2) nodi na fu unrhyw weithgarwch RIPA gan unrhyw un o wasanaethau'r Cyngor yn ystod y cyfnod rhwng 1 Rhagfyr 2020 a 12 Awst 2021; a; (3) nodi cynnwys fersiwn ddiwygiedig ddrafft y Polisi Corfforaethol a Dogfen Weithdrefnau RIPA Corfforaethol a'r Polisi Cyfryngau Cymdeithasol RIPA drafft ac yn argymell bod y Cyngor yn cymeradwyo'r dogfennau fel y'u cyflwynwyd.

Diolchodd Elin Prysor i Hannah am y gwaith yr oedd hi wedi ei wneud ers iddi ddechrau yn ei swydd 12 mis yn ôl. Diolchodd Hannah i Elin am ei geiriau caredig a diolchodd hefyd i Alun Williams, Swyddog Arweiniol Corfforaethol ac Anne-Louise Davies, Swyddog Safonau Masnach am eu cyfraniad a'u cymorth..

Diolchodd y Cadeirydd i Elin Prysor a Hannah Rees am fynychu'r cyfarfod ac am gyflwyno'r adroddiad.

# 33 Adroddiad Diogelu Grŵp Gweithredol Lleol ar y Cyd CYSUR/CWMPAS Chwarter 4 2020/21

Croesawyd Cyfarwyddwr Statudol y Gwasanaethau Cymdeithasol, Sian Howys, i gyflwyno'r Adroddiad Diogelu am chwarter 4, 2020/2021.

Yn dilyn trafodaeth, cytunodd Aelodau'r Pwyllgor i nodi cynnwys yr adroddiad a lefel y gweithgarwch yn yr Awdurdod Lleol, fel bod y modd y trefnir ac y rheolir gweithgarwch yr Awdurdod Lleol a'r asiantaethau partner yn cael ei fonitro.

Manteisiodd y Cadeirydd ar y cyfle i ddiolch i'r tîm am eu gwaith gwerthfawr a pharhaus yn ystod y pandemig. Ategwyd hyn gan Aelodau'r Pwyllgor. Diolchodd y Cadeirydd hefyd i Sian Howys am fynychu'r cyfarfod ac am ei chyflwyniad.

### 34 Rhaglen Flaen Ddrafft

Darparodd Cadeiryddion pob Pwyllgor wybodaeth yn eu tro am y Pwyllgor Trosolwg a Chraffu y maen nhw'n eu cadeirio.

Yn dilyn trafodaeth, cytunwyd i roi ystyriaeth i Gasglu Gwastraff yng nghyfarfod y Pwyllgor Cymunedau Ffyniannus ym mis Ionawr 2022.

# Cadarnhau Cofnodion Cyfarfod Pwyllgor Trosolwg a Chraffu Cyd-lynu a gynhaliwyd ar 16 Mehefin 2021 ac ystyried unrhyw faterion yn codi o'r Cofnodion hynny

Cynigiodd y Cynghorydd Bryan Davies fod cofnodion cyfarfod y Pwyllgor Cydlynu a gynhaliwyd ar 16 Mehefin 2021 yn gofnod cywir o'r cyfarfod ac eiliodd y Cynghorydd Dan Potter ei gynnig. Nid oedd unrhyw faterion yn codi o'r cofnodion hynny.

## Unrhyw fater arall y penderfyna'r Cadeirydd ei fod er sylw brys y Pwyllgor

Ni chodwyd unrhyw faterion eraill.

Diolchodd y Cynghorydd Rowland Rees-Evans, Cadeirydd, i Aelodau'r Pwyllgor am fynychu'r cyfarfod a diolchodd hefyd i'r Swyddogion am gyflwyno'r wybodaeth yn glir ac yn gryno. Diolchodd i bob swyddog am sicrhau bod y cyfarfod wedi mynd yn llyfn.

Cadarnhawyd yng Nghyfa	rfod y Pwyllgor	Cydlynu '	Trosolwg a	Chraffu a
	gynhaliwyd ar	<b>Dydd Mer</b>	cher, 1 Rha	igfyr 2021

Cadeirydd <u>:</u>	
Dyddiad <u>:</u>	

